Mirabella Community Development District

February 1, 2024

AGENDA PACKAGE

Teams Meeting InformationMeeting ID: 249 106 827 898Passcode: PmM5J8Click here to join the meeting

Mirabella Community Development District Board of Supervisors

- □ Trivia M. Kimbrough, Chairperson
- □ Mindy Jacobson, Vice Chairperson
- □ Gail Reese, Assistant Secretary
- □ Michael Pannullo, Assistant Secretary
- Kathryn Hopkinson, District Counsel
 Tonio Staugert, District Engineer
- □ Tonja Stewart, District Engineer

□ Lisa Castoria, District Manager

Michael Pannullo, Assistant Secretary
 Mercedes Harrison, Assistant Secretary

Agenda for Regular Meeting

Thursday, February 1, 2024 – 6:00 p.m.

Teams Meeting InformationMeeting ID: 249 106 827 898Passcode: PmM5J8Click here to join the meeting

All cellular phones and pagers must be turned off during the meeting.

1. Call to Order/Roll Call

2. Public Comment on Agenda Items

3. Business Items

- A. Discussion with Southshore Landscaping
- B. Discussion of Monument Repairs
- C. Consideration of Security Camera Proposal
- D. Discussion on Installation of Pool Heaters
- E. General Matters of the District

4. Consent Agenda

- A. Consideration of Board of Supervisors' Minutes of the December 7, 2023 Regular Meeting
- B. Consideration of Operation and Maintenance Expenditures for November-December 2023
- C. Review of Financial Statements as of November 30, 2023 & December 31, 2023

5. Staff Reports

- A. District Counsel
- B. District Engineer
- C. District Manager

6. Board of Supervisors' Requests and Comments

7. Adjournment

The next CDD Meeting is scheduled to be held on Thursday, April 4, 2024 at 6:00 p.m.

District Office:

Inframark, Community Management Services 210 North University Drive, Suite 702 Coral Springs, Florida 33071 (954) 603-0033 <u>Meeting Location</u>: Mirabella Clubhouse 14306 Romeo Blvd. Wimauma, Florida 33598

www.mirabellacdd.com

Third Order of Business

3C



ESTIMATE MIRABELLA CCTV SECURITY SYSTEM

ROBBY UPTON 8133166187 ROBBYUPTONAV@GMAIL.COM RUAV.IO RU-AV.COM

COR-IP8FISH 8MP PANORAMIC FISH EYE NETWORK CAMERA with INFARED



SPECIFICATIONS				
Resolution	8MP 3840(H)×2160(V)			
Image Sensor	1/2.5" Progressive CMOS (8.51M pixels)			
Min.Illumination	Color 0.01lux @ F1.2(AGC ON) ; B/W 0 lux @ IR ON			
Shutter Time	Auto/Manual 1/5 ~ 1/20000s			
Lens	1.1mm , Angle of view: 360°			
F No.	F 2.0 ±5%			
Day & Night	Auto switching infrared-cut filter (OSD on/off)			
WDR	Digital			
Video compression	H.265 / H.264			
Video Bit Rate	8Kbps ~ 8Mbps			
Video Streaming	3 individually adjustable streams			
Frame Rate	Mainstream 8MP (3840x2160),4MP(2592x1520) 3MP(2304x1296),1080P(1920x1080), 720P(1280x720), Substeam 1080P(1920x1080),720P(1280x720), VGA(640x480),QVGA(320x240) Mobilestream VGA(640x480), QVGA(320x240)			
Image Settings	Image rotate, Saturation, Contrast, Hue, Brightness, Sharpness			
BLC	Supported			
ROI	Supported			
Privacy Mask	Supported			

KEY FEATURES

- 1/2.5" Progressive CMOS
- 1.1mm IR Lens, 360° Angle of View
- Premium Components
- Dwarping Technology
- Up to 15 Feet radius 30 feet dia.
- IP64 Dust and splash proof protection
- 3840 (H) × 2160 (V) Resolution



Protocols	TCP/IP,IPv4v6,HTTP,DHCP,DNS, DDNS,RTP/RTSP,PPPoE, SMTP,NTP,UPnP,SNMP,HTTPS,FTP
Compatibility	Open Compatibility, API, CortexPlug&Play
Network Interface	RJ45 10M / 100M Ethernet interface
Illumination	3pcs (SMD)
IR range	15 feet (5m) 30 feet dia.
SD Card	Internal
Alarm Trigger	Yes, Screw Terminal
Audio	Yes
Video Output	Yes
Reset System	Hardware reset button and software
PoE	Yes
Casing	IP64 Dust and splash proof casing
Power Supply	DC 12V / POE
Consumption	≤ 5W
Storage Temperature	-30~+60°C (-22~+140°F)
Operating Temperature	-30~+55°C (-22~+131°F)
Dimensions	120 X 55mm (4.72 X 2.16 inches)
Weight	Approximately .88 lbs (400g)



©2018 Cortex® As our product is subject to continuous improvement, Cortex & subsidiaries reserve the right to modify product design, specifications & prices without notice and without incurring any obligation. E&OE_. Distributed by www.cortexcctv.com 01-10032018

COR-IP8TRF

CORTEX SECURITY Agenda Page 7

8MP (4K) NETWORK CAMERA with SMART FEATURE OPERATIONS





- 1/2.8" progressive ColorMax CMOS
- 2.8mm wide angle IR lens
- LPR and Human Detection
- Full Smart AI features
- **Dual Lighting**
- Metal Housing IP67 waterproof





		Gain Control	Auto	
нын		White Balance	Auto / Manual /	
EFFICIENCY EFFICIENCY		On-Board Storage	Micro SD slot, up to 256GB	
		Alarm base deterrent	Strobe light	
SPE	CIFICATIONS	Smart Feature	License Plate Detection (LPD) Face Recognition (FR) Human&Vehicle Detection (PD&VD) Perimeter Intrusion Detection(PID) Line Crossing Detection(LCD) Cross Counting (CC)	
Video Compression	H.265+ / H.265 / H.264		Stationary Object Detection (SOD)	
Imaging Device	1 / 2.8" ColorMax CMOS		Heat Map(HM)Crowd Density Detection (CD) Queue Length Detection (QD) Rare Sound Detection (RSD)	
Effective Pixels	8MP (4K) 3840(H)×2160(V)		Length Detection (QD) Nare Sound Detection (NSD)	
Scanning System	Progressive ColorMax CMOS	*NETWORK		
Min.Illumination	Color 0.007lux @ F1.0 (AGC ON) ;	IP / Ethernet	IPv6 / RJ45(10/100BASE-T)	
	B/W 0 lux @ IR ON	Resolution	Mainstream @30fps 8MP(3840x2160),5MP(2592x1944,3072x1728),	
Video Quality Ajustment	256Kbps ~ 8Mbps		0im (30502x150),50m (2032x1545,0072x1720), 4MP(2592x1520),30MP(2304x1296),1080P (1920x1080), 960P(1280'960),720P(1280x720), Substeam @30fps 720P(1280x720),VGA(640x480),QVGA(320x240) Mobilestream @30fps	
Electronic Shutter Speed	1/5 ~ 1/20000s			
Focal Length (Zoom Ratio)	2.8mm wide angle			
Max. Aperture Ratio	F1.0 custom			
Angular Field of View Horizontal: 105°, Vertical: 55°, Diagonal: 125° Vin. Object Distance 2.5 feet			VGA(640x480), QVGA(320x240)	
Min. Object Distance		Bitrate control method	CBR/VBR	
Lens Type	Fixed wide angle	Streaming Capability / Method	Triple-Stream (Main/Sub/Mobile) / Unicast / Multicast	
R LED 2 Dragonfire		Protocol	TCP/IP,HTTP,DHCP,DNS,DDNS,RTP/RTSP,	
Warm white light	2 steady or deterrent		SMTP,NTP,UPnP,SNMP,HTTPS,FTP	
IR Viewable Length	Up to 98 feet (30m)	Security	Complex password; authenticated username and password	
WarmLight Viewable Length	Up to 80 feet (25m)	Application Programming Interface	Open Compatibility, (Profile S / G / T)	
Type of illumination	Default infrared light, switchable white light	Web Viewer	IIE10/11,Safari V12.1 above,Firefox V.52 above, Google chrome V.57 above,Edge V.79 above	
Backlight Compensation	Off / On (5 Zone)			
Wide Dynamic Range	True WDR 120dB	*PHYSICAL		
Digital Noise Reduction	3D DNR	Material / Protection	Metal Housing / IP67 Waterproof	
Motion Detection	Off / On (8 Level)	Operating Conditions	Temp: $-35 \sim +60^{\circ}$ C/ Humidity: less than $\leq 95\%$ RH	
Image Settings	Full Color Mode/Day&Night Mode/Schedule	Input Voltage / Current	DC12V / 48V PoE (IEEE802.3af) extended PoE	
Privacy Masking	Off / On (4 Zone, Rectangle)	Power Consumption	Variable 1.4w ~ 2.8w	
Audio	Built-in microphone	Dimension (W x H x D)	100 x 100 x 90 mm (3.9 x 3.9 x 3.5 inches)	
Hardware Reset	Yes	Weight	Approximately 415g (.91 lbs)	



©2023 Cortex® As our product is subject to continuous improvement, Cortex & subsidiaries reserve the right to modify product design, specifications & prices without notice and without incurring any obligation. E&OE. Distributed by www.cortexcctv.com 01-07132023

COR-IPN8-P8 8 CHANNEL NETWORK VIDEO RECORDER with POE







SPECIFICATIONS				
Bandwidth	Max 128Mbps / 128Mbps			
Inputs	8 Channel POE			
IP Auto Detect	Cortex® Medallion Plug & Play			
Compression	H.264 / H.265 High Efficiency H.264 / H.265 High Efficiency			
Multiplex Function	Simultaneous Live, Record, Remote Stream, Smart Phone Link			
Recording Resolution	8MP(4K), 5MP, 3MP ,2MP(1080P), 1.3MP(960P),1.0MP(720P)			
Frame Rate	Full frame rate recording			
Multi-channel Screen Display	Multi-split interchangeable and custom			
Output Interfaces	1 HDMI , 1 VGA Simultaneous (up to 4K 2160p)			
Display Resolution	1024*768, 1280*720, 1280*1024, 1440*900, 1920*1080 , 2560*1440, 3840*2160			
Digital Zoom	Yes, mouse wheel scroll zoom			
Analytics Support	Yes, depends on network camera options			
Panoramic Dewarping	Yes, Supported fisheye models			
Motorized Camera Support	Yes, Full motorized lens controls			
IP Camera Image Controls	Yes, Full Support for Cortex® Medallion Network Cameras			
Playback	Calendar, Smart search, Time warp screen shots , VCA Search			
Backup	Local &remote backup with clip maker			
Alarm IO	4 Alarm In / 1 Alarm Out			
Audio Out	RCA Audio Out and HDMI Out			

FEATURES

- Modern Intuitive GUI
- Simultaneous HDMI and VGA Output
- Panoramic Dewarping Support
- Intelligent Analytics Setup
- 128 Channel CMS
- Quick QR Code Plug and Play
- Multiplex Functionality
- 4K in and 4K out



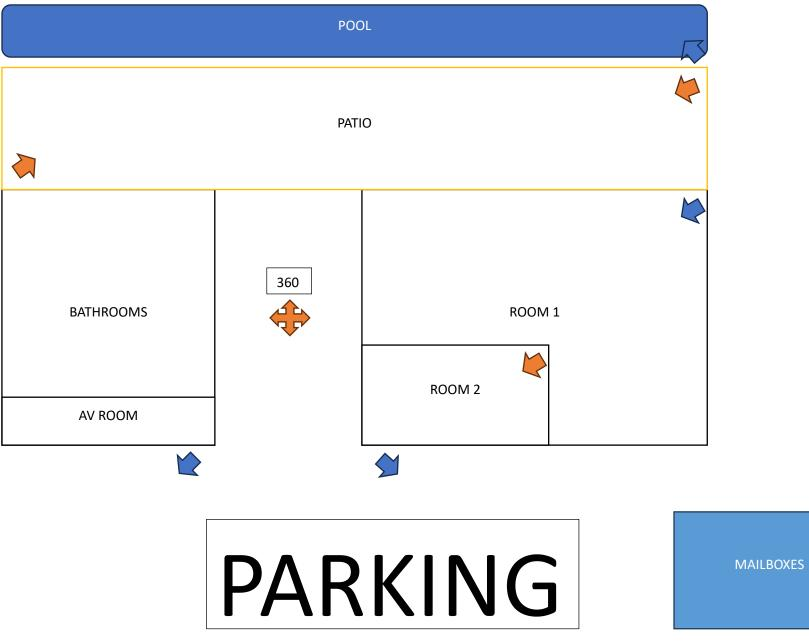
CORTEX IQ

PTZ Support	Yes, Encoded in IP stream
Ethernet	RJ-45 port (100/1000M) Gigabit
POE Ports	8 x PoE (IEEE 802.3af)
Remote View Setup	P2P with QR Scan Code and/or Port management
DDNS	Yes, Multiple options
Smart Phone and Tablet	iOS and Android using CortexView app
Email Notification	Yes, with snap shot
Cloud Backup	Dropbox Cloud image storage
Expansion	VMS / CMS Software for Windows® and MacOS®
Operating System	Embedded Linux, No PC or Licenses required
Storage	1 SATA HDD, up to 8TB
USB	1 x 3.0 USB for backup / upgrade, 2 x 2.0 USB for mouse
Open compatibility	Yes , Third party support
Power Supply	DC48V / 2A PoE (80W Max)
Dimension (W×D×H)	302 x 227 x 53mm (11.8 x 8.9 x 2 inches)



©2018 Cortex® As our product is subject to continuous improvement, Cortex & subsidiaries reserve the right to modify product design, specifications & prices without notice and without incurring any obligation. E&OE. Distributed by www.cortexcetv.com 01-05112018

Agenda Page 9



RUAV MAINTENANCE CONTRACT FOR CCTV SYSTEM

Maintenance Plan

\$275 per month 1-year contract to renew unless cancelled 30 days prior to term end.

Provides (1) onsite maintenance of system per year (if parts/materials need to be ordered, that will not be included in the contract but discounted 10%), 24-hour health check monitoring of 2 NVR/DVRs (more systems can be added for a fee), daily remote visual inspection of system. Free phone/video tech support for software issues. Free incident video retrieval to be stored on RUAV server then backed up to cloud upon request (up to 3 hours per month, billed per hour after the 3 hours has been reached). Receive 10% discount on non-warranty repairs and service.

(Required internet connection at NVR/DVR by owner)



ESTIMATE

United States Mobile: 813-316-6187 robbyuptonav@gmail.com www.ru-av.com
 Estimate #
 901

 Date
 Jan 14, 2024

 Total
 \$9,500.00 USD

Estimate To:

Mirabella CDD

lisa.castoria@inframark.com

#	Tasks	Quantity	Rate	Amount
1.	Labor This will be to installation of the following: 1 x 8 channel nvr 1 x 360 cams 7 x 4k alarm led cams 1x running all new lines for the cameras	1	\$4,500.00	\$4,500.00
	cameras 1 pointing at pool 2 pavilion area 2 pointing at parking 2 inside both rooms 1 pointing 360 fish eye inside entrance This will take 1 and a half days			
#	Products	Quantity	Unit Price	Amount
1.	8 Channel 8PoE input Cortez Madallion 4k NVR This is the main unit that will run your security system. It will come with a 4tb of HDD storage. This will have full phone and computer viewing capability.	1 Qty	\$800.00	\$800.00
2.	5MP 4K STARLIGHT TURRET DUAL DRAGONFIRE® IR Camera with LED blinking alarm These will be the cameras used for the all locations that we need them. They have Night Vision with a Sony 5mp lense and strobe LEDs that will light up for security alerts	7	\$450.00	\$3,150.00
3.	8mp 360 fisheye dome camera outdoor This will be for inside the Maintainance room	1	\$500.00	\$500.00
4.	Box Cat6 23 AWG 4 Pair ground contact black wire, this will be for all the lines that will need to be ran to connect to the cameras and the NVR.	2 Qty	\$200.00	\$400.00
5.	Miscellaneous materials This will be for terminations,fittings, back boxes for cameras, conduit, screws for mounting on metal anything needed to complet the scope of the job.	1 Qty	\$150.00	\$150.0

ALL MATERIAL IS GUARANTEED TO BE AS SPECIFIED; HOWEVER, RUAV HAS THE RIGHT TO SUBSTITUTE EQUIPMENT OF EQUAL FUNCTION AND VALUE IF SPECIFIED EQUIPMENT IS NOT READILY AVAILABLE.

THE ABOVE WORK TO BE PERFORMED IN ACCORDANCE WITH THE SPECIFICATIONS LISTED HEREIN AND COMPLETED IN A WORKMANLIKE MANNER. OWNER AGREES THAT RUAV CAN TAKE AND USE PHOTOGRAPHS OF SAID WORK AND EQUIPMENT LISTED HEREIN FOR FUTURE ADVERTISING PURPOSES. TOTAL SUM: \$9,500

TERMS: TERMS: 60% Down, balance on equipment once received in RUAV warehouse to secure pricing. Labor to be billed upon completion of job. Note: IF you choose the option to just pay the 60% down and balance on completion, we reserve the right to issue a change order for any price increases incurred on the day the equipment is ordered. Unfortunately, with the daily fluctuations in pricing we have no choice but to offer this to our clients so they can secure current pricing for projects.

TERMS ARE SUBJECT TO APPROVAL.

WARRANTY IS 1 YEAR FROM DATE OF COMPLETION. ALL OTHER MANUFACTURES WARRANTIES WILL APPLY IF LONGER THAN 1 YEAR. RUAV HAS A 1 YR GUARANTEE ON LABOR.

BUYER AGREES TO PAY A SERVICE CHARGE OF 1-1/2% PER MONTH ON ALL ACCOUNTS OVER (30) DAYS.

ANY ALTERATION OR DEVIATION FROM THE ABOVE SPECIFICATIONS INVOLVING EXTRA COSTS WILL BE EXECUTED ONLY UPON WRITTEN ORDERS AND WILL BECOME AN EXTRA CHARGE OVER AND ABOVE THE ESTIMATE. ALL AGREEMENTS CONTINGENT UPON STRIKES, ACCIDENTS, OR DELAYS BEYOND OUR CONTROL. OWNER TO CARRY FIRE, TORNADO, THEFT, AND OTHER NECESSARY INSURANCE UPON ABOVE WORK. LIABILITY AND WORKMAN'S COMPENSATION INSURANCE ON ABOVE SPECIFIED WORK PROVIDED BY RUAV.

THE ABOVE PRICES, SPECIFICATIONS, AND CONDITIONS ARE SATISFACTORY AND ARE ACCEPTED. RUAV IS HEREBY AUTHORIZED TO DO THE WORK AS SPECIFIED.

I HAVE READ AND AGREE WITH THE TERMS AND CONDITIONS.

THIS PROPOSAL MAY BE WITHDRAWN IF NOT ACCEPTED WITHIN 7 DAYS.

PLEASE PRINT NAME AFTER SIGNATURE.

AUTHORIZED SIGNATURE:

FOR: Mirabella CDD

PRINT NAME:

DATE:

	Agend	a Page 13
75% is due for the deposit and to hold the date and purchase all the materials. After materials have been dropped off and installed the 25% will be due. With payment of the deposit you agree to the terms and conditions of RUAV.	Sub Total Total	\$9,500.00 U \$9,500.00 U SD

Fourth Order of Business

4A

1 2	MINUTES OF N	
3	MIRABE	
4 5	COMMUNITY DEVELO	PMENT DISTRICT
6	The regular meeting of the Board of	the Supervisors of Mirabella Community
7	Development District was held on Thursday, Dece	ember 7, 2023 at 6:00 p.m. at the Mirabella
8	Clubhouse located at 14306 Romeo Blvd., Wimaum	na, FL 33598.
9 10 11	Present and constituting a quorum were:	
12	Trivia M. Kimbrough	Chairperson
13	Mindy Jacobson	Vice Chairperson
14	Mercedes Harrison	Assistant Secretary
15	Gail Reese	Assistant Secretary
16	Michael Pannullo	Assistant Secretary
17 18 19	Also present were:	
20	Bryan Radcliff	District Manager
20	Lisa Castoria	District Manager
22	Carolyn Snook	Signal Security
23		
24	Resident	
25		
26	The following is a summary of the discussion	ons and actions taken.
27		
28	FIRST ORDER OF BUSINESS	Call to Order/Roll Call
29	Ms. Castoria called the meeting to order, and	a quorum was established.
30		
31	SECOND ORDER OF BUSINESS	Public Comments on Agenda Items
32	There being none, the next order of business	followed.
33 34	THIRD ORDER OF BUSINESS	Business Items
34 35	A. Consideration of Monument Repairs	Dusiness items
35 36	Mr. Radcliff stated he will seek additional pr	conocals for the Monument Renairs
		toposais for the Wondment Repairs.
37 38	B. Discussion with Signal Security The Board and Ms. Snook discussed the pos	itivity of the current security presence in the
39	community.	
40	C. General Matters of the District	
41	There being none, the next order of business	followed.
42		
43	FOURTH ORDER OF BUSINESS	Consent Agenda
44	A. Consideration of Board of Supervisors	Minutes of the October 5, 2023 Regular
45	Meeting	

46	B. Consideration of Operation and Maintenance Expenditures for September-
47 48	October 2023 C. Review of Financial Statements as of September 30, 2023 & October 31, 2023
49	C. Review of Financial Statements as of September 50, 2025 & October 51, 2025
50	On MOTION by Ms. Kimbrough seconded by Mr. Pannullo
51	with all in favor the Consent Agenda items (A-C), were
52	approved as presented. 5-0
53	
54	FIFTH ORDER OF BUSINESS Staff Reports A. District Counsel
55 56	A. District Counsel B. District Engineer
57	C. District Manager
58	There being no reports, the next order of business followed.
59	
60	SIXTH ORDER OF BUSINESS Board of Supervisors' Requests and Comments
61	• Mr. Radcliff to follow up with SOLitude regarding the pond bank erosion project
62	completion.
63	• Mr. Radcliff recommended having Southshore attend the next meeting to answer
64	questions they might have.
65	• The Board requested Mr. Radcliff to follow up with JNJ for garbage pickup
66	around the pool.
67	• The Board requested the repair of the signs at cross streets Mossimo/Aldo Moro.
68	• Mr. Radcliff discussed gathering the camera/security monitoring proposal.
69	
70	SEVENTH ORDER OF BUSINESS Adjournment
71 72	There being no further business,
72	On MOTION by Ms. Jacobson seconded by Mr. Pannullo with all
73 74	in favor, the meeting was adjourned at 6:30 p.m. 5-0
75	
76	
77	
78	
79	
80	Bryan Radcliff
81 82	Assistant Secretary Chairperson/Vice Chairperson
82	

4B

MIRABELLA CDD

Summary of Operations and Maintenance Invoices

Vendor	Invoice/Account Number	Amount	Vendor Total	Comments/Description
Monthly Contract				
CHARTER COMMUNICATIONS	0623 110623 ACH	\$119.98		INTERNET SERVICE - 11/06/23-12/05/23
INFRAMARK LLC	104761	\$2,816.67		DISTRICT INVOICE NOVEMBER 2023
JNJ CLEANING SERVICES LLC	0295	\$640.00		AMENITY CLEANING - NOVEMBER 2023
SOLITUDE LAKE MANAGEMENT, LLC	PSI022509	\$220.39		LAKE MAINT NOVEMBER 2023
SOUTH SHORE LANDSCAPE & LAWN	73409	\$1,849.05		LANDSCAPE MAINT NOVEMBER 2023
ZEBRA CLEANING TEAM	6614	\$850.00		COMMERCIAL POOL SERVICE - NOVEMBER 2023
Monthly Contract Subtotal		\$6,496.09		
Variable Contract		\$0.00		
Variable Contract Subtotal		\$0.00		
Utilities				
BOCC	8155 111323 ACH	\$109.70		WATER SERVICE - 10/11/23-11/08/23
TECO	8973 111423 ACH	\$137.51		ELECTRICITY SERVICE - 10/11/23-11/08/23
TECO	9179 111423 ACH	\$1,482.56		ELECTRICITY SERVICE - 10/11/23-11/08/23
TECO	9344 111423 ACH	\$696.14		ELECTRICITY SERVICE - 10/11/23-11/08/23
TECO	9526 111423 ACH	\$827.59	\$3,143.80	ELECTRICITY SERVICE - 10/11/23-11/08/23
Utilities Subtotal		\$3,253.50		
Regular Services				
ADA SITE COMPLIANCE	3031	\$1,500.00		COMPLIANCE
LERNER REPORTING SERVICES	347	\$5,000.00		DISCLOSURE FEE
MIRABELLA CDD	10312023-1	\$1,137.01		SERIES 2013 FY23 TAX DIST ID 642 EXCESS FEES
MIRABELLA CDD	10312023-2	\$187.56		SERIES 2015 FY23 TAX DIST ID 642 EXCESS FEES
MIRABELLA CDD	11172023-1	\$4,125.77		SERIES 2013 FY24 TAX DIST ID 646
MIRABELLA CDD	11172023-2	\$680.58	\$6,130.92	SERIES 2015 FY24 TAX DIST ID 646
NANCY C. MILLAN, TAX COLLECTOR	881064 110323	\$634.77		TAX COLLECTOR
STRALEY ROBIN VERICKER	23829	\$492.50		GENERAL CONSULTING - PROFESSIONAL SERVICES THRU - 10/15/23
Regular Services Subtotal		\$13,758.19		
Additional Services				
SOUTH SHORE LANDSCAPE & LAWN	73424	\$185.26		IRRIGATION MAINT/REPAIR
Additional Services Subtotal		\$185.26		
TOTAL		\$23,693.04		

MIRABELLA CDD

Summary of Operations and Maintenance Invoices

Vendor	Invoice/Account Number	Amount	Vendor Total	Comments/Description

Approved (with any necessary revisions noted):

Signature:

Title (Check one):

[] Chariman [] Vice Chariman [] Assistant Secretary

Auto Pay Notice



November 6, 2023 Invoice Number: Account Number: Security Code: Service At:

2504811110623 8337 12 029 2504811 3706 14306 ROMEO BLVD WIMAUMA FL 33598-0016

Contact Us

Visit us at SpectrumBusiness.net Or, call us at 855-252-0675

	rvice from 11/06/23 through 12/05/2 ails on following pages	3
Previous Balance		119.98
Payments Receive	ed -Thank You!	-239.96
Adjustments		144.98
Remaining Balan		\$25.00
Spectrum Busines	ss™ Internet	119.98
Current Charges		\$119.98
YOUR AUTO PA	Y WILL BE PROCESSED 11/23/23	
Total Due by Auto	o Pay	\$144.98

NEWS AND INFORMATION

Spectrum Business is made to work for your business, and Spectrum Business Connect is the all-in-one cloud-based communication system made to connect you with your employees, vendors, and customers. To learn about how Spectrum Business Connect can benefit your business and how you can get a FREE mobile unlimited line for 1 year, call 1-833-921-2373 today!

Spectrum Business TV packages are made to entertain! Call 1-833-772-0255 to speak with a business specialist and pick the best TV package for your business!



Thank you for choosing Spectrum Business.

We appreciate your prompt payment and value you as a customer.

Auto Pay. Thank you for signing up for auto pay. Please note your payment may be drafted and posted to your Spectrum Business account the day after your transaction is scheduled to be processed by your bank.



Received

NOV 1 0 2023

November 6, 2023

Mirabella CDD

Invoice Number: Service At:

2504811110623 Account Number: 8337 12 029 2504811 14306 ROMEO BLVD WIMAUMA FL 33598-0016

Total Due by Auto Pay

\$144.98

Mirabella CDD 2005 PAN AM CIR STE 300

TAMPA FL 33607-6008

4145 S. FALKENBURG RD RIVERVIEW FL 33578-8652

8337 1200 NO RP 06 11072023 NNNNNNN 01 002987 0014

CHARTER COMMUNICATIONS PO BOX 7186 PASADENA CA 91109-7186 _┫┍┚┚┚┚╝_┫┨┙<mark>╞</mark>┨┙╒<mark>┙┙</mark>┍┑┚┚┍<mark>╎</mark>╡╝┙╬╸┚┙<mark>┎</mark>┛┙<mark>╎</mark>┍╝┙╡<mark>╻</mark>╝╕╺┍╸┚╵<u>╽</u>┇╵

833712029250481100144980

Page 2 of 6

November 6, 2023

Invoice Number: Account Number: Security Code: Mirabella CDD 2504811110623 8337 12 029 2504811 **3706**

Charge Details

9		
Previous Balance		119.98
EFT Payment	10/23	-119.98
One-time EFT Payment	11/06	-119.98

Payments received after 11/06/23 will appear on your next bill.

Adjustments	the state	
Rc380973788-eft_retu	10/24	119.98
Rc380973788-eft_retu	10/27	25.00
Adjustments Total		\$144.98

Remaining Balance

Service from 11/06/23 through 12/05/23

Spectrum Business™ Internet	
Spectrum Business	129.99
Internet	
Promotional Discount	-30.00
Spectrum WiFi	0.00
Web Hosting	0.00
Security Suite	0.00
Domain Name	0.00
Vanity Email	0.00
Static IP 1	19.99
	\$119.98
Spectrum Business™ Internet Total	\$119.98
Current Charges	\$119.98
Total Due by Auto Pay	\$144.98

Billing Information



Agenda Page 22

Contact Us

Visit us at SpectrumBusiness.net

Or, call us at 855-252-0675

8337 1200 NO RP 06 11072023 NNNNNNN 01 002987 0014

Tax and Fees - This statement reflects the current taxes and fees for your area (including sales, excise, user taxes, etc.). These taxes and fees may change without notice. Visit spectrum.net/taxesandfees for more information.

Spectrum Terms and Conditions of Service – In accordance with the Spectrum Business Services Agreement, Spectrum services are billed on a monthly basis. Spectrum does not provide credits for monthly subscription services that are cancelled prior to the end of the current billing month.

Terms & Conditions - Spectrum's detailed standard terms and conditions for service are located at spectrum.com/policies.

Notice - Nonpayment of any portion of your cable television, high-speed data, and/or Digital Phone service could result in disconnection of any of your Spectrum provided services.

Authorization to Convert your Check to an Electronic Funds Transfer Debit - If your check is returned, you expressly authorize your bank account to be electronically debited for the amount of the check plus any applicable fees. The use of a check for payment is your acknowledgment and acceptance of this policy and its terms and conditions.

Billing Practices - Spectrum Business mails monthly, itemized invoices for all monthly services in advance. A full payment is required on or before the due date indicated on this invoice. Payments made after the indicated due date may result in a late payment processing charge. Failure to pay could result in the disconnection of all your Spectrum Business service(s). Disconnection of Business Voice service may also result in the loss of your phone number.

Changing Business Locations - Please contact Spectrum Business before moving your Business Voice modem to a new address. To establish service at your new location or return equipment, please contact Spectrum Business at least twenty-one (21) business days prior to your move.

Past Due Fee / Late Fee Reminder - A late fee will be assessed for past due charges for service.

Continued on the next page

Local Spectrum Store: 12970 S US Hwy 301, Suite 105, Riverview FL 33579 Store Hours: Mon thru Sat - 10:00am to 8:00pm; Sun - 12:00pm to 5:00pm

\$25.00

Local Spectrum Store: 872 Brandon Town Center Mall, Brandon FL 33511 Store Hours: Mon thru Sat - 10:00am to 8:00pm and Sun - 12:00pm to 5:00pm



For questions or concerns, please call 1-866-519-1263.





Agenda Page 23

INVOICE



2002 West Grand Parkway North

y, TX 77449
BILL TO
Mirabella CDD 2005 Pan Am Cir Ste 300
āmpa FL 33607-6008 Inited States

Services provided for the Month of: November 2023

DESCRIPTION	QTY	UOM	RATE	MARKUP	AMOUNT
District Management	1	Ea	2,250.00		2,250.00
Website Maintenance / Admin	1	Ea	150.00		150.00
Dissemination Services	1	Ea	416.67		416.67
Subtotal					2,816.67

\$2,816.67	Subtotal
\$0.00	Тах
\$2,816.67	Total Due

Remit To : Inframark LLC, PO BOX 733778, Dallas, Texas, 75373-3778

To pay by Credit Card, please contact us at 281-578-4299, 9:00am - 5:30pm EST, Monday - Friday. A surcharge fee may apply.

To pay via ACH or Wire, please refer to our banking information below: Account Name: INFRAMARK, LLC ACH - Bank Routing Number: 111000614 / Account Number: 912593196 Wire - Bank Routing Number: 021000021 / SWIFT Code: CHASUS33 / Account Number: 912593196

Please include the Customer ID and the Invoice Number on your form of payment.

INVOICE

JNJ Amenity Services LLC 7804 davie ray dr Zephyrhills, FL 33540 services@jnjcleanservices.com +1 (813) 781-8999



Mirabella CDD c/o Inframark

Bill to

Mirabella CDD c/o Inframark 2005 Pan Am Circle Suite 300 Tampa, FL 33607

Invoice details

Invoice no.: 0295 Invoice date: 11/27/2023 Due date: 12/15/2023

#	Date	Product or service	SKU	Qty	Rate	Amount
1.		Activity room			\$150.00	\$150.00
		Vacuum as needed. Clean windows as needed.				
2.		Restrooms		2	\$150.00	\$300.00
		Clean and sanitize 2 restrooms. Sweep and/or mop floors Toilet gels, urinal screens and/or air fragrances provided		per towels	s, soap, and tr	ash bags.
3.		Trash		3	\$30.00	\$90.00
		Remove and replace 3 large trash bags.				
4.		Pool Deck			\$100.00	\$100.00
		Rearrange pool furniture as needed. Pick up any trash ar	ound pool deck.			
	Ways to pa	ау	Тс	tal		\$640.00

The second secon

Note to customer

Amenity cleaning services at Mirabella CDD - Nov 2023.

Pay invoice



Please Remit Payment to:

Bill

To:

Due Date

Mirabella

12/1/2023

C/O Inframark

Our Order No.

2005 Pan Am Circle #300

I	N	V	0	IC	Έ
		•	\mathbf{v}		

Solitude Lake Management, LLC	Page: 1
1320 Brookwood Drive Suite H	Invoice Number: PSI022509
Little Rock, AR 72202	Invoice Number: PSI022509 Invoice Date: 11/1/2023
Phone #: (888) 480-5253	
Fax #: (888) 358-0088	
	Ship
D'''	To: Mirabella

	C/O Inframark 2005 Pan Am Circle #300 Tampa, FL 33607	Tampa, FL 33607	#300
Ship Via		Customer ID	8108
Ship Date	11/1/2023	P.O. Number P.O. Date	11/1/2023

Terms Net 30					
Item/Description	Unit	Order Qty	Quantity	Unit Price	Total Price
Annual Maintenance November Billing 11/1/2023 - 11/30/2023 Mirabella-Lake-ALL		1	1	220.39	220.39

Amount Subject to Sales Tax	0.00	Subtotal:	220.39
Amount Exempt from Sales Tax	220.39	Invoice Discount:	0.00
		Total Sales Tax:	0.00
		Payment Amount:	0.00
		Total:	220.39

INVOICE

Mailing Address PO Box 3553 Apollo Beach, FL 33572 southshorelandscapeandlawn@gmail.com 813-376-6110 www.southshorelandscapeandlawn.com



Mirabella

Bill to Mirabella

Invoice de Invoice no Terms: Ne Invoice da	.: 73409				
#	Product or service	SKU	Qty	Rate	Amount
1.	Maintenance Landscape maintenance for November.		1	\$1,795.20	\$1,795.20
2.	Fuel Surcharge			\$53.85	\$53.85
			Total	\$	61,849.05

Note to customer

Thank you for your business!

Zebra Pool Cleaning Team INC.

P.O. BOX 3456 Apollo Beach, FL. 33572 813-279-0437 Agenda Page 27 VOICE

 Date
 Invoice #

 10/31/2023
 6614

Bill To	
Mirbella 10635 County Road 672 Riverview,, FL. 33579	

P.O. N	lumber	Terms	Rep	Ship	Via	F	.O.B.		Project
		Net 30		10/31/2023					
Quan	tity	Item Code		L Description	l		Price Ea	ch	Amount
		Commerical Pool S	Commercial Po	ool Service November	r			850.00	850.00
				1					
We apprec	ciate you	ir prompt payment.	I				Total		\$850.00
							Increal		

-

Ship To

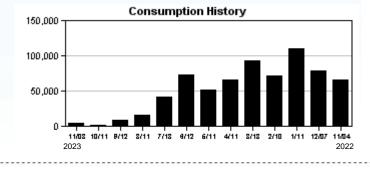
10635 County Road 672

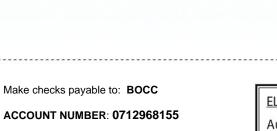
Riverview, FL 33579

Mirbella

1		CUSTOMER NA	ME	ACCOU	JNT NUMBER BI	ILL DATE DI	UE DATE
		MIRABELLA CE)D	071	12968155 11	1/13/2023 12	276472023
EST. 1834	Service Address:	: 14306 ROMEO BI	LVD				
llsborough		1100011211					
ounty Florida	S-Page 1 of 1						=
METER	PREVIOUS	PREVIOUS	PRESENT	PRESENT	CONSUMPTION	READ	METER
NUMBER	DATE	READ	DATE	READ		TYPE	DESCRIPTION
53136726	10/11/2023	15207	11/08/2023	15244	3700 GAL	ACTUAL	WATER
	-		AF 00		of Account Charges		\$70 F0
Customer Service	Charge		\$5.63	Previous Bal	lance		\$78.56
Customer Service Purchase Water Pa	Charge Pass-Thru		\$11.17	Previous Bal Net Paymen	llance nts - Thank You		\$-78.56
Customer Service Purchase Water Pa Vater Base Charg	Charge lass-Thru ge		\$11.17 \$19.54	Previous Bal	llance nts - Thank You		
Service Address Customer Service Purchase Water Pa Nater Base Charg Nater Usage Char	Charge lass-Thru ge rge		\$11.17 \$19.54 \$3.55	Previous Bal Net Paymen	llance hts - Thank You nt Charges		\$-78.56
Customer Service Purchase Water Pa Vater Base Charg	Charge 'ass-Thru ge rge ge		\$11.17 \$19.54	Previous Bal Net Paymen Total Accour	llance hts - Thank You nt Charges		\$-78.56 \$109.70

This account has ACH payment method







Hillsborough County Florida

ELECTRONIC PAYMENTS BY CHECK OR

Automated Payment Line: (813) 276 8526 Internet Payments: <u>HCFLGov.net/WaterBill</u> Additional Information: <u>HCFLGov.net/Water</u>



THANK YOU!

վուրիկիութերութերիկութիկներիրերերերերեր

MIRABELLA CDD 2005 PAN AM CIRCLE, SUITE 300 TAMPA FL 33607-6008 448 8

DUE DATE	12/04/2023
AMOUNT DUE	\$109.70
AMOUNT PAID	



MIRABELLA COMMUNITY DEVELOPMENT MIRABELLA COMMUNITY DEVE

10705 COUNTY ROAD 672 RIVERVIEW, FL 33579-8410

DO NOT PAY. Your account will be drafted on December 05, 2023

Account Summary

Previous Amount Due	\$177.82
Payment(s) Received Since Last Statement	-\$177.82
Current Month's Charges	\$137.51

Amount not paid by due date may be assessed a late payment charge and an additional deposit.

Statement Safe Roveriber 14, 2023



Account #: 211003638973

Your Energy Insight

le.





Your average daily kWh used was 25.71% lower than it was in your previous period.



Scan here to view your account online.



a safe distance away and call 911. For more safety tips, visit TampaElectric.com/PowerLineSafety

_ _ __ __ __

To ensure prompt credit, please return stub portion of this bill with your payment.

Monthly Usage (kWh) 2022 2023 1700 1360 1020 680 340 0 Oct Nov Dec Jan Feb Mar May Jun Jul Aua Sep Apr

Learn about your newly redesigned bill and get deeper insights about your usage by visiting TECOaccount.com



Account #: 211003638973

Due Date: December 05, 2023



drafted on December 05, 2023

Mail payment to: TECO P.O. BOX 31318 TAMPA, FL 33631-3318

Pay your bill online at TampaElectric.com

See reverse side of your paystub for more ways to pay.

Go Paperless, Go Green! Visit TampaElectric.com/Paperless to enroll now.

MIRABELLA COMMUNITY DEVELOPMENT MIRABELLA COMMUNITY DEVE 2005 PAN AM CIRCLE SUITE 300 TAMPA, FL 33607



Service For: 10705 COUNTY ROAD 672 RIVERVIEW, FL 33579-8410 Agenda Page 30age 2 of 4

Account #: 211003638973 Statement Date: November 14, 2023 Charges Due: December 05, 2023

Meter Read

Meter Location: SIGN-IRR

Service Period: Oct 11, 2023 - Nov 08, 2023

Rate Schedule: General Service - Non Demand

Meter Number	Read Date	Current Reading	Previous Reading	Total Used	Multiplier	Billing Period
1000551750	11/08/2023	28,739	27,996	743 kWh	1	29 Days

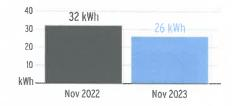
Charge Details

Electric Service Cost		\$137.51
Florida Gross Receipt Tax		\$3.44
Storm Surcharge	743 kWh @ \$0.01061/kWh	\$7.88
Clean Energy Transition Mechanism	743 kWh @ \$0.00427/kWh	\$3.17
Storm Protection Charge	743 kWh @ \$0.00400/kWh	\$2.97
Fuel Charge	743 kWh @ \$0.05239/kWh	\$38.93
Energy Charge	743 kWh @ \$0.07990/kWh	\$59.37
Daily Basic Service Charge	29 days @ \$0.75000	\$21.75
Electric Charges		

Total Current Month's Charges

\$137.51

Avg kWh Used Per Day



Important Messages

Removing Your Envelope. We've noticed that you have been paying your bill electronically lately. To help cut down on clutter and waste, we are no longer including a remittance envelope with your bill. Should you want to mail in your payment, you can request a payment envelope by calling 813-223-0800 or simply use a regular envelope and address it to TECO P.O. Box 31318, Tampa, Florida 33631-3318.

For more information about your bill and understanding your charges, please visit TampaElectric.com





Contact Us

Online: TampaElectric.com Phone: Commercial Customer Care: 866-832-6249 Residential Customer Care: 813-223-0800 (Hillsborough) 863-299-0800 (Polk County) 888-223-0800 (All Other Counties) Hearing Impaired/TTY: 7-1-1 Power Outage: 877-588-1010 Energy-Saving Programs: 813-275-3909

Please Note: If you choose to pay your bill at a location not listed on our website or provided by Tampa Electric, you are paying someone who is not authorized to act as a payment agent at Tampa Electric. You bear the risk that this unauthorized party will relay the payment to Tampa Electric and do so in a timely fashion. Tampa Electric is not responsible for payments made to unauthorized agents, including their failure to deliver or timely deliver the payment to us. Such failures may result in late payment charges to your account or service disconnection.



MIRABELLA COMMUNITY DEVELOPMENT MIRABELLA CDD MIRABELLA CR, PH 1 RIVERVIEW, FL 33579-0000

Statement Bate: November 14, 2023

Amount Due:	\$1,482.56

Due Date: December 05, 2023 Account #: 211003639179

00000049-0000486-Page 11 of 18

DO NOT PAY. Your account will be drafted on December 05, 2023

Account Summary

Current Service Period: October 11, 2023 - November 08, 2023	
Previous Amount Due	\$1,482.56
Payment(s) Received Since Last Statement	-\$1,482.56
Current Month's Charges	\$1,482.56
Amount Due by December 05, 2023	\$1,482.56

Amount not paid by due date may be assessed a late payment charge and an additional deposit.



Scan here to view your account online.



If you see a downed power line, move a safe distance away and call 911. For more safety tips, visit TampaElectric.com/PowerLineSafety

Learn about your newly redesigned bill and get deeper insights about your usage by visiting TECOaccount.com



To ensure prompt credit, please return stub portion of this bill with your payment.

Account #: 211003639179 Due Date: December 05, 2023



drafted on December 05, 2023

Mail payment to: TECO P.O. BOX 31318 TAMPA, FL 33631-3318



Pay your bill online at TampaElectric.com See reverse side of your paystub for more ways to pay.

Go Paperless, Go Green! Visit TampaElectric.com/Paperless to enroll now.

MIRABELLA COMMUNITY DEVELOPMENT MIRABELLA CDD 2005 PAN AM CIRCLE SUITE 300 TAMPA, FL 33607



Service Period: Oct 11, 2023 - Nov 08, 2023

Charge Details

Service For: MIRABELLA CR PH 1, RIVERVIEW, FL 33579-0000

Rate Schedule: Lighting Service

	Floatrie Charges		
V	Electric Charges		
	Lighting Service Items LS-1 (Bright	Choices) for 29 days	
	Lighting Energy Charge	490 kWh @ \$0.03511/kWh	\$17.20
	Fixture & Maintenance Charge	35 Fixtures	\$714.70
	Lighting Pole / Wire	35 Poles	\$715.05
	Lighting Fuel Charge	490 kWh @ \$0.05169/kWh	\$25.33
	Storm Protection Charge	490 kWh @ \$0.01466/kWh	\$7.18
	Clean Energy Transition Mechanism	490 kWh @ \$0.00036/kWh	\$0.18
	Storm Surcharge	490 kWh @ \$0.00326/kWh	\$1.60
	Florida Gross Receipt Tax		\$1.32
	Lighting Charges		\$1,482.56

Total Current Month's Charges

\$1,482.56

Account #: 211003639179 Statement Date: November 14, 2023 Charges Due: December 05, 2023

Important Messages

Removing Your Envelope. We've noticed that you have been paying your bill electronically lately. To help cut down on clutter and waste, we are no longer including a remittance envelope with your bill. Should you want to mail in your payment, you can request a payment envelope by calling 813-223-0800 or simply use a regular envelope and address it to TECO P.O. Box 31318, Tampa, Florida 33631-3318.

More clean energy to you

Tampa Electric has reduced its use of coal by 94% over the past 20 years and has cut its carbon footprint in half. This is all made possible through investments in technology that help us use more solar and cleaner, domestically produced natural gas to produce electricity. Today, Tampa Electric is the state's top producer of solar energy per customer. In 2022, our solar plants saved customers approximately \$80 million in fuel costs. Our diverse fuel mix for the 12-month period ending Sept. 2023 includes Natural Gas 81%, Purchased Power 8%, Solar 8% and Coal 3%.

For more information about your bill and understanding your charges, please visit TampaElectric.com



Contact Us

Online: TampaElectric.com Phone: Commercial Customer Care: 866-832-6249 Residential Customer Care: 813-223-0800 (Hillsborough) 863-299-0800 (Polk County) 888-223-0800 (All Other Counties)

Hearing Impaired/TTY: 7-1-1 Power Outage: 877-588-1010 Energy-Saving Programs: 813-275-3909

Please Note: If you choose to pay your bill at a location not listed on our website or provided by Tampa Electric, you are paying someone who is not authorized to act as a payment agent at Tampa Electric. You bear the risk that this unauthorized party will relay the payment to Tampa Electric and do so in a timely fashion. Tampa Electric is not responsible for payments made to unauthorized agents, including their failure to deliver or timely deliver the payment to us. Such failures may result in late payment charges to your account or service disconnection.



MIRABELLA COMMUNITY DEVELOPMENT MIRABELLA COMMUNITY DEVE 14306 ROMEO BLVD RIVERVIEW, FL 33579-0000

Statement Aparte Regentiber 14, 2023

Amount Due:	\$696.14
Due Date: Decembe	er 05, 2023
Account #: 2110	03639344

Your average daily kWh used was 20% higher than the same period

Your average daily kWh used was .67% higher than it was in

your previous period.

Your Energy Insight

last year.

DO NOT PAY. Your account will be drafted on December 05, 2023

Account Summarv

Previous Amount Due	\$693.51
Payment(s) Received Since Last Statement	-\$693.51
Current Month's Charges	\$696.14

Amount not paid by due date may be assessed a late payment charge and an additional deposit.



Scan here to view your account online.



Monthly Usage (kWh) 2022 2023 5300 4240 0

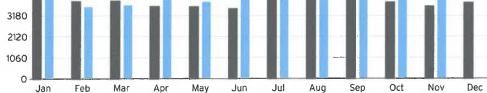
To ensure prompt credit, please return stub portion of this bill with your payment.

Account #: 211003639344 Due Date: December 05, 2023



drafted on December 05, 2023

Mail payment to: TECO P.O. BOX 31318 TAMPA, FL 33631-3318



Learn about your newly redesigned bill and get deeper insights about your usage by visiting TECOaccount.com

TAMPA FIFOT RIC AN EMERA COMPANY

Pay your bill online at TampaElectric.com

See reverse side of your paystub for more ways to pay.

Go Paperless, Go Green! Visit TampaElectric.com/Paperless to enroll now.

MIRABELLA COMMUNITY DEVELOPMENT MIRABELLA COMMUNITY DEVE 2005 PAN AM CIRCLE SUITE 300 TAMPA, FL 33607



Service For: 14306 ROMEO BLVD RIVERVIEW, FL 33579-0000

Agenda Page 34 ge 2 of 4

Account #: 211003639344 Statement Date: November 14, 2023 Charges Due: December 05, 2023

Meter Read

rvice Period: Oct 11,	2023 - Nov 08, 2023	Rate	Rate Schedule: General Service - Non Demand				
Meter Number	Read Date	Current Reading	- Previous Reading	=	Total Used	Multiplier	Billing Period
1000439099	11/08/2023	95,276	90,930		4,346 kWh	1	29 Days

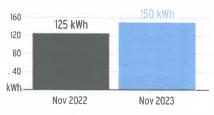
Charge Details

67	Electric Charges		
	Daily Basic Service Charge	29 days @ \$0.75000	\$21.75
	Energy Charge	4,346 kWh @ \$0.07990/kWh	\$347.25
	Fuel Charge	4,346 kWh @ \$0.05239/kWh	\$227,69
	Storm Protection Charge	4,346 kWh @ \$0.00400/kWh	\$17.38
	Clean Energy Transition Mechanism	4,346 kWh @ \$0.00427/kWh	\$18.56
	Storm Surcharge	4,346 kWh @ \$0.01061/kWh	\$46.11
	Florida Gross Receipt Tax		\$17.40
	Electric Service Cost		\$696.14

Total Current Month's Charges

\$696.14

Avg kWh Used Per Day



Important Messages

Removing Your Envelope. We've noticed that you have been paying your bill electronically lately. To help cut down on clutter and waste, we are no longer including a remittance envelope with your bill. Should you want to mail in your payment, you can request a payment envelope by calling 813-223-0800 or simply use a regular envelope and address it to TECO P.O. Box 31318, Tampa, Florida 33631-3318.

For more information about your bill and understanding your charges, please visit TampaElectric.com



Contact Us

Online: TampaElectric.com Phone: Commercial Customer Care: 866-832-6249 Residential Customer Care: 813-223-0800 (Hillsborough) 863-299-0800 (Polk County) 888-223-0800 (All Other Counties)

Hearing Impaired/TTY: 7-1-1 Power Outage: 877-588-1010 Energy-Saving Programs: 813-275-3909

Please Note: If you choose to pay your bill at a location not listed on our website or provided by Tampa Electric, you are paying someone who is not authorized to act as a payment agent at Tampa Electric. You bear the risk that this unauthorized party will relay the payment to Tampa Electric and do so in a timely fashion. Tampa Electric is not responsible for payments made to unauthorized agents, including their failure to deliver or timely deliver the payment to us. Such failures may result in late payment charges to your account or service disconnection.

8



MIRABELLA COMMUNITY DEVELOPMENT MIRABELLA COMMUNITY DEVE MIRABELLA, PH 2A&2B

RIVERVIEW, FL 33579-0000

Statement gate Roventoer 14, 2023

Amount Due:	\$827.59
Due Date: Dece	mber 05. 2023

Account #: 211003639526

DO NOT PAY. Your account will be drafted on December 05, 2023

Account Summary

Previous Amount Due	\$827.59
Payment(s) Received Since Last Statement	-\$827.59
Current Month's Charges	\$827.59

Amount not paid by due date may be assessed a late payment charge and an additional deposit.



Scan here to view your account online.



a safe distance away and call 911. For more safety tips, visit TampaElectric.com/PowerLineSafety

Learn about your newly redesigned bill and get deeper insights about your usage by visiting TECOaccount.com



Account #: 211003639526

To ensure prompt credit, please return stub portion of this bill with your payment.

Received

NOV 1 7 2023

Amount Due: \$827.59

Due Date: December 05, 2023

Payment Amount: \$____

687186320603

Your account will be drafted on December 05, 2023

Mail payment to: TECO P.O. BOX 31318 TAMPA, FL 33631-3318

Pay your bill online at TampaElectric.com

See reverse side of your paystub for more ways to pay.

Go Paperless, Go Green! Visit TampaElectric.com/Paperless to enroll now.

MIRABELLA COMMUNITY DEVELOPMENT MIRABELLA COMMUNITY DEVE 2005 PAN AM CIRCLE SUITE 300 TAMPA, FL 33607-6008



Service Period: Oct 11, 2023 - Nov 08, 2023

Charge Details

Service For: MIRABELLA PH 2A&2B, RIVERVIEW, FL 33579-0000

Rate Schedule: Lighting Service

C	Electric Charges		
9	Lighting Service Items LS-1 (Bright	Choices) for 29 days	
	Lighting Energy Charge	746 kWh @ \$0.03511/kWh	\$26.19
	Fixture & Maintenance Charge	19 Fixtures	\$359.02
	Lighting Pole / Wire	19 Poles	\$388.17
	Lighting Fuel Charge	746 kWh @ \$0.05169/kWh	\$38.56
	Storm Protection Charge	746 kWh @ \$0.01466/kWh	\$10.94
	Clean Energy Transition Mechanism	746 kWh @ \$0.00036/kWh	\$0.27
	Storm Surcharge	746 kWh @ \$0.00326/kWh	\$2.43
	Florida Gross Receipt Tax		\$2.01
	Lighting Charges		\$827.59

Total Current Month's Charges

\$827.59

Account #: 211003639526 Statement Date: November 14, 2023 Charges Due: December 05, 2023

Important Messages

Removing Your Envelope. We've noticed that you have been paying your bill electronically lately. To help cut down on clutter and waste, we are no longer including a remittance envelope with your bill. Should you want to mail in your payment, you can request a payment envelope by calling 813-223-0800 or simply use a regular envelope and address it to TECO P.O. Box 31318, Tampa, Florida 33631-3318.

More clean energy to you

Tampa Electric has reduced its use of coal by 94% over the past 20 years and has cut its carbon footprint in half. This is all made possible through investments in technology that help us use more solar and cleaner, domestically produced natural gas to produce electricity. Today, Tampa Electric is the state's top producer of solar energy per customer. In 2022, our solar plants saved customers approximately \$80 million in fuel costs. Our diverse fuel mix for the 12-month period ending Sept. 2023 includes Natural Gas 81%, Purchased Power 8%, Solar 8% and Coal 3%.

For more information about your bill and understanding your charges, please visit TampaElectric.com



Contact Us

Online: TampaElectric.com Phone: Commercial Customer Care: 866-832-6249 Residential Customer Care: 813-223-0800 (Hillsborough) 863-299-0800 (Polk County) 888-223-0800 (All Other Counties) Hearing Impaired/TTY: 7-1-1 Power Outage: 877-588-1010 Energy-Saving Programs: 813-275-3909

Please Note: If you choose to pay your bill at a location not listed on our website or provided by Tampa Electric, you are paying someone who is not authorized to act as a payment agent at Tampa Electric. You bear the risk that this unauthorized party will relay the payment to Tampa Electric and do so in a timely fashion. Tampa Electric is not responsible for payments made to unauthorized agents, including their failure to deliver or timely deliver the payment to us. Such failures may result in late payment charges to your account or service disconnection.

ADA Site Compliance 6400 Boynton Beach Blvd 742721 Boynton Beach, FL 33474 accounting@adasitecompliance.com



Agenda	Page	37
--------	------	----

Invoice

	BILL TO				
	Mirabella CDD				
INVOICE #	DATE	TOTAL DUE	DUE DATE	TERMS	ENCLOSED
3031	11/01/2023	\$1,500.00	11/15/2023	14	

DESCRIPTION	QTY/HRS	RATE	AMOUNT
Technological Auditing, Compliance Shield, Customized Accessibility Policy, and Consulting with Accessibility and Compliance Experts	1	1,500.00	1,500.00
BALANCE DUE		\$	1,500.00

Agenda Page 38 Invoice

 Date
 Invoice #

 11/7/2023
 347

Lerner Reporting Services, Inc. 5711 Yeats Manor Dr, #401 Tampa, FL 33616 (813) 786-2094

Bill To Mirabella CDD c/o Bryan Radcliff, 5680 W. Cypress Street, Suite A

5680 W. Cypress Street, Suite A Tampa, FL 33607

		P.O. No.	Terms	Project
Quantity	Descri	ption		Amount
	Mirabella CDD Annual Disclosure Fee			5,000.0
				AF 000 0
ase wire to:	Or mail to: 5711 Yeats Manor Drive,		Total	\$5,000.00

Valley National Bank P.O. Box 558 Wayne, NJ 07474-0558 Routing #: 021201383 Lerner Reporting Services, Inc. Account #: 5000074414 Or mail to: 5711 Yeats Manor Drive, # 401 Tampa, FL 33616 Direct all questions to: Scott Campbell scampbell@lerneradvisors.com (813) 898-0284

<u>CHECK REQUEST FORM</u> <u>Mirabella</u>

Date:	11/6/2023
Invoice#:	10312023-1
Vendor#:	V00066
Vendor Name:	Mirabella
Pay From:	Truist Acct# 2062
Description:	Series 2013 - FY 23 Tax Dist. ID 642 excess fees
Code to:	202.103200.1000
Amount:	\$1,137.01
Requested By:	11/6/2023 Teresa Farlow

MIRABELLA CDD DISTRICT CHECK REQUEST

Today's Date	10/31/2023
Check Amount	<u>\$1,137.01</u>
Payable To	Mirabella CDD
Check Description	Series 2013 - FY 23 Tax Dist. ID 642/excedss fees
Special Instructions	Do not mail. Please give to Eric Davidson

(Please attach all supporting documentation: invoices, receipts, etc.)

Eric

Authorization

DM		
Fund		001
G/L		20702
Object Co	ode	
Chk	#	Date

1

TAX REVENUE RECEIPTS AND TRANSFER SCHEDULE

FISCAL YEAR 2023, TAX YEAR 2022

Dollar Amounts	Fiscal Year 2023 P	ercentages
\$ 171,980.54	51.27%	0.512700
\$ 140,323.20	41.83%	0.418300
\$ 23,147.50	6.90%	0.069000
335,451.24	100.00%	1.000000
	Amounts \$ 171,980.54 \$ 140,323.20 \$ 23,147.50	Amounts Fiscal Year 2023 P \$ 171,980.54 51.27% \$ 140,323.20 41.83% \$ 23,147.50 6.90%

		51.27%	51.27%	41.83%	41.83%	6.90%	6.90%			
Date Received	Amount Received	Raw Numbers Operations Revenue	Rounded Operations Revenue	Raw Numbers 2013 Debt Service Revenue	Rounded 2013 Debt Service Revenue	Raw Numbers 2015 Debt Service Revenue	Rounded 2015 Debt Service Revenue	Proof	Date Transferred / Distribution ID	Notes / CDD checks #
11/3/2022	7,124.92	3,652.83	3,652.83	2,980.44	2,980.44	491.65	491.65	-	595	2730/2734
11/16/2022	2,325.28	1,192.13	1,192.13	972.69	972.69	160.45	160.45	0.01	598	2733/2734
11/22/2022	4,784.29	2,452.83	2,452.83	2,001.32	2,001.32	330.14	330.14	-	599	2730/2734
11/28/2022	18,500.81	9,485.07	9,485.07	7,739.11	7,739.11	1,276.63	1,276.63	0.00	600	2758/2759
12/6/2022	275,769.45	141,382.63	141,382.63	115,357.61	115,357.61	19,029.21	19,029.21	-	602	2756/2757
12/13/2022	\$12,904.60	6,615.98	6,615.98	5,398.15	5,398.15	890.47	890.47	0.00	604	2763/2764
1/5/2023	4,627.74	2,372.57	2,372.57	1,935.84	1,935.84	319.33	319.33	-	606	2778/2779
1/23/2023	140.73	72.15	72.15	58.87	58.87	9.71	9.71	(0.00)	Int	
2/3/2023	6,929.65	3,552.72	3,552.73	2,898.75	2,898.75	478.17	478.17	-	610	2780/2783
4/5/2023	2,373.17	1,216.69	1,216.69	992.72	992.72	163.76	163.76	-	616	2824/2823
6/6/2023	656.88	336.77	336.77	274.78	274.78	45.33	45.33	-	624	2855/2856
10/31/2023	2,718.09	1,393.52	1,393.52	1,137.01	1,137.01	187.56	187.56	-	642/excedss fees	
		-	-	-	-	-	-	-		
		-	-	-	-	-	-	-		
		-	-	-	-	-	-	-		
			-	-	-	-	-	-		
			-	-	-	-	-	-		
TOTAL	338,855.61	173,725.91	173,725.90	141,747.29	141,747.29	23,382.42	23,382.41	0.01		
Net Total on Roll Collection	335,451.24		171,980.54		140,323.20		23,147.50			
Surplus / (Deficit)	3,404.37		1,745.36		1,424.09		234.91			



ANNUAL REPORT OF EXCESS FEES Year Ended September 30, 2023 Hillsborough County Tax Collector

642 10/1/202 9/30/2023 FNSD PCREFA FLORIDA ARCE MUNNIKA GALTHORITY 13,840.50 642 10/1/2022 9/30/2023 FNSD D012 FLORIDA ARCE HUNNIKA GALTHORY 3,648.53 642 10/1/2022 9/30/2023 FNSD D0178 GRAND HAMPTON CDD 8,937.73 642 10/1/2022 9/30/2023 FNSD D0178 GRAND HAMPTON CDD 8,937.73 642 10/1/2022 9/30/2023 FNSD D0107 HAMMACK WOODS SDD 41.185 642 10/1/2022 9/30/2023 FNSD D0107 HAMMACK WOODS SDD 41.318 642 10/1/2022 9/30/2023 FNSD D0107 HAMMACK SCDD 4,519.06 642 10/1/2022 9/30/2023 FNSD D0057 HAMROR BAY CDD 7,555.71 642 10/1/2022 9/30/2023 FNSD D0057 HARROR RAY CDD 7,428.49 642 10/1/2022 9/30/2023 FNSD D0057 HERTAGE ISEC DD 16,140.83 642 10/1/2022 9/30/2023 FNSD D0057 HERTAGE ISEC DD 16,140.83 642 10/1/2022 9/30/2023 FNSD D0057 HERTAGE ISEC DD 16,140.83 642 10	Distribution ID	Period Start Date	Period End Date	Agency Code	Funding Agency	Excess Fees
642 10/1/2021 9/30/2023 FNSD DCFRED FLORIDA RESULENCY AND ENERGY DISTNICT 4/370.02 642 10/1/2022 9/30/2023 FNSD D0078 GRAND HAMPTON CDD 8/397.78 642 10/1/2022 9/30/2023 FNSD D0078 GRAND HAMPTON CDD 8/397.78 642 10/1/2022 9/30/2023 FNSD D0074 HAMMOCK WODDS SDD 4,519.06 642 10/1/2022 9/30/2023 FNSD D0074 HAMMOCK WODDS SDD 4,519.06 642 10/1/2022 9/30/2023 FNSD D0074 HAMMOCK WODDS SDD 4,539.06 642 10/1/2022 9/30/2023 FNSD D0055 HARBOR BAY CDD 7,955.71 642 10/1/2022 9/30/2023 FNSD D0055 HARBOR BAY CDD 7,955.71 642 10/1/2022 9/30/2023 FNSD D0055 HARBOR BAY CDD 12,227.08 642 10/1/2022 9/30/2023 FNSD D0055 HERTAGE HARBOR CDD 2,227.08 642 10/1/2022 9/30/2023 FNSD D0015 HARBOR BAY CDD 12,227.08 642 10/1/2022 9/30/2023 FNSD D0015 HARBOR BAY CDD 12,227.08 642	642	10/1/2022	9/30/2023	FNSD PCFGFA	FLORIDA GREEN FINANCE AUTHORITY	13,840.50
642 10/1/2022 9/30/2023 FNSD 00114 FORST BROOKE CDD 15,246.08 642 10/1/2022 9/30/2023 FNSD 007C GRAUD MAMTON CDD 8,397.78 642 10/1/2022 9/30/2023 FNSD 007C HAMMOCK WOODS SDD 141.85 642 10/1/2022 9/30/2023 FNSD 007C HAMMOCK WOODS SDD 45.91.06 642 10/1/2022 9/30/2023 FNSD 007C HAMBOR KSC DD 45.91.06 642 10/1/2022 9/30/2023 FNSD 0007S HARBOR RAY CDD 9,583.30 642 10/1/2022 9/30/2023 FNSD 0005S HERTIAGE HARBOR CDD 9,627.40 642 10/1/2022 9/30/2023 FNSD 00057 HERTIAGE HARBOR CDD 31.75 642 10/1/2022 9/30/2023 FNSD 00057 HERTIAGE HARBOR CDD 24.319.04 642 10/1/2022 9/30/2023 FNSD 00015 HORDEN CREEK CDD 23.32.63.16 642 10/1/2022 9/30/2023 FNSD 00015 HORDEN CREEK CDD 23.32.63.16 642	642	10/1/2022	9/30/2023	FNSD PCPACE	FLORIDA PACE FUNDING AGENCY	
642 10/1/2022 9/30/2023 FNSD PC/3025 GRAND HAMPTON CDD 8,397.78 642 10/1/2022 9/30/2023 FNSD PC/3025 GREEN CORBINDOR RADGERT ASSESSMENT 22,12.00 642 10/1/2022 9/30/2023 FNSD D0027 HAMMOCK WOODS SDD 4,513.06 642 10/1/2022 9/30/2023 FNSD D0020 HAMMOCK SDD 4,733.58 642 10/1/2022 9/30/2023 FNSD D0027 HARBOR BAY CDD 7,353.68 642 10/1/2022 9/30/2023 FNSD D0019 HAWK'S FOINT CDD 7,355.71 642 10/1/2022 9/30/2023 FNSD D0025 HERTRAGE HARBOR CDD 9,627.40 642 10/1/2022 9/30/2023 FNSD D0025 HERTRAGE HARBOR CDD 2,4319.04 642 10/1/2022 9/30/2023 FNSD D0027 HIGHCRN FRIES CDD 12,827.08 642 10/1/2022 9/30/2023 FNSD D0025 HICKCRY HILL SDD 3,35.01 642 10/1/2022 9/30/2023 FNSD D0025 HICKCRY HILL SDD 3,36.35.86	642	10/1/2022	9/30/2023	FNSD PCFRED	FLORIDA RESILIENCY AND ENERGY DISTRICT	4,970.02
642 10/1/202 9/30/203 FNSD PC/GRN GREEN CORRIDOR PROPERTY ASSESSMENT 22,120.02 642 10/1/202 9/30/2023 FNSD 00100 HAMMOCK WOODS SDD 4,519.06 642 10/1/202 9/30/2023 FNSD 00100 HAMMOCK WOODS SDD 4,519.06 642 10/1/202 9/30/2023 FNSD 00071 HAMPTON 0AKS 64.35 642 10/1/202 9/30/2023 FNSD 00073 HARBOUR SLES CDD 7,555.71 642 10/1/202 9/30/2023 FNSD 00075 HERITAGE HARBOR CDD 7,652.70 642 10/1/202 9/30/2023 FNSD 00057 HERITAGE ISLES CDD 12,827.08 642 10/1/202 9/30/2023 FNSD 00075 HERITAGE ISLES CDD 12,827.08 642 10/1/202 9/30/2023 FNSD 00075 HERITAGE ISLES CDD 12,827.08 642 10/1/202 9/30/2023 FNSD 00125 HILDEN CREK CDD 12,827.08 642 10/1/202 9/30/2023 FNSD 00131 HUNTER'S LAKE SDD 86.98 642 10/1/202 9/30/2023 FNSD 00131 HUNTER'S LAKE SDD 33.9 642 10/1/202	642	10/1/2022	9/30/2023	FNSD 00114	FOREST BROOKE CDD	15,236.08
642 10/1/202 9/30/203 FNSD DYGRN GREEN CORRIDOR PROPERTY ASSESSMENT 22,120.02 642 10/1/202 9/30/203 FNSD 0000 HAMMOCK WOODS 3D 4,519.06 642 10/1/202 9/30/2023 FNSD 0000 HAMPTON GAKS 84.59 642 10/1/202 9/30/2023 FNSD 00073 HARBOR BAY CDD 4,7353.68 642 10/1/202 9/30/2023 FNSD 0073 HARBOR BAY CDD 7,955.71 642 10/1/202 9/30/2023 FNSD 0055 HRITAGE HARBOR CDD 7,955.71 642 10/1/202 9/30/2023 FNSD 0057 HERITAGE ISLES CDD 11,10.43 642 10/1/202 9/30/2023 FNSD 0075 HERITAGE ISLES CDD 12,827.08 642 10/1/202 9/30/2023 FNSD 00126 HIDDEN CREEK CDD 12,827.08 642 10/1/202 9/30/2023 FNSD 00138 HUNTER'S LAKE SDD 7.60 642 10/1/202 9/30/2023 FNSD 00138 HUNTER'S LAKE SDD 7.80 642 10/1/202 9/30/2023 FNSD 000158 HKARANCH CDD 3.338 642 10/1/2022 9/30/2023	642	10/1/2022	9/30/2023	FNSD 00078	GRAND HAMPTON CDD	8,937.78
642 10/1/202 9/30/2023 FNSD 00027 HAMMOCK WOODS SDD 14.185 642 10/1/202 9/30/2023 FNSD 00701 HAMMOCK WOODS SDD 47.353.68 642 10/1/202 9/30/2023 FNSD 00701 HARBOR NAY CDD 47.353.68 642 10/1/202 9/30/2023 FNSD 00073 HARBOR NAY CDD 7.458.71 642 10/1/202 9/30/2023 FNSD 00075 HARROR NAY CDD 7.428.49 642 10/1/202 9/30/2023 FNSD 00075 HERITAGE HARBOR CDD 9.627.40 642 10/1/202 9/30/2023 FNSD 0025 HICKORY HILL SDD 317.50 642 10/1/202 9/30/2023 FNSD 0025 HICKORY HILL SDD 24,319.04 642 10/1/202 9/30/2023 FNSD 00126 HIDDEN CREEK CDD 24,319.04 642 10/1/202 9/30/2023 FNSD 0019 HUNTENS LAKE SDD 86.98 642 10/1/202 9/30/2023 FNSD 0019 HUNTENS LAKE SDD 30.24 642 10/1/202 9/30/2023 FNSD 00019 HUNTENS LAKE SDD 30.24 642 10/1/202 9/30/2023 FNSD 000014<	642	10/1/2022	9/30/2023	FNSD PCYGRN	GREEN CORRIDOR PROPERTY ASSESSMENT	
642 10/1/202 9/30/2023 FNSD 0000 HAMMOCKS CDD 4,513.06 642 10/1/202 9/30/2023 FNSD 00073 HAMPON DAKS 84.59 642 10/1/202 9/30/2023 FNSD 00073 HARBON BAY CDD 47.353.68 642 10/1/202 9/30/2023 FNSD 00073 HARBON BAY CDD 7.955.71 642 10/1/202 9/30/2023 FNSD 0055 HRTAGE HARBOR CDD 7.628.49 642 10/1/202 9/30/2023 FNSD 0055 HRTAGE HARBOR CDD 3.057.00 642 10/1/202 9/30/2023 FNSD 0057 HERTAGE ISLES CDD 1.6140.83 642 10/1/202 9/30/2023 FNSD 00077 HICKORY HILLS DD 2.2827.08 642 10/1/202 9/30/2023 FNSD 0018 HUNTER'S LAKE SDD 86.88 642 10/1/202 9/30/2023 FNSD 0018 HUNTER'S LAKE SDD 3.638.66 642 10/1/202 9/30/2023 FNSD 0015 K-FAR RANCH CDD 3.638.66 642 10/1/202 9/30/2023 FNSD 0015 K-FAR RANCH CDD 3.638.66 642 10/1/202 9/30/2023 FNSD 0015	642	10/1/2022	9/30/2023	FNSD 00027	HAMMOCK WOODS SDD	
642 10/1/202 9/30/2023 FNSD 00701 HAMPTON 0AKS 84.59 642 10/1/202 9/30/2023 FNSD 0073 HARBOUR ISLES CDD 9,58.30 642 10/1/202 9/30/2023 FNSD 0010 HAWKS POINT CDD 7,428.49 642 10/1/202 9/30/2023 FNSD 0055 HAWKS POINT CDD 7,428.49 642 10/1/202 9/30/2023 FNSD 00055 HERITAGE HARBOR CDD 9,627.40 642 10/1/202 9/30/2023 FNSD 00025 HIKTORE FILSES CDD 16,140.83 642 10/1/202 9/30/2023 FNSD 00025 HIKTORE FILSES CDD 24,315.04 642 10/1/202 9/30/2023 FNSD 00015 HUNDEN CREEK CDD 24,315.04 642 10/1/202 9/30/2023 FNSD 00019 HUNDEN CREEK CDD 23,265.15 642 10/1/202 9/30/2023 FNSD 00019 HUNDEN CREEK CDD 30,24 642 10/1/202 9/30/2023 FNSD 00019 HUNDEN CREEK CDD 30,24 642 10/1/202	642				HAMMOCKS CDD	4,519.06
642 10/1/2022 9/30/2023 FNSD 00062 HARBOR BAY CDD 47,355.88 642 10/1/2022 9/30/2023 FNSD 00110 HARBOR BAY CDD 7,825.84 642 10/1/2022 9/30/2023 FNSD 00159 HAWKSTONE CDD 7,825.84 642 10/1/2022 9/30/2023 FNSD 00055 HERITAGE HARGO RDD 9,627.40 642 10/1/2022 9/30/2023 FNSD 00055 HERITAGE HARGO RDD 12,827.08 642 10/1/2022 9/30/2023 FNSD 00075 HERITAGE HARGO RDD 2,827.08 642 10/1/2022 9/30/2023 FNSD 00075 HERITAGE HARGO RDD 2,827.08 642 10/1/2022 9/30/2023 FNSD 00075 HICK NORY HILLS DD 2,827.08 642 10/1/2022 9/30/2023 FNSD 00018 HUNTER'S LAKE SDD 86.98 642 10/1/2022 9/30/2023 FNSD 00114 K-BAR RANCH CDD 20,699.29 642 10/1/2022 9/30/2023 FNSD 00014 K-BAR RANCH CDD 37.39 642 10/1/2022 9/30/2023 FNSD 00034 KACY NDNE GAVE LAKES SDD 30.24 642 10/1/2022	642				HAMPTON OAKS	
642 10/1/2022 9/30/2023 FNSD 00073 HARBOUR INSES CDD 9.583.70 642 10/1/2022 9/30/2023 FNSD 00159 HAWKSTONE CDD 7.355.71 642 10/1/2022 9/30/2023 FNSD 00057 HERITAGE HARBOR CDD 9.627.40 642 10/1/2022 9/30/2023 FNSD 00057 HERITAGE HARBOR CDD 16.40.83 642 10/1/2022 9/30/2023 FNSD 00057 HERITAGE HARBOR CDD 2.43.15.04 642 10/1/2022 9/30/2023 FNSD 0016 HIDDEN CREEK CDD 2.43.15.04 642 10/1/2022 9/30/2023 FNSD 0011 HILLS CO TRANSIT AUTHORITY 5.23.263.16 642 10/1/2022 9/30/2023 FNSD 0011 HILLS CO TRANSIT AUTHORITY 5.23.263.16 642 10/1/2022 9/30/2023 FNSD 0015 K-BAR NACH CDD 13.6593.86 642 10/1/2022 9/30/2023 FNSD 00131 KCYSTONE GROVE LAKES SDD 37.39 642 10/1/2022 9/30/2023 FNSD 00034 KCYSTONE GROVE LAKES SDD 323.38 642 10/1/2022 9/30/2023 FNSD 00025 LAKE MAGDALENE STATES W SDD 390.24	642				HARBOR BAY CDD	47,353.68
642 10/1/2022 9/30/2023 FNSD 00110 HAWK'S FOINT CDD 7,955.71 642 10/1/2022 9/30/2023 FNSD 00055 HERITAGE HARBOR CDD 9,627.40 642 10/1/2022 9/30/2023 FNSD 00055 HERITAGE HARBOR CDD 16,140.83 642 10/1/2022 9/30/2023 FNSD 0025 HICKORY HILL SDD 137.50 642 10/1/2022 9/30/2023 FNSD 00077 HIGHANDS CDD 24,319.04 642 10/1/2022 9/30/2023 FNSD 00019 HIDDEN CREEK CDD 24,319.04 642 10/1/2022 9/30/2023 FNSD 00019 HIDNTEYS LAKE SDD 76.60 642 10/1/2022 9/30/2023 FNSD 00019 HUNTEYS LAKE SDD 36.93 642 10/1/2022 9/30/2023 FNSD 00015 KARK RANCH CDD 13,633.86 642 10/1/2022 9/30/2023 FNSD 00009 LAC OLLIAK CDD 4,323.38 642 10/1/2022 9/30/2023 FNSD 00020 LAKE BRANT SDD 301.84 642 10/1/2022<	642				HARBOUR ISLES CDD	
642 10/1/2022 9/30/2023 FNSD 00055 HERITAGE HARBOR CDD 9,627.40 642 10/1/2022 9/30/2023 FNSD 00055 HERITAGE ISLS CDD 16,240.83 642 10/1/2022 9/30/2023 FNSD 00057 HICKORY HUL SDD 317.50 642 10/1/2022 9/30/2023 FNSD 00126 HIDDEN CREEK CDD 12,827.08 642 10/1/2022 9/30/2023 FNSD 00018 HUNTEYS LAKE SDD 84.98 642 10/1/2022 9/30/2023 FNSD 00018 HUNTEYS LAKE SDD 86.98 642 10/1/2022 9/30/2023 FNSD 00114 HILS CO TRANSIT AUTHORITY 522,663.16 642 10/1/2022 9/30/2023 FNSD 00115 K-BAR RICHD 0 20,699.29 642 10/1/2022 9/30/2023 FNSD 00131 K-COLINA COL 37.39 642 10/1/2022 9/30/2023 FNSD 00045 K-KAR RANCH CDD 30.18 642 10/1/2022 9/30/2023 FNSD 00020 LAKE BAART SDD 30.18 642		10/1/2022	9/30/2023	FNSD 00110		
642 10/1/2022 9/30/2023 FNSD 00055 HERITAGE HARBOR CDD 9,627,40 642 10/1/2022 9/30/2023 FNSD 00025 HICKORY HILL SDD 317,50 642 10/1/2022 9/30/2023 FNSD 00025 HICKORY HILL SDD 24,312,04 642 10/1/2022 9/30/2023 FNSD 00077 HIGHLANDS CDD 24,313,04 642 10/1/2022 9/30/2023 FNSD 00018 HUNTER'S LAKE SDD 86,98 642 10/1/2022 9/30/2023 FNSD 00019 INDAN HILLS-HICKORY RIDGE SDD 7,6,60 642 10/1/2022 9/30/2023 FNSD 00115 K-BAR RANCH CDD 13,639,86 642 10/1/2022 9/30/2023 FNSD 00018 KEYSTONE GROVE LAKES SDD 30,18 642 10/1/2022 9/30/2023 FNSD 00026 LAKE MARCH CDD 30,18 642 10/1/2022 9/30/2023 FNSD 00026 LAKE MARCH CDD 30,18 642 10/1/2022 9/30/2023 FNSD 00026 LAKE MARCH CDD 30,18 642 1						
642 10/1/2022 9/30/2023 FNSD 00057 HERITAGE ISLES CDD 16,140.83 642 10/1/2022 9/30/2023 FNSD 00126 HILDSDN CREEK CDD 12,827.08 642 10/1/2022 9/30/2023 FNSD 00126 HIDDEN CREEK CDD 24,319.04 642 10/1/2022 9/30/2023 FNSD 0017 HIGHLANDS CDD 26,3316 642 10/1/2022 9/30/2023 FNSD 0018 HUNTER'S LAKE SDD 86,98 642 10/1/2022 9/30/2023 FNSD 00118 KHAR II CDD 20,699.29 642 10/1/2022 9/30/2023 FNSD 00115 K-BAR II CDD 13,639.86 642 10/1/2022 9/30/2023 FNSD 00115 K-BAR RANCH CDD 13,639.86 642 10/1/2022 9/30/2023 FNSD 00131 LA COLLINA CDD 300.24 642 10/1/2022 9/30/2023 FNSD 00026 LAKE BAART SDD 301.8 642 10/1/2022 9/30/2023 FNSD 00026 LAKE MAGDALENE ESTATES W SDD 309.24 642 10/1/2022 9/30/2023 FNSD 00026 LAKE MAGDALENE SDD 309.24 642 10/1/2022 9/3						
642 10/1/2022 9/30/2023 FNSD 00025 HICKORY HILLSDD 317.50 642 10/1/2022 9/30/2023 FNSD 0007 HIDDEN CREEK CDD 12,827.08 642 10/1/2022 9/30/2023 FNSD 0007 HIDDEN CREEK CDD 24,319.04 642 10/1/2022 9/30/2023 FNSD 00018 HUNTER'S LAKE SDD 86.98 642 10/1/2022 9/30/2023 FNSD 00019 HILLS HICKORY RIDGE SDD 71.60 642 10/1/2022 9/30/2023 FNSD 0014 K-BAR RANCH CDD 13,639.86 642 10/1/2022 9/30/2023 FNSD 0015 KEYSTONE GROVE LAKES SDD 37.39 642 10/1/2022 9/30/2023 FNSD 00081 KEYSTONE GROVE LAKES SDD 30.24 642 10/1/2022 9/30/2023 FNSD 00052 LAKE BRANT SDD 30.24 642 10/1/2022 9/30/2023 FNSD 00052 LAKE HAST SDD 30.51 642 10/1/2022 9/30/2023 FNSD 00052 LAKE MAGDALENE SDD 30.51 642 10/1/2022 9/30/2023 FNSD 00052 LAKE STARAWERS DD 98.073 642 10/1/2022 9						
642 10/1/2022 9/30/2023 FNSD 00126 HIDDEN CREEK CDD 12,827.08 642 10/1/2022 9/30/2023 FNSD 0017 HIGHLANDS CDD 24,319.04 642 10/1/2022 9/30/2023 FNSD 0018 HUNTER'S LAKE SDD 86.98 642 10/1/2022 9/30/2023 FNSD 00118 HUNTER'S LAKE SDD 20,699.29 642 10/1/2022 9/30/2023 FNSD 00105 K-BAR II-CDD 20,699.29 642 10/1/2022 9/30/2023 FNSD 00105 K-BAR RANCH CDD 13,639.86 642 10/1/2022 9/30/2023 FNSD 00105 K-BAR II-CDD 4,323.38 642 10/1/2022 9/30/2023 FNSD 00094 LAC OLLINA CDD 4,323.38 642 10/1/2022 9/30/2023 FNSD 00095 LAKE MAGDALENE STDD 30.18 642 10/1/2022 9/30/2023 FNSD 00050 LAKE HAATTS DD 30.18 642 10/1/2022 9/30/2023 FNSD 00051 LAKE MAGDALENE STDTESW SDD 30.53 642 10/1/2022 9/30/2023 FNSD 00051 LAKE MAGDALENE STD 55.43 642 10/1/2022 9/30/2						
642 10/1/2022 9/30/2023 FNSD 00077 HIGHLANDS CDD 24,319.04 642 10/1/2022 9/30/2023 FA410 HILLS CO TRANSIT AUTHORITY 523,263.16 642 10/1/2022 9/30/2023 FNSD 00018 HIURT CO TRANSIT AUTHORITY 523,263.16 642 10/1/2022 9/30/2023 FNSD 00101 HIUTRYS LAKE SDD 20,669.23 642 10/1/2022 9/30/2023 FNSD 00105 K-BAR RANCH CDD 13,639.86 642 10/1/2022 9/30/2023 FNSD 00018 KEYSTONE GROVE LAKES SDD 37.39 642 10/1/2022 9/30/2023 FNSD 00031 LA COLINA CDD 4,323.38 642 10/1/2022 9/30/2023 FNSD 0002 LAKE BRANT SDD 30.18 642 10/1/2022 9/30/2023 FNSD 0002 LAKE MAGDALENE ESTATES W SDD 9.51 642 10/1/2022 9/30/2023 FNSD 00021 LAKE MAGDALENE ESTATES W SDD 9.51 642 10/1/2022 9/30/2023 FNSD 00025 LAKE STAWBERRY SDD 19.06						
642 10/1/2022 9/30/2023 FA410 HILLS CO TRANSIT AUTHORITY 523,263,16 642 10/1/2022 9/30/2023 FNSD 00018 HUNTER'S LAKE SDD 86,98 642 10/1/2022 9/30/2023 FNSD 00018 HUNTER'S LAKE SDD 20,699,29 642 10/1/2022 9/30/2023 FNSD 0015 K-BAR RANCH CDD 13,639,86 642 10/1/2022 9/30/2023 FNSD 00131 LA COLUINA CDD 4,323,38 642 10/1/2022 9/30/2023 FNSD 00091 LAGO VISTA SDD 390,24 642 10/1/2022 9/30/2023 FNSD 00009 LAGO VISTA SDD 300,18 642 10/1/2022 9/30/2023 FNSD 00020 LAKE HEATNE SDD 300,51 642 10/1/2022 9/30/2023 FNSD 00020 LAKE MAGDALENE ESTATES W SDD 90,51 642 10/1/2022 9/30/2023 FNSD 00052 LAKE MAGDALENE ESTATES W SDD 390,24 642 10/1/2022 9/30/2023 FNSD 00051 LAKE STAWBERRY SDD 119,06 642 10/1/2022 9/30/2023 FNSD 00052 LAKE MAGDALENE ESTATES W SDD 119,06 642						
642 10/1/2022 9/30/2023 FNSD 00018 HUNTER'S LAKE SDD 86.98 642 10/1/2022 9/30/2023 FNSD 00019 INDIAN HILLS-HICKORY RIGGE SDD 71.60 642 10/1/2022 9/30/2023 FNSD 00115 K-BAR ICDD 13,639.86 642 10/1/2022 9/30/2023 FNSD 00105 K-BAR RANCH CDD 13,639.86 642 10/1/2022 9/30/2023 FNSD 00091 LAC CULINA CDD 4,323.38 642 10/1/2022 9/30/2023 FNSD 00099 LAC CULINA CDD 4,323.38 642 10/1/2022 9/30/2023 FNSD 00009 LAC CULINA CDD 30.18 642 10/1/2022 9/30/2023 FNSD 00026 LAKE BRANT SDD 30.18 642 10/1/2022 9/30/2023 FNSD 00026 LAKE MAGDALENE ESTATES W SDD 90.51 642 10/1/2022 9/30/2023 FNSD 00057 LAKE MARDALENE SDD 9.807.38 642 10/1/2022 9/30/2023 FNSD 00072 LAKE STAWBERRY SDD 119.06 642 10/1/2022 9/30/2023 FNSD 00072 LAKE STAWBERS SDD 5.59.28 642 10/1/2022						
642 10/1/2022 9/30/2023 FNSD 00019 INDIAN HILLS-HICKORY RIDGE SDD 71.60 642 10/1/2022 9/30/2023 FNSD 00141 K-BAR II CDD 20.699.29 642 10/1/2022 9/30/2023 FNSD 00151 K-BAR RANCH CDD 13.638.86 642 10/1/2022 9/30/2023 FNSD 00051 KEYSTONE GROVE LAKES SDD 37.39 642 10/1/2022 9/30/2023 FNSD 00009 LAGO VISTA SDD 30.024 642 10/1/2022 9/30/2023 FNSD 00005 LAKE MARDALENE SDD 30.18 642 10/1/2022 9/30/2023 FNSD 00026 LAKE HATHER SDD 198.47 642 10/1/2022 9/30/2023 FNSD 00026 LAKE MAGDALENE SDD 255.43 642 10/1/2022 9/30/2023 FNSD 00051 LAKE MAGDALENE SDD 19.06 642 10/1/2022 9/30/2023 FNSD 00052 LAKE MAGDALENE SDD 19.077,165.53 642 10/1/2022 9/30/2023 FNSD 00072 LAKE STRAWBERRY SDD 119.06 642 10/1/2022 9/30/2023 FNSD 00075 LAKE STRAWBERRY SDD 1.05.04 642 10/1/202						
642 10/1/2022 9/30/2023 FNSD 00141 K-BAR IRANCH CDD 20,699.29 642 10/1/2022 9/30/2023 FNSD 0015 K-BAR RANCH CDD 13,639.86 642 10/1/2022 9/30/2023 FNSD 00031 LA COLLINA CDD 4,323.38 642 10/1/2022 9/30/2023 FNSD 00039 LAGO VISTA SDD 390.24 642 10/1/2022 9/30/2023 FNSD 00030 LAKE MART SDD 301.8 642 10/1/2022 9/30/2023 FNSD 00026 LAKE MARDALESTATES W SDD 90.51 642 10/1/2022 9/30/2023 FNSD 00026 LAKE MAGDALENE SDD 90.51 642 10/1/2022 9/30/2023 FNSD 00021 LAKE MAGDALENE SDD 9.807.33 642 10/1/2022 9/30/2023 FNSD 00072 LAKE MAGDALENE SDD 119.06 642 10/1/2022 9/30/2023 FNSD 00071 LIKE STAWBERRY SDD 119.06 642 10/1/2022 9/30/2023 FNSD 00072 LIKE MAGDALENE SDD 5.590.28 642 10/1/2022 9/30/2023 FNSD 00015 LIVE OAK 1 CDD 5.590.28 642 10/1/2022 9						
642 10/1/2022 9/30/2023 FNSD 00105 K-BAR RANCH CDD 13,639.86 642 10/1/2022 9/30/2023 FNSD 00081 KFYSTONE GROVE LAKES SDD 37,39 642 10/1/2022 9/30/2023 FNSD 00091 LA COLLINA CDD 4,323.38 642 10/1/2022 9/30/2023 FNSD 00099 LAGO VISTA SDD 300.24 642 10/1/2022 9/30/2023 FNSD 00052 LAKE BRANT SDD 300.18 642 10/1/2022 9/30/2023 FNSD 00052 LAKE BRANT SDD 90.51 642 10/1/2022 9/30/2023 FNSD 00052 LAKE MAGDALENE ESTATES W SDD 9.807.38 642 10/1/2022 9/30/2023 FNSD 00051 LAKE ST CHARLES CDD 9.807.38 642 10/1/2022 9/30/2023 FNSD 00059 LIVE CAK 2 CDD 7.140.55 642 10/1/2022 9/30/2023 FNSD 00070 LIVE CAK 2 CDD 5.590.28 642 10/1/2022 9/30/2023 FNSD 00155 LVNWOCD CDD 5.590.28 642 10/1/2022 9/30/2023 FNSD 00155 MANGROVE POINT AND MANGROVE MANOR CDI 3,588.57 642 10/1/						
642 10/1/2022 9/30/2023 FNSD 00081 KEYSTONE GROVE LAKES SDD 37.39 642 10/1/2022 9/30/2023 FNSD 00131 LA COLLINA CDD 4.323.38 642 10/1/2022 9/30/2023 FNSD 00095 LAGO VISTA SDD 30.18 642 10/1/2022 9/30/2023 FNSD 00020 LAKE BRANT SDD 30.18 642 10/1/2022 9/30/2023 FNSD 00020 LAKE BRANT SDD 90.51 642 10/1/2022 9/30/2023 FNSD 00026 LAKE MAGDALENE ESTATES W SDD 255.43 642 10/1/2022 9/30/2023 FNSD 00051 LAKE MAGDALENE SDD 255.43 642 10/1/2022 9/30/2023 FNSD 00072 LAKE STAWBGENY SDD 119.06 642 10/1/2022 9/30/2023 FNSD 00070 LIVE OAK 1 CDD 7,140.55 642 10/1/2022 9/30/2023 FNSD 00070 LIVE OAK 2 CDD 6,512.96 642 10/1/2022 9/30/2023 FNSD 00071 LIVE OAK 2 CDD 5,590.28 642 10/1/2022 9/30/2023 FNSD 00151 MAGNOLIA PARK CDD 5,589.68 642 10/1/2022 9/						
642 10/1/2022 9/30/2023 FNSD 0009 LAGO VISTA SDD 330.24 642 10/1/2022 9/30/2023 FNSD 00009 LAGO VISTA SDD 300.18 642 10/1/2022 9/30/2023 FNSD 00005 LAKE BRANT SDD 30.18 642 10/1/2022 9/30/2023 FNSD 00026 LAKE HEATHER SDD 199.47 642 10/1/2022 9/30/2023 FNSD 00026 LAKE MAGDALENE ESTATES W SDD 90.51 642 10/1/2022 9/30/2023 FNSD 00051 LAKE ST CHARLES CDD 9.807.38 642 10/1/2022 9/30/2023 FNSD 00072 LAKE STRAWBERRY SDD 119.06 642 10/1/2022 9/30/2023 FNSD 00071 LIVE OAK 1 CDD 7,140.55 642 10/1/2022 9/30/2023 FNSD 00021 LOGAN GATE VILLAGE SDD 1,005.04 642 10/1/2022 9/30/2023 FNSD 00155 LNWOOD CDD 5,559.28 642 10/1/2022 9/30/2023 FNSD 00155 MANGROLYE POINT AND MANGROVE MANOR CDI 3,413.44 642<						
642 10/1/2022 9/30/2023 FNSD 0009 LAGO VISTA SDD 390.24 642 10/1/2022 9/30/2023 FNSD 00045 LAKE BRANT SDD 30.18 642 10/1/2022 9/30/2023 FNSD 00020 LAKE BRANT SDD 90.51 642 10/1/2022 9/30/2023 FNSD 00026 LAKE MAGDALENE ESTATES W SDD 90.51 642 10/1/2022 9/30/2023 FNSD 00051 LAKE MAGDALENE ESTATES W SDD 9.807.38 642 10/1/2022 9/30/2023 FNSD 00051 LAKE STCHARLES CDD 9.807.38 642 10/1/2022 9/30/2023 FNSD 00072 LAKE STRAWBERRY SDD 119.06 642 10/1/2022 9/30/2023 FNSD 00070 LIVE OAK 2 CDD 6,512.96 642 10/1/2022 9/30/2023 FNSD 00070 LVE OAK 2 CDD 5,590.28 642 10/1/2022 9/30/2023 FNSD 00070 LVE OAK 2 CDD 5,590.28 642 10/1/2022 9/30/2023 FNSD 00155 LYNWOOD CDD 5,590.28 642 10/1						
642 10/1/2022 9/30/2023 FNSD 00045 LAKE BRANT SDD 30.18 642 10/1/2022 9/30/2023 FNSD 00020 LAKE HAATHER SDD 189.47 642 10/1/2022 9/30/2023 FNSD 00052 LAKE MAGDALENE STATES W SDD 90.51 642 10/1/2022 9/30/2023 FNSD 00052 LAKE MAGDALENE SDD 255.43 642 10/1/2022 9/30/2023 FNSD 00072 LAKE ST CHARLES CDD 9,807.38 642 10/1/2022 9/30/2023 FNSD 00051 LAKE ST CHARLES CDD 7,140.55 642 10/1/2022 9/30/2023 FNSD 00059 LIVE OAK 1 CDD 7,140.55 642 10/1/2022 9/30/2023 FNSD 00070 LVE OAK 2 CDD 5,589.28 642 10/1/2022 9/30/2023 FNSD 00155 LNNWOD CDD 5,589.28 642 10/1/2022 9/30/2023 FNSD 00155 MAGNOLIA PARK CDD 3,588.57 642 10/1/2022 9/30/2023 FNSD 00103 MIRA LAGO WEST CDD 3,588.57 642 10/1/2022 9/30/2023 FNSD 0007 NORTH PARK SDD 3,583.51 <td></td> <td></td> <td></td> <td></td> <td></td> <td></td>						
642 10/1/2022 9/30/2023 FNSD 00020 LAKE HAATHER SDD 189.47 642 10/1/2022 9/30/2023 FNSD 00026 LAKE MAGDALENE ESTATES W SDD 90.51 642 10/1/2022 9/30/2023 FNSD 00051 LAKE MAGDALENE SDD 255.43 642 10/1/2022 9/30/2023 FNSD 00072 LAKE ST CHARLES CDD 9,807.38 642 10/1/2022 9/30/2023 FNSD 00072 LAKE ST CHARLES CDD 7,140.55 642 10/1/2022 9/30/2023 FNSD 00070 LIVE OAK 1 CDD 7,140.55 642 10/1/2022 9/30/2023 FNSD 00070 LIVE OAK 1 CDD 6,512.96 642 10/1/2022 9/30/2023 FNSD 00070 LIVE OAK 2 CDD 5,590.28 642 10/1/2022 9/30/2023 FNSD 00155 LYNWOOL CDD 5,580.88 642 10/1/2022 9/30/2023 FNSD 00155 MAGNOLUA PARK CDD 3,413.44 642 10/1/2022 9/30/2023 FNSD 00157 MARGOVE POINT AND MANGROVE MANOR CDI 3,413.44 <t< td=""><td></td><td></td><td></td><td></td><td></td><td></td></t<>						
642 10/1/2022 9/30/2023 FNSD 00026 LAKE MAGDALENE ESTATES W SDD 90.51 642 10/1/2022 9/30/2023 FNSD 00082 LAKE MAGDALENE SDD 255.43 642 10/1/2022 9/30/2023 FNSD 00051 LAKE ST CHARLES CDD 9,807.38 642 10/1/2022 9/30/2023 FNSD 00072 LAKE ST CHARLES CDD 9,807.38 642 10/1/2022 9/30/2023 FNSD 00069 LIVE CAK 1 CDD 7,140.55 642 10/1/2022 9/30/2023 FNSD 00070 LIVE OAK 1 CDD 7,140.55 642 10/1/2022 9/30/2023 FNSD 00070 LIVE OAK 2 CDD 6,512.96 642 10/1/2022 9/30/2023 FNSD 00155 LYNWOOD CDD 5,589.58 642 10/1/2022 9/30/2023 FNSD 00155 MARGROVE POINT AND MANGROVE MANOR CDI 3,413.44 642 10/1/2022 9/30/2023 FNSD 00133 MIRA LAGO WEST CDD 3,588.57 642 10/1/2022 9/30/2023 FNSD 00033 MIRA LAGO WEST CDD 3,515						
642 10/1/2022 9/30/2023 FNSD 00082 LAKE MAGDALENE SDD 255.43 642 10/1/2022 9/30/2023 FNSD 00051 LAKE ST CHARLES CDD 9,807.38 642 10/1/2022 9/30/2023 FNSD 00072 LAKE STRAWBERRY SDD 119.06 642 10/1/2022 9/30/2023 FNSD 00072 LAKE STRAWBERRY SDD 7,140.55 642 10/1/2022 9/30/2023 FNSD 00070 LIVE OAK 1 CDD 7,140.55 642 10/1/2022 9/30/2023 FNSD 00070 LIVE OAK 2 CDD 6,512.96 642 10/1/2022 9/30/2023 FNSD 00155 LYNWOOD CDD 5,590.28 642 10/1/2022 9/30/2023 FNSD 00155 LYNWOOD CDD 5,689.68 642 10/1/2022 9/30/2023 FNSD 00155 MANGROVE POINT AND MANGROVE MANOR CDI 3,413.44 642 10/1/2022 9/30/2023 FNSD 00091 MIRA LAGO WEST CDD 3,588.57 642 10/1/2022 9/30/2023 FNSD 00103 MIRA LAGO WEST CDD 3,588.57 642 10/1/2022 9/30/2023 FNSD 00103 MIRA LAGO WEST CDD 3,589.99 642 10						
642 10/1/2022 9/30/2023 FNSD 00051 LAKE ST CHARLES CDD 9,807.38 642 10/1/2022 9/30/2023 FNSD 00072 LAKE STRAWBERRY SDD 119.06 642 10/1/2022 9/30/2023 FA210 LIBRARY-SERVICE 577,165.53 642 10/1/2022 9/30/2023 FNSD 00009 LIVE OAK 1 CDD 7,140.55 642 10/1/2022 9/30/2023 FNSD 00001 LVE OAK 2 CDD 6,512.96 642 10/1/2022 9/30/2023 FNSD 00155 LYNWOOD CDD 5,590.28 642 10/1/2022 9/30/2023 FNSD 00155 LYNWOOD CDD 3,688.57 642 10/1/2022 9/30/2023 FNSD 00155 MARGOVE POINT AND MANGROVE MANOR CDI 3,413.44 642 10/1/2022 9/30/2023 FNSD 00103 MIRA LAGO WEST CDD 3,588.57 642 10/1/2022 9/30/2023 FNSD 00007 NORTH PARK ISLE CDD 8,678.93 642 10/1/2022 9/30/2023 FNSD 00103 MIRABELA CDD 289.99 642 10/1/2022 9/30/2023 FNSD 00007 NORTH PARK ISLE CDD 8,678.93 <td></td> <td></td> <td></td> <td></td> <td></td> <td></td>						
642 10/1/2022 9/30/2023 FNSD 00072 LAKE STRAWBERRY SDD 119.06 642 10/1/2022 9/30/2023 FA210 LIBRARY-SERVICE 577,165.53 642 10/1/2022 9/30/2023 FNSD 00069 LIVE OAK 1 CDD 7,140.55 642 10/1/2022 9/30/2023 FNSD 00070 LIVE OAK 2 CDD 6,512.96 642 10/1/2022 9/30/2023 FNSD 00021 LOGAN GATE VILLAGE SDD 1,005.04 642 10/1/2022 9/30/2023 FNSD 00155 LYNWOOD CDD 5,590.28 642 10/1/2022 9/30/2023 FNSD 00155 MANGROVE POINT AND MANGROVE MANOR CDI 3,413.44 642 10/1/2022 9/30/2023 FNSD 00135 MIRA LAGO WEST CDD 3,588.57 642 10/1/2022 9/30/2023 FNSD 00030 MIRA LAGO WEST CDD 3,588.57 642 10/1/2022 9/30/2023 FNSD 00030 MORTH LAKES SDD 404.43 642 10/1/2022 9/30/2023 FNSD 00030 NORTH LAKES SDD 289.99 642 10/1/2022 9/30/2023 FNSD 00030 NORTH PARK ISLE CDD 8,678.93 642 10/1/2						
642 10/1/2022 9/30/2023 FA210 LIBRARY-SERVICE 577,165.53 642 10/1/2022 9/30/2023 FNSD 00069 LIVE OAK 1 CDD 7,140.55 642 10/1/2022 9/30/2023 FNSD 00070 LIVE OAK 2 CDD 6,512.96 642 10/1/2022 9/30/2023 FNSD 00151 LIVE OAK 2 CDD 5,590.28 642 10/1/2022 9/30/2023 FNSD 00155 LYNWOOD CDD 5,590.28 642 10/1/2022 9/30/2023 FNSD 00155 MAGNOLIA PARK CDD 5,689.68 642 10/1/2022 9/30/2023 FNSD 00165 MANGROVE POINT AND MANGROVE MANOR CDI 3,413.44 642 10/1/2022 9/30/2023 FNSD 00165 MANGROVE POINT AND MANGROVE MANOR CDI 3,588.57 642 10/1/2022 9/30/2023 FNSD 00163 MIRA LAGO WEST CDD 2,718.09 642 10/1/2022 9/30/2023 FNSD 00177 NORTH LAKES SDD 404.43 642 10/1/2022 9/30/2023 FNSD 00157 NORTH POINTE SDD 289.99						
642 10/1/2022 9/30/2023 FNSD 00069 LIVE OAK 1 CDD 7,140.55 642 10/1/2022 9/30/2023 FNSD 00070 LIVE OAK 2 CDD 6,512.96 642 10/1/2022 9/30/2023 FNSD 00021 LOGAN GATE VILLAGE SDD 1,005.04 642 10/1/2022 9/30/2023 FNSD 00155 LYNWOOD CDD 5,590.28 642 10/1/2022 9/30/2023 FNSD 00118 MAGNOLIA PARK CDD 5,689.68 642 10/1/2022 9/30/2023 FNSD 00165 MANGROVE POINT AND MANGROVE MANOR CDI 3,413.44 642 10/1/2022 9/30/2023 FNSD 0013 MIRA LAGO WEST CDD 2,718.09 642 10/1/2022 9/30/2023 FNSD 0013 MIRA EAGO WEST CDD 735.15 642 10/1/2022 9/30/2023 FNSD 00070 NORTH LAKES SDD 404.43 642 10/1/2022 9/30/2023 FNSD 00157 NORTH PARK ISLE CDD 8,678.93 642 10/1/2022 9/30/2023 FNSD 00030 NORTH PARK ISLE CDD 3,193.15 642 10/1/2022 9/30/2023 FNSD 00037 NORTH HOINTE SDD						
642 10/1/2022 9/30/2023 FNSD 00070 LIVE OAK 2 CDD 6,512.96 642 10/1/2022 9/30/2023 FNSD 00021 LOGAN GATE VILLAGE SDD 1,005.04 642 10/1/2022 9/30/2023 FNSD 00155 LYNWOOD CDD 5,590.28 642 10/1/2022 9/30/2023 FNSD 00118 MAGNOLIA PARK CDD 5,689.68 642 10/1/2022 9/30/2023 FNSD 00165 MANGROVE POINT AND MANGROVE MANOR CDI 3,413.44 642 10/1/2022 9/30/2023 FNSD 00165 MANGROVE POINT AND MANGROVE MANOR CDI 3,588.57 642 10/1/2022 9/30/2023 FNSD 00103 MIRABELLA CDD 2,718.09 642 10/1/2022 9/30/2023 FNSD 00070 NORTH LAKES SDD 404.43 642 10/1/2022 9/30/2023 FNSD 00050 NORTH PARK ISLE CDD 8,678.93 642 10/1/2022 9/30/2023 FNSD 00050 NORTH PARK ISLE CDD 3,193.15 642 10/1/2022 9/30/2023 FNSD 00050 NORTH POINTE SDD 289.99						
64210/1/20229/30/2023 FNSD 00021LOGAN GATE VILLAGE SDD1,005.0464210/1/20229/30/2023 FNSD 00155LYNWOOD CDD5,590.2864210/1/20229/30/2023 FNSD 00118MAGNOLIA PARK CDD5,689.6864210/1/20229/30/2023 FNSD 00165MANGROVE POINT AND MANGROVE MANOR CDI3,413.4464210/1/20229/30/2023 FNSD 00191MIRA LAGO WEST CDD3,588.5764210/1/20229/30/2023 FNSD 00091MIRA BELLA CDD2,718.0964210/1/20229/30/2023 FNSD 00098NEW PORT TAMPA BAY CDD735.1564210/1/20229/30/2023 FNSD 00077NORTH LAKES SDD404.4364210/1/20229/30/2023 FNSD 00077NORTH PARK ISLE CDD8,678.9364210/1/20229/30/2023 FNSD 00157NORTH POINTE SDD289.9964210/1/20229/30/2023 FNSD 00137OAKS AT SHADY CREEK CDD5,820.8164210/1/20229/30/2023 FNSD 00137OAKS AT SHADY CREEK CDD1,658.1564210/1/20229/30/2023 FNSD 00067PANTHER TRACE CDD8,682.0164210/1/20229/30/2023 FNSD 00076PANTHER TRACE CDD13,999.3864210/1/20229/30/2023 FNSD 00080PANTHER TRACE LI CDD13,999.3864210/1/20229/30/2023 FNSD 00080PANTHER TRACE LI CDD12,927.3564210/1/20229/30/2023 FNSD 00080PANTHER TRALS CDD12,927.3564210/1/20229/30/2023 FNSD 00080PANTHER TRALS CDD12,927.35 <t< td=""><td></td><td></td><td></td><td></td><td></td><td></td></t<>						
642 10/1/2022 9/30/2023 FNSD 00155 LYNWOOD CDD 5,590.28 642 10/1/2022 9/30/2023 FNSD 00118 MAGNOLIA PARK CDD 5,689.68 642 10/1/2022 9/30/2023 FNSD 00165 MANGROVE POINT AND MANGROVE MANOR CDI 3,413.44 642 10/1/2022 9/30/2023 FNSD 00091 MIRA LAGO WEST CDD 3,588.57 642 10/1/2022 9/30/2023 FNSD 00103 MIRABELLA CDD 2,718.09 642 10/1/2022 9/30/2023 FNSD 00077 NORTH LAKES SDD 404.43 642 10/1/2022 9/30/2023 FNSD 00157 NORTH PARK ISLE CDD 8,678.93 642 10/1/2022 9/30/2023 FNSD 00157 NORTH PARK ISLE CDD 3,193.15 642 10/1/2022 9/30/2023 FNSD 00157 NORTH POINTE SDD 289.99 642 10/1/2022 9/30/2023 FNSD 00157 NORTH POINTE SDD 3,193.15 642 10/1/2022 9/30/2023 FNSD 00157 OAKS AT SHADY CREEK CDD 5,820.81 642 10/1/2022 9/30/2023 FNSD 00055 NARTHAK CDD <td< td=""><td></td><td>• •</td><td></td><td></td><td></td><td></td></td<>		• •				
642 10/1/2022 9/30/2023 FNSD 00118 MAGNOLIA PARK CDD 5,689,68 642 10/1/2022 9/30/2023 FNSD 00165 MANGROVE POINT AND MANGROVE MANOR CDI 3,413.44 642 10/1/2022 9/30/2023 FNSD 00091 MIRA LAGO WEST CDD 3,588.57 642 10/1/2022 9/30/2023 FNSD 00103 MIRABELLA CDD 2,718.09 642 10/1/2022 9/30/2023 FNSD 00078 NEW PORT TAMPA BAY CDD 735.15 642 10/1/2022 9/30/2023 FNSD 00077 NORTH LAKES SDD 404.43 642 10/1/2022 9/30/2023 FNSD 00157 NORTH PARK ISLE CDD 8,678.93 642 10/1/2022 9/30/2023 FNSD 00030 NORTH POINTE SDD 289.99 642 10/1/2022 9/30/2023 FNSD 00137 OAKS AT SHADY CREEK CDD 5,820.81 642 10/1/2022 9/30/2023 FNSD 00067 PANTHER TRACE CDD 5,820.81 642 10/1/2022 9/30/2023 FNSD 00067 PANTHER TRACE CDD 8,682.01 642 10/1/2022 9/30/2023 FNSD 00067 PANTHER TRACE LI C						
642 10/1/2022 9/30/2023 FNSD 00165 MANGROVE POINT AND MANGROVE MANOR CDI 3,413.44 642 10/1/2022 9/30/2023 FNSD 00091 MIRA LAGO WEST CDD 3,588.57 642 10/1/2022 9/30/2023 FNSD 00103 MIRABELLA CDD 2,718.09 642 10/1/2022 9/30/2023 FNSD 00098 NEW PORT TAMPA BAY CDD 735.15 642 10/1/2022 9/30/2023 FNSD 00077 NORTH LAKES SDD 404.43 642 10/1/2022 9/30/2023 FNSD 00157 NORTH PARK ISLE CDD 8,678.93 642 10/1/2022 9/30/2023 FNSD 00030 NORTH POINTE SDD 289.99 642 10/1/2022 9/30/2023 FNSD 00157 NORTH DALE SDD 3,193.15 642 10/1/2022 9/30/2023 FNSD 00137 OAKS AT SHADY CREEK CDD 5,820.81 642 10/1/2022 9/30/2023 FNSD 00067 PANTHER TRACE CDD 1,658.15 642 10/1/2022 9/30/2023 FNSD 00076 PANTHER TRACE CDD 13,999.38 642 10/1/2022 9/30/2023 FNSD 00076 PANTHER TRACE CDD 13,999.38 642 10/1/2022 9/30/2023 FNSD 00080 PANTHER TRALLS CDD 12,927.35						
642 10/1/2022 9/30/2023 FNSD 00091 MIRA LAGO WEST CDD 3,588.57 642 10/1/2022 9/30/2023 FNSD 00103 MIRABELLA CDD 2,718.09 642 10/1/2022 9/30/2023 FNSD 00098 NEW PORT TAMPA BAY CDD 735.15 642 10/1/2022 9/30/2023 FNSD 00077 NORTH LAKES SDD 404.43 642 10/1/2022 9/30/2023 FNSD 00157 NORTH PARK ISLE CDD 8,678.93 642 10/1/2022 9/30/2023 FNSD 0030 NORTH POINTE SDD 289.99 642 10/1/2022 9/30/2023 FNSD 00055 NORTHDALE SDD 3,193.15 642 10/1/2022 9/30/2023 FNSD 00137 OAKS AT SHADY CREEK CDD 5,820.81 642 10/1/2022 9/30/2023 FNSD 00067 PALM BAY CDD 1,658.15 642 10/1/2022 9/30/2023 FNSD 00076 PANTHER TRACE CDD 8,682.01 642 10/1/2022 9/30/2023 FNSD 00076 PANTHER TRACE CDD 13,999.38 642 10/1/2022 9/30/2023 FNSD 00080 PANTHER TRALE LI CDD 12,927.35 </td <td></td> <td></td> <td>• •</td> <td></td> <td></td> <td></td>			• •			
64210/1/20229/30/2023FNSD 00103MIRABELLA CDD2,718.0964210/1/20229/30/2023FNSD 00098NEW PORT TAMPA BAY CDD735.1564210/1/20229/30/2023FNSD 00007NORTH LAKES SDD404.4364210/1/20229/30/2023FNSD 00157NORTH PARK ISLE CDD8,678.9364210/1/20229/30/2023FNSD 00050NORTH POINTE SDD289.9964210/1/20229/30/2023FNSD 00055NORTH DALE SDD3,193.1564210/1/20229/30/2023FNSD 00055NORTH DALE SDD5,820.8164210/1/20229/30/2023FNSD 00067PALM BAY CDD1,658.1564210/1/20229/30/2023FNSD 00067PANTHER TRACE CDD8,682.0164210/1/20229/30/2023FNSD 00076PANTHER TRACE II CDD13,999.3864210/1/20229/30/2023FNSD 00080PANTHER TRACE II CDD12,927.3564210/1/20229/30/2023FNSD 00080PANTHER TRAILS CDD12,927.3564210/1/20229/30/2023FNSD 00125PARK GREEK CDD7,266.94						
64210/1/20229/30/2023FNSD 00098NEW PORT TAMPA BAY CDD735.1564210/1/20229/30/2023FNSD 00007NORTH LAKES SDD404.4364210/1/20229/30/2023FNSD 00157NORTH PARK ISLE CDD8,678.9364210/1/20229/30/2023FNSD 00030NORTH POINTE SDD289.9964210/1/20229/30/2023FNSD 00055NORTHDALE SDD3,193.1564210/1/20229/30/2023FNSD 00137OAKS AT SHADY CREEK CDD5,820.8164210/1/20229/30/2023FNSD 00067PALM BAY CDD1,658.1564210/1/20229/30/2023FNSD 00067PANTHER TRACE CDD8,682.0164210/1/20229/30/2023FNSD 00076PANTHER TRACE II CDD13,999.3864210/1/20229/30/2023FNSD 00080PANTHER TRAILS CDD12,927.3564210/1/20229/30/2023FNSD 00125PARK CREEK CDD7,266.94						•
64210/1/20229/30/2023FNSD 00007NORTH LAKES SDD404.4364210/1/20229/30/2023FNSD 00157NORTH PARK ISLE CDD8,678.9364210/1/20229/30/2023FNSD 00030NORTH POINTE SDD289.9964210/1/20229/30/2023FNSD 00055NORTH DAILE SDD3,193.1564210/1/20229/30/2023FNSD 00137OAKS AT SHADY CREEK CDD5,820.8164210/1/20229/30/2023FNSD 00067PALM BAY CDD1,658.1564210/1/20229/30/2023FNSD 00067PANTHER TRACE CDD8,682.0164210/1/20229/30/2023FNSD 00076PANTHER TRACE II CDD13,999.3864210/1/20229/30/2023FNSD 00080PANTHER TRAILS CDD12,927.3564210/1/20229/30/2023FNSD 00125PARK BONDS - UNINCORPORATED20,921.3064210/1/20229/30/2023FNSD 00125PARK CREEK CDD7,266.94						•
642 10/1/2022 9/30/2023 FNSD 00157 NORTH PARK ISLE CDD 8,678.93 642 10/1/2022 9/30/2023 FNSD 00030 NORTH POINTE SDD 289.99 642 10/1/2022 9/30/2023 FNSD 00005 NORTH POINTE SDD 3,193.15 642 10/1/2022 9/30/2023 FNSD 00157 OAKS AT SHADY CREEK CDD 5,820.81 642 10/1/2022 9/30/2023 FNSD 00137 OAKS AT SHADY CREEK CDD 1,658.15 642 10/1/2022 9/30/2023 FNSD 00067 PALM BAY CDD 1,658.15 642 10/1/2022 9/30/2023 FNSD 00067 PANTHER TRACE CDD 8,682.01 642 10/1/2022 9/30/2023 FNSD 00076 PANTHER TRACE II CDD 13,999.38 642 10/1/2022 9/30/2023 FNSD 00080 PANTHER TRAILS CDD 12,927.35 642 10/1/2022 9/30/2023 FNSD 00125 PARK BONDS - UNINCORPORATED 20,921.30 642 10/1/2022 9/30/2023 FNSD 00125 PARK CREEK CDD 7,266.94						
642 10/1/2022 9/30/2023 FNSD 00030 NORTH POINTE SDD 289.99 642 10/1/2022 9/30/2023 FNSD 00005 NORTHDALE SDD 3,193.15 642 10/1/2022 9/30/2023 FNSD 00137 OAKS AT SHADY CREEK CDD 5,820.81 642 10/1/2022 9/30/2023 FNSD 00046 PALM BAY CDD 1,658.15 642 10/1/2022 9/30/2023 FNSD 00067 PANTHER TRACE CDD 8,682.01 642 10/1/2022 9/30/2023 FNSD 00076 PANTHER TRACE CDD 13,999.38 642 10/1/2022 9/30/2023 FNSD 00080 PANTHER TRAILS CDD 12,927.35 642 10/1/2022 9/30/2023 FNSD 00125 PARK BONDS - UNINCORPORATED 20,921.30 642 10/1/2022 9/30/2023 FNSD 00125 PARK CREEK CDD 7,266.94						
642 10/1/2022 9/30/2023 FNSD 00005 NORTHDALE SDD 3,193.15 642 10/1/2022 9/30/2023 FNSD 00137 OAKS AT SHADY CREEK CDD 5,820.81 642 10/1/2022 9/30/2023 FNSD 00046 PALM BAY CDD 1,658.15 642 10/1/2022 9/30/2023 FNSD 00067 PANTHER TRACE CDD 8,682.01 642 10/1/2022 9/30/2023 FNSD 00076 PANTHER TRACE II CDD 13,999.38 642 10/1/2022 9/30/2023 FNSD 00080 PANTHER TRAILS CDD 12,927.35 642 10/1/2022 9/30/2023 FNSD 00080 PARK BONDS - UNINCORPORATED 20,921.30 642 10/1/2022 9/30/2023 FNSD 00125 PARK CREEK CDD 7,266.94						
642 10/1/2022 9/30/2023 FNSD 00137 OAKS AT SHADY CREEK CDD 5,820.81 642 10/1/2022 9/30/2023 FNSD 00046 PALM BAY CDD 1,658.15 642 10/1/2022 9/30/2023 FNSD 00067 PANTHER TRACE CDD 8,682.01 642 10/1/2022 9/30/2023 FNSD 00067 PANTHER TRACE CDD 13,999.38 642 10/1/2022 9/30/2023 FNSD 00080 PANTHER TRAILS CDD 12,927.35 642 10/1/2022 9/30/2023 FNSD 00080 PARK BONDS - UNINCORPORATED 20,921.30 642 10/1/2022 9/30/2023 FNSD 00125 PARK CREEK CDD 7,266.94						
642 10/1/2022 9/30/2023 FNSD 00046 PALM BAY CDD 1,658.15 642 10/1/2022 9/30/2023 FNSD 00067 PANTHER TRACE CDD 8,682.01 642 10/1/2022 9/30/2023 FNSD 00076 PANTHER TRACE II CDD 13,999.38 642 10/1/2022 9/30/2023 FNSD 00080 PANTHER TRAILS CDD 12,927.35 642 10/1/2022 9/30/2023 FA20 PARK BONDS - UNINCORPORATED 20,921.30 642 10/1/2022 9/30/2023 FNSD 00125 PARK CREEK CDD 7,266.94						
642 10/1/2022 9/30/2023 FNSD 00067 PANTHER TRACE CDD 8,682.01 642 10/1/2022 9/30/2023 FNSD 00076 PANTHER TRACE II CDD 13,999.38 642 10/1/2022 9/30/2023 FNSD 00080 PANTHER TRAILS CDD 12,927.35 642 10/1/2022 9/30/2023 FA20 PARK BONDS - UNINCORPORATED 20,921.30 642 10/1/2022 9/30/2023 FNSD 00125 PARK CREEK CDD 7,266.94						
642 10/1/2022 9/30/2023 FNSD 00076 PANTHER TRACE II CDD 13,999.38 642 10/1/2022 9/30/2023 FNSD 00080 PANTHER TRAILS CDD 12,927.35 642 10/1/2022 9/30/2023 FA20 PARK BONDS - UNINCORPORATED 20,921.30 642 10/1/2022 9/30/2023 FNSD 00125 PARK CREEK CDD 7,266.94						
642 10/1/2022 9/30/2023 FNSD 00080 PANTHER TRAILS CDD 12,927.35 642 10/1/2022 9/30/2023 FA220 PARK BONDS - UNINCORPORATED 20,921.30 642 10/1/2022 9/30/2023 FNSD 00125 PARK CREEK CDD 7,266.94						=
642 10/1/2022 9/30/2023 FA220 PARK BONDS - UNINCORPORATED 20,921.30 642 10/1/2022 9/30/2023 FNSD 00125 PARK CREEK CDD 7,266.94						
642 10/1/2022 9/30/2023 FNSD 00125 PARK CREEK CDD 7,266.94						
642 10/1/2022 9/30/2023 FNSD 00065 PARK PLACE CDD 10,873.06						
	642	10/1/2022	9/30/2023	FNSD 00065	PARK PLACE CDD	10,873.06

<u>CHECK REQUEST FORM</u> <u>Mirabella</u>

Date:	11/6/2023
Invoice#:	10312023-2
Vendor#:	V00066
Vendor Name:	Mirabella
Pay From:	Truist Acct# 2062
Description:	Series 2015 - FY 23 Tax Dist. ID 642 excess fees
Code to:	203.103200.1000
Amount:	\$187.56
Requested By:	11/6/2023 Teresa Farlow

MIRABELLA CDD DISTRICT CHECK REQUEST

Today's Date	10/31/2023
Check Amount	<u>\$187.56</u>
Payable To	Mirabella CDD
Check Description	Series 2015 - FY 23 Tax Dist. ID 642/excedss fees
Special Instructions	Do not mail. Please give to Eric Davidson

(Please attach all supporting documentation: invoices, receipts, etc.)

Eric

Authorization

DM		
Fund	001	
G/L	<u>20702</u>	
Object Co	e	
Chk	#Date	

TAX REVENUE RECEIPTS AND TRANSFER SCHEDULE FISCAL YEAR 2023, TAX YEAR 2022

ű,

	Dollar Amounts	Fiscal Year 2023 F	Percentages
Net O&M	\$ 171,980.54	51.27%	0.512700
Net DS 13	\$ 140,323.20	41.83%	0.418300
Net DS 15	\$ 23,147.50	6.90%	0.069000
Net Total	335,451.24	100.00%	1.000000

		51.27%	51.27%	41.83%	41.83%	6.90%	6.90%				
Date Received	Amount Received	Raw Numbers Operations Revenue	Rounded Operations Revenue	Raw Numbers 2013 Debt Service Revenue	Rounded 2013 Debt Service Revenue	Raw Numbers 2015 Debt Service Revenue	Rounded 2015 Debt Service Revenue	Proof	Date Transferred / Distribution ID	Notes / CDD checks #	
11/3/2022	7,124.92	3,652.83	3,652.83	2,980.44	2,980.44	491.65	491.65	-	595	2730/2734	
11/16/2022	2,325.28	1,192.13	1,192.13	972.69	972.69	160.45	160.45	0.01	598	2733/2734	
11/22/2022	4,784.29	2,452.83	2,452.83	2,001.32	2,001.32	330.14	330.14	-	599	2730/2734	
11/28/2022	18,500.81	9,485.07	9,485.07	7,739.11	7,739.11	1,276.63	1,276.63	0.00	600	2758/2759	
12/6/2022	275,769.45	141,382.63	141,382.63	115,357.61	115,357.61	19,029.21	19,029.21	-	602	2756/2757	
12/13/2022	\$12,904.60	6,615.98	6,615.98	5,398.15	5,398.15	890.47	890.47	0.00	604	2763/2764	
1/5/2023	4,627.74	2,372.57	2,372.57	1,935.84	1,935.84	319.33	319.33	-	606	2778/2779	
1/23/2023	140.73	72.15	72.15	58.87	58.87	9.71	9.71	(0.00)	Int		
2/3/2023	6,929.65	3,552.72	3,552.73	2,898.75	2,898.75	478.17	478.17	-	610	2780/2783	
4/5/2023	2,373.17	1,216.69	1,216.69	992.72	992.72	163.76	163.76	-	616	2824/2823	
6/6/2023	656.88	336.77	336.77	274.78	274.78	45.33	45.33	-	624	2855/2856	
10/31/2023	2,718.09	1,393.52	1,393.52	1,137.01	1,137.01	187.56	187.56	-	642/excedss fees		
		-	-	-		-					
		-	-	-	-	-	-	-			
		-		-	-	-	-	-			
		-	-	-	-	-	-	-			
TOTAL	338,855.61	173,725.91	173,725.90	141,747.29	141,747.29	23,382.42	23,382.41	0.01		- 19	
Net Total on Roll	335,451.24		171,980.54		140,323.20		23,147.50				
Collection Surplus / (Deficit)	3,404.37		1,745.36		1,424.09		234.91				

5e:

+1



ANNUAL REPORT OF EXCESS FEES Year Ended September 30, 2023 Hillsborough County Tax Collector

Distribution ID	Period Start Date	Period End Date	Agency Code	Funding Agency	Excess Fees
642	10/1/2022		FNSD PCFGFA	FLORIDA GREEN FINANCE AUTHORITY	13,840.50
642			FNSD PCPACE	FLORIDA PACE FUNDING AGENCY	3,648.53
642			FNSD PCFRED	FLORIDA RESILIENCY AND ENERGY DISTRICT	4,970.02
642	10/1/2022		FNSD 00114	FOREST BROOKE CDD	15,236.08
642	10/1/2022	9/30/2023	FNSD 00078	GRAND HAMPTON CDD	8,937.78
642	10/1/2022		FNSD PCYGRN	GREEN CORRIDOR PROPERTY ASSESSMENT	22,120.02
642	10/1/2022		FNSD 00027	HAMMOCK WOODS SDD	141.85
642	10/1/2022		FNSD 00100	HAMMOCKS CDD	4,519.06
642	10/1/2022		FNSD 00701	HAMPTON OAKS	84.59
642	10/1/2022		FNSD 00062	HARBOR BAY CDD	47,353.68
642	10/1/2022	9/30/2023	FNSD 00073	HARBOUR ISLES CDD	9,583.30
642	10/1/2022	9/30/2023	FNSD 00110	HAWK'S POINT CDD	7,955.71
642	10/1/2022	9/30/2023	FNSD 00159	HAWKSTONE CDD	7,428.49
642	10/1/2022	9/30/2023	FNSD 00055	HERITAGE HARBOR CDD	9,627.40
642	10/1/2022	9/30/2023	FNSD 00057	HERITAGE ISLES CDD	16,140.83
642	10/1/2022	9/30/2023	FNSD 00025	HICKORY HILL SDD	317.50
642	10/1/2022	9/30/2023	FNSD 00126	HIDDEN CREEK CDD	12,827.08
642	10/1/2022	9/30/2023	FNSD 00077	HIGHLANDS CDD	24,319.04
642	10/1/2022	9/30/2023	FA410	HILLS CO TRANSIT AUTHORITY	523,263.16
642	10/1/2022	9/30/2023	FNSD 00018	HUNTER'S LAKE SDD	86.98
642	10/1/2022	9/30/2023	FNSD 00019	INDIAN HILLS-HICKORY RIDGE SDD	71.60
642	10/1/2022	9/30/2023	FNSD 00141	K-BAR II CDD	20,699.29
642	10/1/2022	9/30/2023	FNSD 00105	K-BAR RANCH CDD	13,639.86
642	10/1/2022	9/30/2023	FNSD 00081	KEYSTONE GROVE LAKES SDD	37.39
642	10/1/2022	9/30/2023	FNSD 00131	LA COLLINA CDD	4,323.38
642	10/1/2022	9/30/2023	FNSD 00009	LAGO VISTA SDD	390.24
642	10/1/2022	9/30/2023	FNSD 00045	LAKE BRANT SDD	30.18
642	10/1/2022		FNSD 00020	LAKE HEATHER SDD	189.47
642	10/1/2022	9/30/2023	FNSD 00026	LAKE MAGDALENE ESTATES W SDD	90.51
642	10/1/2022		FNSD 00082	LAKE MAGDALENE SDD	255.43
642	10/1/2022		FNSD 00051	LAKE ST CHARLES CDD	9,807.38
642	10/1/2022		FNSD 00072	LAKE STRAWBERRY SDD	119.06
642	10/1/2022	9/30/2023		LIBRARY-SERVICE	577,165.53
642	10/1/2022	-,,	FNSD 00069	LIVE OAK 1 CDD	7,140.55
642	10/1/2022		FNSD 00070	LIVE OAK 2 CDD	6,512.96
642	10/1/2022		FNSD 00021	LOGAN GATE VILLAGE SDD	1,005.04
642	10/1/2022		FNSD 00155	LYNWOOD CDD	5,590.28
642	10/1/2022		FNSD 00118	MAGNOLIA PARK CDD	5,689.68
642	10/1/2022		FNSD 00165	MANGROVE POINT AND MANGROVE MANOR CDI	3,413.44
642	10/1/2022		FNSD 00091	MIRA LAGO WEST CDD	3,588.57
642	10/1/2022	9/30/2023			2,718.09
642	10/1/2022		FNSD 00098		735.15
642	10/1/2022		FNSD 00007		404.43
642	10/1/2022		FNSD 00157		8,678.93
642	10/1/2022		FNSD 00030		289.99
642	10/1/2022		FNSD 00005 FNSD 00137	NORTHDALE SDD OAKS AT SHADY CREEK CDD	3,193.15
642	10/1/2022 10/1/2022		FNSD 00137 FNSD 00046	PALM BAY CDD	5,820.81
642 642	10/1/2022		FNSD 00046	PALM BAT COD	1,658.15 8,682.01
642	10/1/2022		FNSD 00087	PANTHER TRACE CDD	13,999.38
642	10/1/2022		FNSD 00078	PANTHER TRACE II CDD	12,927.35
642	10/1/2022	9/30/2023		PARK BONDS - UNINCORPORATED	20,921.30
642	10/1/2022		FNSD 00125	PARK CREEK CDD	7,266.94
642	10/1/2022		FNSD 00065	PARK PLACE CDD	10,873.06
042	101 11 2022	5, 50, 2025			20,070.00

<u>CHECK REQUEST FORM</u> <u>Mirabella</u>

Date:	11/17/2023
Invoice#:	11172023-1
Vendor#:	V00066
Vendor Name:	Mirabella
Pay From:	Truist Acct# 2062
Description:	Series 2013 - FY 24 Tax Dist. ID 646
Code to:	202.103200.1000
Amount:	\$4,125.77
Requested By:	11/17/2023 Teresa Farlow

MIRABELLA CDD DISTRICT CHECK REQUEST

Today's Date	11/17/2023
Payable To	Mirabella CDD
Check Amount	<u>\$4,125.77</u>
Check Description	Series 2013 - FY 24 Tax Dist. ID 646
Check Amount	<u>5080,58</u>
Check Description	Series 2015 - FY 24 Tax Dist. ID 646
Special Instructions	Do not mail. Please give to Eric Davidson

(Please attach all supporting documentation: invoices, receipts, etc.)

Eric

Authorization

DM			
Fund		001	
G/L		20702	
Object C	ode		
Chk	#	Date	

TAX REVENUE RECEIPTS AND TRANSFER SCHEDULE

FISCAL YEAR 2024, TAX YEAR 2023

	Dollar Amounts	Fiscal Year 2024 P	ercentages
Net O&M	\$ 242,480.29	59.73%	0.597300
Net DS 13	\$ 140,323.20	34.57%	0.345700
Net DS 15	\$ 23,147.50	5.70%	0.057000
Net Total	405,950.99	100.00%	1.000000

		59.73%	59.73%	34.57%	34.57%	5.70%	5.70%			1
Date Received	Amount Received	Raw Numbers Operations Revenue	Rounded Operations Revenue	Raw Numbers 2013 Debt Service Revenue	Rounded 2013 Debt Service Revenue	Raw Numbers 2015 Debt Service Revenue	Rounded 2015 Debt Service Revenue	Proof	Date Transferred / Distribution ID	Notes / CDD checks #
11/17/2023	11,935.73	7,129.38	7,129.38	4,125.77	4,125.77	680.58	680.58	(0.00)	646	
		-	-	-	_	-	-	-		
		-	-	-	-	-	-	-		
		-	-	-	-	-	-	-		
		-	-	-	-	-	-	-		
		-	-	-	-	-	-	-		
			-	-	-		-	*		
		-	-	-	-	-	-	-		
		-	-	-	-	-	-	-		
		-	-	-	-	-	-	-		
		-	-	-	-	-	-	-		
		-	-	-	-	-		-		
		-	-	-	-	-	-	-		
			-			-	-	-		
		-	-	-	-	-	-	-		
		-	-	-	-	-	-	-		
		-	-	-	-	-	-	-		
TOTAL	11,935.73	7,129.38	7,129.38	4,125.77	4,125.77	680.58	680.58	(0.00)		
Net Total on Roll	405,950.99		242,480.29		140,323.20		23,147.50			
Collection Surplus / (Deficit)	(394,015.26)		(235,350.91)		(136,197.43)		(22,466.92)			

Hillsborough County Tax Collector - Distribution by Agency - CURRENT YEAR - for 11-01-2023 to 11-10-2023 dated 11-17-2023 - Run 11/16/2023 10:40AM

Distribution Category	Distribution ID	Act System Num	Funding Agency	Tax	Fees	Penalty	Interest	Discount	Allocated	Commission	Distributed Amt
Real Estate Installment	646	DD0099	BELMONT CDD	1,201.89	0.00	0.00	0.00	-18.03	1,183,86	23.68	1,160.18
Real Estate Current, Real Estate installment	646	DD0099	BELMONT CDD	69,945.78	0.00	0.00	0.00	-2,767.85	67,178.93	1,343.57	65,835.36
Real Estate Current	646	DD0100	HAMMOCKS CDD	48,114.45	0.00	0.00	0.00	-1,924.53	46,189.92	923.80	45,266.12
Real Estate Current	646	DD0101	BAHIA LAKES CDD	21,140.81	0.00	0.00	0.00	-845.62	20,295.19	405.90	19,889.29
Real Estate Current	646	DD0103	MIRABELLA CDD	12,686.80	0.00	0.00	0.00	-507.48	12,179.32	243.5 <mark>9</mark>	11,935.73
Real Estate Current	646	DD0105	K-BAR RANCH CDD	116,340.41	0,00	0.00	0.00	-4,653.62	111,686.79	2,233.74	109,453.05
Real Estate Current	646	DD0106	EASTON PARK CDD	88,479.41	0.00	0.00	0.00	-3,539.16	84,940.25	1,698.81	83,241.44
Real Estate Current	646	DD0107	THE HEIGHTS CDD	65,081.46	0.00	0.00	0.00	-2,603.26	62,478.20	1,249.56	61,228.64
Real Estate Current	646	DD0108	WATERLEAF CDD	98,195.73	0.00	0.00	0.00	-3,927.76	94,267.97	1,885.36	92,382.61
Real Estate Current	646	DD0110	HAWK'S POINT CDD	13,436 71	0.00	0 00	0.00	-537 46	12,899.25	257.98	12,641 27
Real Estate Installment	646	DD0110	HAWK'S POINT CDD	304.02	0.00	0.00	0.00	-13.68	290.34	5.81	284.53
teal Estate Current, Real Estate Installment	646	DD0110	HAWK'S POINT CDD	13,740.73	0.00	0,00	0.00	-551.14	13,189.59	263.79	12,925.80
teal Estate Current	646	DD0112	CHANNING PARK CDD	12,201.88	0.00	0,00	0,00	-488.06	11,713.82	234.28	11,479.54
teal Estate Current	646	DD0114	FOREST BROOKE CDD	55,434.60	0.00	0.00	0.00	-2,217.36	53,217.24	1,064.34	52,152.90
teal Estate Current	646	DD0115	SPRING LAKE CDD	83,152.52	0.00	0.00	0.00	-3,326.12	79,826.40	1,596.53	76,229.87
teal Estate Current	646	DD0116	WATERSET NORTH COD	181,279.87	0.00	0:00	0.00	-7,251.16	174,028.71	3,480.58	170,548.13
eal Estate Current	646	DD0118	MAGNOLIA PARK CDD	32,230.93	0.00	0.00	0.00	-1,289.27	30,941.66	618.83	30,322.83
eal Estate Current	646	DD0119	TRIPLE CREEK CDD	162,115.97	0.00	0.00	0.00	-6,484.63	155,631,34	3,112.63	152,518.71
eal Estate Current	646	DD0124	FISHHAWK IV CDD	192,814.93	0.00	0.00	0.00	-7,712.47	185,102,46	3,702.05	181,400.41
eal Estate Current	646	DD0125	PARK CREEK CDD	30,915.34	0.00	0.00	0.00	-1,236.61	29,678.73	593.58	29,085.15
eal Estate Current	646	DD0126	HIDDEN CREEK COD	60,962.06	0.00	0.00	0.00	-2,438.55	58,523.51	1,170.47	57,353,04
eal Estate Installment	646	DD0126	HIDDEN CREEK COD	609.67	0.00	0.00	0.00	-21.50	588.17	11.76	576.41

12

<u>CHECK REQUEST FORM</u> <u>Mirabella</u>

Date:	11/17/2023
Invoice#:	11172023-2
Vendor#:	V00066
Vendor Name:	Mirabella
Pay From:	Truist Acct# 2062
Description:	Series 2015 - FY 24 Tax Dist. ID 646
Code to:	203.103200.1000
Amount:	\$680.58
Requested By:	11/17/2023 Teresa Farlow

MIRABELLA CDD DISTRICT CHECK REQUEST

Today's Date

Payable To

11/17/2023

Mirabella CDD

Check Amount

Check Description

.

<u>\$4,125.77</u> Series 2010 - FY 24 Tax Dist. ID 646 <u>\$680.58</u>

Check Description

Check Amount

Special Instructions

Do not mail. Please give to Eric Davidson

Series 2015 - FY 24 Tax Dist. ID 646

(Please attach all supporting documentation: invoices, receipts, etc.)

Eric

Authorization

DM	
Fund	001
G/L	<u>20702</u>
Object Code	
Chk #	Date

TAX REVENUE RECEIPTS AND TRANSFER SCHEDULE

FISCAL YEAR 2024, TAX YEAR 2023

	Dollar Amounts	Fiscal Year 2024 Percentages					
Net O&M	\$ 242,480.29	59.73%	0.597300				
Net DS 13	\$ 140,323.20	34.57%	0.345700				
Net DS 15	\$ 23,147.50	5.70%	0.057000				
Net Total	405,950.99	100.00%	1.000000				

		59.73%	59.73%	34.57%	34.57%	5.70%	5.70%	_		
Date Received	Amount Received	Raw Numbers Operations Revenue	Rounded Operations Revenue	Raw Numbers 2013 Debt Service Revenue	Rounded 2013 Debt Service Revenue	Raw Numbers 2015 Debt Service Revenue	Rounded 2015 Debt Service Revenue	Proof	Date Transferred / Distribution ID	Notes / CDD checks #
11/17/2023	11,935.73	7,129.38	7,129.38	4,125.77	4,125.77	680.58	680.58	(0.00)	646	
		-	-	-	-	-	-	-		
		-	-	-	-	-	-	-		
		-	_	-		-		-		
		-	-	-	-	-		-		
		-	-	-	-	-	-	-		
		-	-	-	-	-	-	-		
		-	-	-	-	-	-	-		
		-	-	-	-	-	-			
			-		-	-	-	-	· · · · · · · · · · · · · · · · · · ·	
		-	-	-	-	-	······	-		
		-	-	-	-		-	-		
		-	-		-					
		-	-		-	-	-			
		-	-	-	-	-	-	-		
		-	•		-		-	-		
		-	-	· ·	-	•	-	-		
TOTAL	11,935.73	7,129.38	7,129.38	4,125.77	4,125.77	680.58	680.58	(0.00)	2	
Net Total on Roll	405,950.99		242,480.29		140,323.20		23,147.50			
Collection Surplus / (Deficit)	(394,015.26)		(235,350.91)		(136,197.43)		(22,466.92)			

Hillsborough County Tax Collector - Distribution by Agency - CURRENT YEAR - for 11-01-2023 to 11-10-2023 dated 11-17-2023 - Run 11/16/2023 10:40AM

Distribution Calegory	Distribution ID	Act System Num	Funding Agency	Tax	Fees	Penalty	interest	Discount	Atlocated	Commission	Distributed Arnt
Real Estate Installment	646	DD0099	BELMONT COD	1,201.89	0,00	0.00	0.00	-18.03	1, 183.86	23.68	1,160.18
Real Estate Current, Real Estate	645	000099	BELMONT CDD	69,946.78	0.00	0.00	0.00	-2,767.85	67,178.93	1,343.57	65,835.36
Real Estate Current	646	DD0100	HAMMOCKS CDD	48,114.45	0.00	0.00	0.00	-1,924.53	46,189.92	923.80	45,266.12
Real Estate Current	646	0D0101	BAHIA LAKES COD	21,140.81	0.00	0.00	0.00	-845.62	20,295.19	405:90	19,889.29
Real Estate Current	646	DD0103	MIRABELLA COD	12,686.80	0.00	0.00	0,00	-507.48	12,179.32	243.59	11,935.73
Real Estate Current	646	DD0105	K-BAR RANCH CDD	116,340.41	0.00	0.00	0,00	-4,653.62	111,686.79	2,233.74	109,453.05
Real Estate Current	646	DD0106	EASTON PARK CDD	88,479.41	0.00	0.00	0.00	-3,539.16	84,940.25	1,698.81	83,241.44
Real Estate Current	646	DD0107	THE HEIGHTS COD	65,081.46	0.00	0;00	0.00	-2,603.26	62,478.20	1,249.56	61,228.64
Real Estate Current	646	DD0108	WATERLEAF CDD	98,195.73	0.00	0,00	0.00	-3,927.76	94,267.97	1,885.36	92,382.61
Real Estate Current	646	DD0110	HAWK'S POINT COD	13,436.71	0:00	0.00	0.00	-537.46	12,899.25	257,98	12,641.27
Real Estate Installment	646	DD0110	HAWK'S POINT CDD	304.02	0.00	0.00	0.00	-13.68	290.34	5,81	284,53
Real Estate Current, Real Estate Installment	646	0D0110	HAWK'S POINT CDD	13,740.73	0.00	0.00	0.00	-551.14	13,189.59	263.79	12,925.80
Real Estate Current	646	DD0112	CHANNING PARK CDD	12,201.88	0.00	0.00	0.00	-488.06	11,713.82	234.26	11,479.54
leal Estate Current	646	DD0114	FOREST BROOKE CDD	55,434.60	0.00	0.00	0.00	-2,217.36	53,217.24	1,084.34	52,152.90
eal Estate Current	646	DD0115	SPRING LAKE CDD	83,152.52	0.00	0.00	0.00	-3,326.12	79,826.40	1,596.53	76,229.87
eal Estate Current	640	DD0116	WATERSET NORTH CDD	181,279.87	0.00	0.00	0.00	-7,251.16	174,028,71	3,480.58	170,548.13
leal Estate Current	646	DD0118	MAGNOLIA PARK CDD	32,230.93	0.00	0.00	0.00	-1,289,27	30,941.66	618.83	30,322.83
teal Estate Current	646	DD0119	TRIPLE CREEK CDD	162,115.97	0.00	0.00	0,00	-6,484.63	155,631.34	3,112.63	152,518.71
teal Estate Current	646	DD0124	FISHHAWK IV CDD	192,814.93	0.00	0.00	0.00	-7,712.47	185,102.46	3,702.05	181,400.41
eal Estate Current	646	DD0125	PARK CREEK COD	30,915.34	0.00	0.00	0,00	-1,236.61	29,678.73	593.58	29,085,15
eal Estate Current	646	DD0126	HIDDEN CREEK COD	60,962.06	0.00	0.00	0.00	-2,438.55	58,523,51	1,170.47	57,353.04
eal Estate Installment	646	DD0126	HIDDEN CREEK CDD	609.67	0.00	0.00	0.00	-21.50	588.17	11.76	576:41

2.1

12

1

聯 R100058868



2023 HILLSBOROUGH COUNTY NOTICE OF AD VALOREM *TAXES* AND NON-AD VALOREM ASSESSMENTS

Account No.: A0777881064

hillstax.org **60600**

Account Name MIRABELLA CDD 2005 PAN AM CIR STE 120 Address: TAMPA FL 33607-2529

Legal Description: MIRABELLA PHASE 2B TRACT 5

Property Location: 10501 MASSIMO DR WIMAUMA 33598

Ad Valorem Taxes							
Taxing Authority	Taxing Authority Telephone		Exempt Value	Taxable Value	Millage	Tax Amount	
COUNTY OPERATING	813-272-5890	33,736	0	33,736	5.7309	193.34	
ENVIRONMENTAL LAND	813-272-5890	33,736	0	33,736	0.0604	2.04	
COUNTY M.S.T.U.	813-272-5890	33,736	0	33,736	4.3745	147.58	
LIBRARY-SERVICE	813-273-3660	33,736	0	33,736	0.5583	18.83	
PARK BONDS - UNINCORPORATED	813-272-5890	33,736	0	33,736	0.0259	0.87	
SCHOOL - LOCAL	813-272-4064	42,642	0	42,642	2.2480	95.86	
SCHOOL - STATE	813-272-4064	42,642	0	42,642	3.1520	134.41	
PORT AUTHORITY	813-905-5132	33,736	0	33,736	0.0770	2.60	
HILLS CO TRANSIT AUTHORITY	813-384-6583	33,736	0	33,736	0.5000	16.87	
CHILDRENS BOARD	813-229-2884	33,736	0	33,736	0.4589	15.48	
WATER MANAGEMENT	352-796-7211	33,736	0	33,736	0.2043	6.89	
	Ν	Total Millage: 17.39 Ion-Ad Valorem Ta		tal Ad Valorem Ta	xes: \$634.7	7	
Taxing Authority		Telepho			Tax Amoun	t	
		954-603-003		0.00			
MIRABELLA CDD STORMWATER MANAGEMENT	813-635-540				0.00		
	Total Non-Ad Valorem Assessments: \$0.00 Combined Taxes & Assessments: \$634.77						

 Ψ Detach below portion and return it with your payment. Ψ

Account No.: A0	777881064	Tax District	:: U Escrow:	Assessed Value: 33,736	Exemptions:
ONLY PAY ONI Postmarks not accepted			SAVE A STAMP & PAY ONLINE!		Received
Nov. 30, 2023	\$609.38	6.0.40	SCAN QR CODE		
Dec. 31, 2023	\$615.73		WITH SMARTPHONE		NOV 0 2 2023
Jan. 31, 2024	\$622.07	回於思想完			
Feb. 29, 2024	\$628.42				
Mar. 31, 2024	\$634.77			MIRABELLA CDD	
				2005 PAN AM CIR STE 1	20

Remember to write your account number on your check. Make checks payable in US funds to: Nancy C. Millan, Tax Collector PO Box 30012 Tampa FL 33630-3012

TAMPA FL 33607-2529

Straley Robin Vericker

Tampa, FL 33606 Telephone (813) 223-9400 Federal Tax Id. - 20-1778458

Mirabella CDD	November 07	, 2023
c/o Inframark	Client:	001295
2005 PAN AM CIRCLE, SUITE 300	Matter:	000001
TAMPA, FL 33607	Invoice #:	23829
	Page:	1

RE: General

For Professional Services Rendered Through October 15, 2023

SERVICES

Date	Person	Description of Services	Hours	Amount
9/25/2023	LB	REVIEW STATUS OF AUDIT FOR FISCAL YEAR ENDED SEPTEMBER 30, 2022.	0.2	\$35.00
10/6/2023	КСН	REVIEW PROPOSAL FROM SIGNAL 88; PREPARE STANDARD AGREEMENT FOR SECURITY SERVICES WITH SIGNAL 88.	1.5	\$457.50
		Total Professional Services	1.7	\$492.50
		Total Services	\$492.50	
		Total Disbursements	\$0.00	
		Total Current Charges		\$492.50
		Previous Balance		\$159.00
		Less Payments		(\$159.00)
		PAY THIS AMOUNT		\$492.50

INVOICE

Mailing Address PO Box 3553 Apollo Beach, FL 33572 southshorelandscapeandlawn@gmail.com 813-376-6110 www.southshorelandscapeandlawn.com



Mirabella

Bill to Mirabella

Invoice d	etails
-----------	--------

Invoice no.: 73424 Terms: Net 30 Invoice date: 11/27/2023

#	Product or service	SKU	Qty	Rate	Amount
1.	Irrigation Maintenance and Repair Repairs for November's irrigation audit.			\$0.00	\$0.00
2.	Materials Rain Bird nozzle		3	\$1.66	\$4.98
3.	Materials drip fittings		2	\$0.67	\$1.34
4.	Materials 6" pop up spray head		1	\$8.94	\$8.94
5.	Labor		2	\$85.00	\$170.00
		T	otal		\$185.26

Note to customer

Thank you for your business!

Summary of Operations and Maintenance Invoices

Vendor	Invoice/Account Number	Amount	Vendor Total	Comments/Description
Monthly Contract				
CHARTER COMMUNICATIONS	0623 110623 ACH-R	\$144.98		INTERNET SERVICE - 11/06/23-12/05/23
CHARTER COMMUNICATIONS	0623 120623 ACH	\$119.98	\$264.96	INTERNET SERVICE - 12/06/23-01/05/24
INFRAMARK LLC	105784	\$17.79		DISRICT SERVICES NOVEMBER 2023
INFRAMARK LLC	107120	\$2,828.88	\$2,846.67	DISRICT INVOICE DECEMBER 2023
JNJ CLEANING SERVICES LLC	0314	\$640.00		AMENITY CLEANING - DECEMBER 2023
SOLITUDE LAKE MANAGEMENT, LLC	PSI032164	\$220.39		LAKE MAINT DECEMBER 2023
SOUTH SHORE LANDSCAPE & LAWN	73455	\$1,849.05		LANDSCAPE MAINT DECEMBER 2023
Monthly Contract Subtotal		\$5,821.07		
Variable Contract				
GAIL REESE	GR 120723	\$200.00		SUPERVISOR FEE - 12/07/23
MERCEDES JERESSA HARRISON	MH 120723	\$200.00		SUPERVISOR FEE - 12/07/23
MICHAEL PANNULLO	MP 120723	\$200.00		SUPERVISOR FEE - 12/07/23
MINDY ROBYN JACOBSON	MJ 120723	\$200.00		SUPERVISOR FEE - 12/07/23
TRIVIA M. KIMBROUGH	TK 120723	\$200.00		SUPERVISOR FEE - 12/07/23
Variable Contract Subtotal		\$1,000.00		
Utilities				
BOCC	8155 121223 ACH	\$104.67		WATER SERVICE - 11/08/23-12/11/23
TECO	8973 121523 ACH	\$75.78		ELECTRICITY SERVICE - 11/09/23-12/11/23
TECO	9179 121523 ACH	\$1,482.56		ELECTRICITY SERVICE - 11/09/23-12/11/23
TECO	9344 121523 ACH	\$765.87		ELECTRICITY SERVICE - 11/09/23-12/11/23
TECO	9526 121523 ACH	\$827.59	\$3,151.80	ELECTRICITY SERVICE - 11/09/23-12/11/23
Utilities Subtotal		\$3,256.47		
Regular Services				
HOWIES PLUMBING INC.	34776658	\$297.00		PLUMBING SERVICES
MIRABELLA CDD	12052023-2	\$974.66		SERIES 2015 FY24 TAX DIST ID 649
MIRABELLA CDD	12072023-01	\$124,578.69		SERIES 2013 FY24 TAX DIST ID 651
MIRABELLA CDD	12072023-02	\$20,550.31		SERIES 2015 FY24 TAX DIST ID 651
MIRABELLA CDD	12152023-02	\$802.21		SERIES 2015 FY24 TAX DIST ID 652
MIRABELLA CDD	12152023-03	\$4,863.09	\$151,768.96	SERIES 2013 FY24 TAX DIST ID 652
SOUTH SHORE LANDSCAPE & LAWN	73249	\$371.72		IRRIGATION MAINT. & PARTS
STRALEY ROBIN VERICKER	23896	\$638.50		GENERAL CONSULTING - PROFESSIONAL SERVICES THRU - 12/08/23
Regular Services Subtotal		\$153,076.18		

Summary of Operations and Maintenance Invoices

Vendor	Invoice/Account Number	Amount	Vendor Total	Comments/Description
Additional Services				
ZEBRA CLEANING TEAM	6729	\$165.50		CHEMICAL PUMP
Additional Services Subtotal		\$165.50		
TOTAL		\$163,319.22		

Approved (with any necessary revisions noted):

Signature:

Title (Check one):

[] Chariman [] Vice Chariman [] Assistant Secretary

Auto Pay Notice



November 6, 2023 Invoice Number: Account Number: Security Code: Service At:

2504811110623 8337 12 029 2504811 3706 14306 ROMEO BLVD WIMAUMA FL 33598-0016

Contact Us

Visit us at SpectrumBusiness.net Or, call us at 855-252-0675

Sum	mary Service from 11/06/23 through 12 details on following pages	/05/23
Previo	us Balance	119.98
Payme	ents Received -Thank You!	-239.96
Adjust	tments	144.98
	ning Balance	\$25.00
Spectr	rum Business™ Internet	119.98
Curre	ent Charges	\$119.98
YOUF	R AUTO PAY WILL BE PROCESSED 11/2	23/23
Total D	Due by Auto Pay	\$144.98

NEWS AND INFORMATION

Spectrum Business is made to work for your business, and Spectrum Business Connect is the all-in-one cloud-based communication system made to connect you with your employees, vendors, and customers. To learn about how Spectrum Business Connect can benefit your business and how you can get a FREE mobile unlimited line for 1 year, call 1-833-921-2373 today!

Spectrum Business TV packages are made to entertain! Call 1-833-772-0255 to speak with a business specialist and pick the best TV package for your business!



Thank you for choosing Spectrum Business.

We appreciate your prompt payment and value you as a customer.

Auto Pay. Thank you for signing up for auto pay. Please note your payment may be drafted and posted to your Spectrum Business account the day after your transaction is scheduled to be processed by your bank.



Received

NOV 1 0 2023

November 6, 2023

Mirabella CDD

Invoice Number: Service At:

2504811110623 Account Number: 8337 12 029 2504811 14306 ROMEO BLVD WIMAUMA FL 33598-0016

Total Due by Auto Pay

\$144.98

Mirabella CDD 2005 PAN AM CIR STE 300

TAMPA FL 33607-6008

4145 S. FALKENBURG RD RIVERVIEW FL 33578-8652

8337 1200 NO RP 06 11072023 NNNNNNN 01 002987 0014

CHARTER COMMUNICATIONS PO BOX 7186 PASADENA CA 91109-7186 _┫┍┚┚┚┚╝_┫┨┙<mark>╞</mark>┨┙╒<mark>┙┙</mark>┍┑┚┚╻┥╸┨╻[╡]┛╵╗╸┚┥<mark>╻</mark>┛┚╻┥<mark>┙</mark>╝╕╺┍╸┚╵╽╻╕╵

833712029250481100144980

Page 2 of 6

November 6, 2023

Invoice Number: Account Number: Security Code: Mirabella CDD 2504811110623 8337 12 029 2504811 **3706**

Charge Details

9		
Previous Balance		119.98
EFT Payment	10/23	-119.98
One-time EFT Payment	11/06	-119.98

Payments received after 11/06/23 will appear on your next bill.

Adjustments		
Rc380973788-eft_retu	10/24	119.98
Rc380973788-eft_retu	10/27	25.00
Adjustments Total		\$144.98

Remaining Balance

Service from 11/06/23 through 12/05/23

Spectrum Business™ Internet	
Spectrum Business	129.99
Internet	
Promotional Discount	-30.00
Spectrum WiFi	0.00
Web Hosting	0.00
Security Suite	0.00
Domain Name	0.00
Vanity Email	0.00
Static IP 1	19.99
	\$119.98
Spectrum Business™ Internet Total	\$119.98
Current Charges	\$119.98
Total Due by Auto Pay	\$144.98
	_

Billing Information



Agenda Page 61

Contact Us

Visit us at SpectrumBusiness.net

Or, call us at 855-252-0675

8337 1200 NO RP 06 11072023 NNNNNNN 01 002987 0014

Tax and Fees - This statement reflects the current taxes and fees for your area (including sales, excise, user taxes, etc.). These taxes and fees may change without notice. Visit spectrum.net/taxesandfees for more information.

Spectrum Terms and Conditions of Service – In accordance with the Spectrum Business Services Agreement, Spectrum services are billed on a monthly basis. Spectrum does not provide credits for monthly subscription services that are cancelled prior to the end of the current billing month.

Terms & Conditions - Spectrum's detailed standard terms and conditions for service are located at spectrum.com/policies.

Notice - Nonpayment of any portion of your cable television, high-speed data, and/or Digital Phone service could result in disconnection of any of your Spectrum provided services.

Authorization to Convert your Check to an Electronic Funds Transfer Debit - If your check is returned, you expressly authorize your bank account to be electronically debited for the amount of the check plus any applicable fees. The use of a check for payment is your acknowledgment and acceptance of this policy and its terms and conditions.

Billing Practices - Spectrum Business mails monthly, itemized invoices for all monthly services in advance. A full payment is required on or before the due date indicated on this invoice. Payments made after the indicated due date may result in a late payment processing charge. Failure to pay could result in the disconnection of all your Spectrum Business service(s). Disconnection of Business Voice service may also result in the loss of your phone number.

Changing Business Locations - Please contact Spectrum Business before moving your Business Voice modem to a new address. To establish service at your new location or return equipment, please contact Spectrum Business at least twenty-one (21) business days prior to your move.

Past Due Fee / Late Fee Reminder - A late fee will be assessed for past due charges for service.

Continued on the next page

Local Spectrum Store: 12970 S US Hwy 301, Suite 105, Riverview FL 33579 Store Hours: Mon thru Sat - 10:00am to 8:00pm; Sun - 12:00pm to 5:00pm

\$25.00

Local Spectrum Store: 872 Brandon Town Center Mall, Brandon FL 33511 Store Hours: Mon thru Sat - 10:00am to 8:00pm and Sun - 12:00pm to 5:00pm



For questions or concerns, please call 1-866-519-1263.







December 6, 2023 Invoice Number: Account Number: Security Code: Service At:

2504811120623 8337 12 029 2504811 3706 14306 ROMEO BLVD WIMAUMA FL 33598-0016

Contact Us

Visit us at SpectrumBusiness.net Or, call us at 855-252-0675

	Summary	Service from 12/06/23 through 01/05/24 details on following pages	1
	Previous Bala	nce	144.98
Payments Received -Thank You!		-144.98	
Remaining Balance		\$0.00	
Spectrum Business™ Internet		119.98	
Current Charges		\$119.98	
_	YOUR AUTO PAY WILL BE PROCESSED 12/23/23		
	Total Due by	Auto Pay	\$119.98

Auto Pay Notice

NEWS AND INFORMATION

Spectrum Business is made to work for your business, and Spectrum Business Connect is the all-in-one cloud-based communication system made to connect you with your employees, vendors, and customers. To learn about how Spectrum Business Connect can benefit your business and how you can get a FREE mobile unlimited line for 1 year, call 1-833-921-2373 today!

Spectrum Business TV packages are made to entertain! Call 1-833-772-0255 to speak with a business specialist and pick the best TV package for your business!



Thank you for choosing Spectrum Business.

We appreciate your prompt payment and value you as a customer.

Auto Pay. Thank you for signing up for auto pay. Please note your payment may be drafted and posted to your Spectrum Business account the day after your transaction is scheduled to be processed by your bank.



eived DEC 1 4 2023

4145 S. FALKENBURG RD RIVERVIEW FL 33578-8652 8633 2390 NO RP 06 12072023 NNNNNNN 01 001189 0004

Mirabella CDD 2005 PAN AM CIR STE 300 TAMPA FL 33607-6008

December 6, 2023

Mirabella CDD

Invoice Number: Service At:

2504811120623 Account Number: 8337 12 029 2504811 14306 ROMEO BLVD WIMAUMA FL 33598-0016

Total Due by Auto Pay

\$119.98

╎╎╢╬╗┍╍┨╕╠╢╗╏┍╍╗┥╕┲╗┍╌╸┓╸╎╻┨╣┨┖╻┟╝╵╸╨╍┚╍╻┓╕┨╫╻╢╌╍┱┠╴

CHARTER COMMUNICATIONS PO BOX 7186 PASADENA CA 91109-7186 Page 2 of 4

```
December 6, 2023
```

Mirabella CDDInvoice Number:2504811120623Account Number:8337 12 029 2504811Security Code:**3706**

Charge Details

Charge Detans		
Previous Balance		144.98
EFT Payment	11/23	-144.98
Remaining Balance		\$0.00

Payments received after 12/06/23 will appear on your next bill.

Service from 12/06/23 through 01/05/24

Spectrum Business™ Internet	
Spectrum Business Internet	129.99
Promotional Discount	-30.00
Spectrum WiFi	0.00
Web Hosting	0.00
Security Suite	0.00
Domain Name	0.00
Vanity Email	0.00
Static IP 1	19.99
	\$119.98
Spectrum Business™ Internet Total	\$119.98
Current Charges	\$119.98
Total Due by Auto Pay	\$119.98

Billing Information

Tax and Fees - This statement reflects the current taxes and fees for your area (including sales, excise, user taxes, etc.). These taxes and fees may change without notice. Visit spectrum.net/taxesandfees for more information.

Spectrum Terms and Conditions of Service – In accordance with the Spectrum Business Services Agreement, Spectrum services are billed on a monthly basis. Spectrum does not provide credits for monthly subscription services that are cancelled prior to the end of the current billing month. Spectrum BUSINESS'

Contact Us

Visit us at SpectrumBusiness.net Or, call us at **855-252-0675** 8633 2390 NO RP 06 12072023 NNNNNNNN 01 001189 0004

Terms & Conditions - Spectrum's detailed standard terms and conditions for service are located at spectrum.com/policies.

Notice - Nonpayment of any portion of your cable television, high-speed data, and/or Digital Phone service could result in disconnection of any of your Spectrum provided services.

Authorization to Convert your Check to an Electronic Funds Transfer Debit - If your check is returned, you expressly authorize your bank account to be electronically debited for the amount of the check plus any applicable fees. The use of a check for payment is your acknowledgment and acceptance of this policy and its terms and conditions.

Billing Practices - Spectrum Business mails monthly, itemized invoices for all monthly services in advance. A full payment is required on or before the due date indicated on this invoice. Payments made after the indicated due date may result in a late payment processing charge. Failure to pay could result in the disconnection of all your Spectrum Business service(s). Disconnection of Business Voice service may also result in the loss of your phone number.

Changing Business Locations - Please contact Spectrum Business before moving your Business Voice modem to a new address. To establish service at your new location or return equipment, please contact Spectrum Business at least twenty-one (21) business days prior to your move.

Past Due Fee / Late Fee Reminder - A late fee will be assessed for past due charges for service.

Complaint Procedures: If you disagree with your charges, you need to register a complaint no later than 60 days after the due date on your bill statement.

Local Spectrum Store: 12970 S US Hwy 301, Suite 105, Riverview FL 33579 Store Hours: Mon thru Sat - 10:00am to 8:00pm; Sun - 12:00pm to 5:00pm

Local Spectrum Store: 872 Brandon Town Center Mall, Brandon FL 33511 Store Hours: Mon thru Sat - 10:00am to 8:00pm and Sun - 12:00pm to 5:00pm



For questions or concerns, please call 1-866-519-1263.





Agenda Page 64

INVOICE



2002 West Grand Parkway North Suite 100

Services provided for the Month of: November 2023

DESCRIPTION	QTY	UOM	RATE MARK	CUP AMOUNT
B/W Copies	64	Ea	0.15	9.60
Postage	13	Ea	0.63	8.19
Subtotal				17.79

Subtotal	\$17.79
Тах	\$0.00
Total Due	\$17.79

Remit To : Inframark LLC, PO BOX 733778, Dallas, Texas, 75373-3778

To pay by Credit Card, please contact us at 281-578-4299, 9:00am - 5:30pm EST, Monday – Friday. A surcharge fee may apply.

To pay via ACH or Wire, please refer to our banking information below: Account Name: INFRAMARK, LLC ACH - Bank Routing Number: 111000614 / Account Number: 912593196 Wire - Bank Routing Number: 021000021 / SWIFT Code: CHASUS33 / Account Number: 912593196

Please include the Customer ID and the Invoice Number on your form of payment.

Agenda Page 65

INVOICE



2002 West Grand Parkway North

vest Grand Parkway North 100 "X 77449
BILL TO
CDD Am Cir Ste 300
_ 33607-6008 ates

Services provided for the Month of: December 2023

DESCRIPTION	QTY	UOM	RATE	MARKUP	AMOUNT
B/W Copies	31	Ea	0.15		4.65
Postage	12	Ea	0.63		7.56
Website Maintenance / Admin	1	Ea	150.00		150.00
Dissemination Services	1	Ea	416.67		416.67
District Management	1	Ea	2,250.00		2,250.00
Subtotal					2,828.88

Subtotal	\$2,828.88
Тах	\$0.00
Total Due	\$2,828.88

Remit To : Inframark LLC, PO BOX 733778, Dallas, Texas, 75373-3778

To pay by Credit Card, please contact us at 281-578-4299, 9:00am - 5:30pm EST, Monday - Friday. A surcharge fee may apply.

To pay via ACH or Wire, please refer to our banking information below: Account Name: INFRAMARK, LLC ACH - Bank Routing Number: 111000614 / Account Number: 912593196 Wire - Bank Routing Number: 021000021 / SWIFT Code: CHASUS33 / Account Number: 912593196

Please include the Customer ID and the Invoice Number on your form of payment.

INVOICE

JNJ Amenity Services LLC 7804 davie ray dr Zephyrhills, FL 33540 services@jnjcleanservices.com +1 (813) 781-8999



Mirabella CDD c/o Inframark

Bill to

Mirabella CDD c/o Inframark 2005 Pan Am Circle Suite 300 Tampa, FL 33607

Invoice details

Invoice no.: 0314 Invoice date: 12/27/2023 Due date: 01/15/2024

#	Date	Product or service	SKU	Qty	Rate	Amount
1.		Restrooms		2	\$150.00	\$300.00
		Clean and sanitize 2 restrooms. Sweep and/or mop floo Toilet gels, urinal screens and/or air fragrances provide		paper towels	s, soap, and tra	ash bags.
2.		Trash		3	\$30.00	\$90.00
		Remove and replace 3 large trash bags.				
3.		Pool Deck			\$100.00	\$100.00
		Rearrange pool furniture as needed. Pick up any trash	around pool deck.			
4.		Activity room			\$150.00	\$150.00
		Vacuum as needed. Clean windows as needed.				
	Ways to p	ay	Total			\$640.00

Note to customer

Amenity cleaning services at Mirabella CDD - Dec 2023.

Pay invoice



Please Remit Payment to:

Solitude Lake Management, LLC	Page: 1
1320 Brookwood Drive Suite H	Invoice Number: PSI032164
Little Rock, AR 72202	Invoice Date: 12/1/2023
Phone #: (888) 480-5253	
Fax #: (888) 358-0088	
	Ship
Bill	To: Mirabella

Bill To:	Mirabella C/O Inframark 2005 Pan Am Circle #300 Tampa, FL 33607	C/O Inframark 2005 Pan Am Circle #300 Tampa, FL 33607

Annual Maint December Bi			1	1	220.39	220.39
ltem/Descri	ption	Unit	Order Qty	Quantity	Unit Price	Total Price
Terms	Net 30					
Due Date	12/31/2023			Our Orde	er No.	
Ship Date	12/1/2023			P.O. Date	•	12/1/2023
Ship Via				P.O. Num	ıber	
				Custome	r ID	8108

12/1/2023 - 12/31/2023 Mirabella-Lake-ALL

Amount Subject to Sales Tax	0.00	Subtotal:	220.39
Amount Exempt from Sales Tax	220.39	Invoice Discount:	0.00
		Total Sales Tax	0.00
		Payment Amount:	0.00
		Total:	220.39

INVOICE

Agenda Page 68

Mailing Address PO Box 3553 Apollo Beach, FL 33572 southshorelandscapeandlawn@gmail.com 813-376-6110 www.southshorelandscapeandlawn.com



Mirabella

Bill to Mirabella

Invoice de Invoice no Terms: Ne Invoice da	: 73455				
#	Product or service	SKU	Qty	Rate	Amount
1.	Maintenance Landscape maintenance for December.		1	\$1,795.20	\$1,795.20
2.	Fuel Surcharge			\$53.85	\$53.85
			Total	\$	61,849.05

Note to customer

Thank you for your business!

MEETING DATE: December 07, 2023 BRYAN RADUZ79 DMS Staff Signature:

GR 120723

SUPERVISORS	CHECK IF IN ATTENDANCE	STATUS	PAYMENT AMOUNT
Trivia M. Kimbrough	J,	SALARY ACCEPTED	\$200.00
Mindy Jacobson		SALARY ACCEPTED	\$200.00
Gail Reese		SALARY ACCEPTED	\$200.00
Michael Pannullo		SALARY ACCEPTED	\$200.00
Mercedes Harrison		SALARY ACCEPTED	\$200.00

MEETING DATE: December 07, 2023 BRYAN RADCEZ79 DMS Staff Signature:

MH 120723

SUPERVISORS	CHECK IF IN ATTENDANCE	STATUS	PAYMENT AMOUNT
Trivia M. Kimbrough	J,	SALARY ACCEPTED	\$200.00
Mindy Jacobson		SALARY ACCEPTED	\$200.00
Gail Reese		SALARY ACCEPTED	\$200.00
Michael Pannullo		SALARY ACCEPTED	\$200.00
Mercedes Harrison		SALARY ACCEPTED	\$200.00

MEETING DATE: December 07, 2023 23 BYAN MACZ279 MP 120723 DMS Staff Signature: 5

SUPERVISORS	CHECK IF IN ATTENDANCE	STATUS	PAYMENT AMOUNT
Trivia M. Kimbrough	J.	SALARY ACCEPTED	\$200.00
Mindy Jacobson		SALARY ACCEPTED	\$200.00
Gail Reese		SALARY ACCEPTED	\$200.00
Michael Pannullo		SALARY ACCEPTED	\$200.00
Mercedes Harrison		SALARY ACCEPTED	\$200.00

MIRABELLA CDD MEETING DATE: December 07, 2023 DMS Staff Signature: _______ KYAN MDCCZ79 MJ 120723

SUPERVISORS	CHECK IF IN ATTENDANCE	STATUS	PAYMENT AMOUNT
Trivia M. Kimbrough		SALARY ACCEPTED	\$200.00
Mindy Jacobson		SALARY ACCEPTED	\$200.00
Gail Reese		SALARY ACCEPTED	\$200.00
Michael Pannullo		SALARY ACCEPTED	\$200.00
Mercedes Harrison		SALARY ACCEPTED	\$200.00

MIRABELLA CDD

MIRABELLA CDD MEETING DATE: December 07, 2023 DMS Staff Signature: ______ KYM MDC/279 TK TK 120723

SUPERVISORS	CHECK IF IN ATTENDANCE	STATUS	PAYMENT AMOUNT
Trivia M. Kimbrough	J	SALARY ACCEPTED	\$200.00
Mindy Jacobson		SALARY ACCEPTED	\$200.00
Gail Reese		SALARY ACCEPTED	\$200.00
Michael Pannullo		SALARY ACCEPTED	\$200.00
Mercedes Harrison		SALARY ACCEPTED	\$200.00

		CUSTOMER NA MIRABELLA C			OUNT NUMBER 0712968155	BILL DATE I Agenda F 12/12/2023	DUE <u>D</u>ATE 01/02/2024
LISborough ounty Florida	Service Address	5: 14306 ROMEO E	BLVD				
METER NUMBER	PREVIOUS DATE	PREVIOUS READ	PRESENT DATE	PRESENT READ	CONSUMPTIO	N READ TYPE	METER DESCRIPTION
53136726	11/08/2023	15244	12/11/2023	15276	3200 GAL	ACTUAL	WATER

Service Address Charges	
Customer Service Charge	\$5.63
Purchase Water Pass-Thru	\$9.66
Water Base Charge	\$19.54
Water Usage Charge	\$3.07
Sewer Base Charge	\$47.28
Sewer Usage Charge	\$19.49

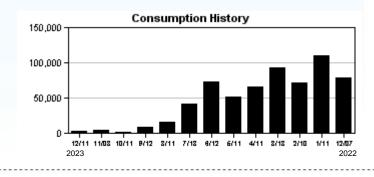
Summary of Account Charges

Previous Balance	\$109.70
Net Payments - Thank You	\$-109.70
Total Account Charges	\$104.67
AMOUNT DUE	\$104.67

Important Message

This account has ACH payment method

The Southwest Florida Water Management District (SWFWMD) has issued a Water Shortage Order effective Dec. 1, 2023, limiting lawn and landscape watering to one day per week. Find your allowable day on HCFLGov.net/WaterRestrictions or call (813) 275-7094.







ELECTRONIC PAYMENTS BY CHECK OR

Automated Payment Line: (813) 276 8526 Internet Payments: HCFLGov.net/WaterBill Additional Information: HCFLGov.net/Water



THANK YOU!

մակիլինը հայտիրին իրդիլիների վիրենիներին հայտանան

MIRABELLA CDD 2005 PAN AM CIRCLE, SUITE 300 TAMPA FL 33607-6008

430 8

DUE DATE	01/02/2024
AMOUNT DUE	\$104.67
AMOUNT PAID	



MIRABELLA COMMUNITY DEVELOPMENT MIRABELLA COMMUNITY DEVE 10705 COUNTY ROAD 672 RIVERVIEW, FL 33579-8410

Statement Dated December 15, 2023

Amount	Due:	\$75.78

Due Date: January 05, 2024 Account #: 211003638973

Your average daily kWh used was 66.67% lower than the same


Your average daily kWh used was

DO NOT PAY. Your account will be drafted on January 05, 2024

Account Summary

Payment(s) Received Since Last Statement	-\$137.5
Current Month's Charges	\$75.78

Amount not paid by due date may be assessed a late payment charge and an additional deposit.

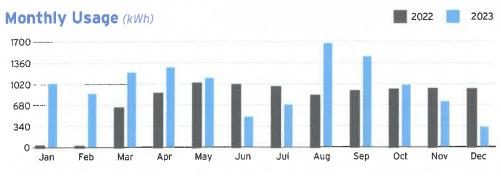


Your Energy Insight

period last year.

Scan here to view your account online.





Learn about your newly redesigned bill and get deeper insights about your usage by visiting TECOaccount.com

To ensure prompt credit, please return stub portion of this bill with your payment.

Account #: 211003638973 Due Date: January 05, 2024



drafted on January 05, 2024

Mail payment to: TECO P.O. BOX 31318 TAMPA, FL 33631-3318

See reverse side of your paystub for more ways to pay.

Go Paperless, Go Green! Visit TampaElectric.com/Paperless to enroll now.

Pay your bill online at TampaElectric.com

MIRABELLA COMMUNITY DEVELOPMENT MIRABELLA COMMUNITY DEVE 2005 PAN AM CIRCLE SUITE 300 **TAMPA, FL 33607**

ELECTRIC

APA

AN EMERA COMPANY



Service For: 10705 COUNTY ROAD 672 RIVERVIEW, FL 33579-8410

Agenda Page 76

Account #: 211003638973 Statement Date: December 15, 2023 Charges Due: January 05, 2024

Meter Read

Meter Location: SIGN-IRR

Service Period: Nov 09, 2023 - Dec 11, 2023

Rate Schedule: General Service - Non Demand

Meter Number	Read Date	Current Reading	Previous Reading	=	Total Used	Multiplier	Billing Period
1000551750	12/11/2023	29,064	28,739		325 kWh	1	33 Days

Charge Details

0000053-0000536-Page 16 of 18

Ele	ectric Service Cost		\$75.78
Flo	orida Gross Receipt Tax		\$1.89
Sto	orm Surcharge	325 kWh @ \$0.01061/kWh	\$3.45
Cle	ean Energy Transition Mechanism	325 kWh @ \$0.00427/kWh	\$1.39
Sto	orm Protection Charge	325 kWh @ \$0.00400/kWh	\$1.30
Fu	iel Charge	325 kWh @ \$0.05239/kWh	\$17.03
En	ergy Charge	325 kWh @ \$0.07990/kWh	\$25.97
Da	ily Basic Service Charge	33 days @ \$0.75000	\$24.75
	lectric Charges		

Total Current Month's Charges

\$75.78

Avg kWh Used Per Day



Important Messages

Removing Your Envelope. We've noticed that you have been paying your bill electronically lately. To help cut down on clutter and waste, we are no longer including a remittance envelope with your bill. Should you want to mail in your payment, you can request a payment envelope by calling 813-223-0800 or simply use a regular envelope and address it to TECO P.O. Box 31318, Tampa, Florida 33631-3318.

For more information about your bill and understanding your charges, please visit TampaElectric.com



Please Note: If you choose to pay your bill at a location not listed on our website or provided by Tampa Electric, you are paying someone who is not authorized to act as a payment agent at Tampa Electric. You bear the risk that this unauthorized party will relay the payment to Tampa Electric and do so in a timely fashion. Tampa Electric is not responsible for payments made to unauthorized agents, including their failure to deliver or timely deliver the payment to us. Such failures may result in late payment charges to your account or service disconnection.



MIRABELLA COMMUNITY DEVELOPMENT MIRABELLA CDD MIRABELLA CR, PH1 RIVERVIEW, FL 33579-0000

Statement Bated Deagenber 15, 2023

Amount Due:	\$1,482.56
Due Date: Jar	uary 05, 2024

Account #: 211003639179

DO NOT PAY. Your account will be drafted on January 05, 2024

Account Summary

\$1,482.56
-\$1,482.56
\$1,482.56

Amount not paid by due date may be assessed a late payment charge and an additional deposit.



Scan here to view your account online.



Learn about your newly redesigned bill and get deeper insights about your usage by visiting TECOaccount.com



To ensure prompt credit, please return stub portion of this bill with your payment.

Account #: 211003639179 Due Date: January 05, 2024



Your account will be drafted on January 05, 2024

Mail payment to: TECO P.O. BOX 31318 TAMPA, FL 33631-3318

Pay your bill online at TampaElectric.com

See reverse side of your paystub for more ways to pay.

Go Paperless, Go Green! Visit TampaElectric.com/Paperless to enroll now.

MIRABELLA COMMUNITY DEVELOPMENT MIRABELLA CDD 2005 PAN AM CIRCLE SUITE 300 TAMPA, FL 33607



Service For: MIRABELLA CR PH 1, RIVERVIEW, FL 33579-0000

Rate Schedule: Lighting Service

Service Period: Nov 09, 2023 - Dec 11, 2023

Charge Details

Electric Charges

ighting Charges		\$1,482.56
lorida Gross Receipt Tax		\$1.32
torm Surcharge	490 kWh @ \$0.00326/kWh	\$1.60
lean Energy Transition Mechanism	490 kWh @ \$0.00036/kWh	\$0,18
torm Protection Charge	490 kWh @ \$0.01466/kWh	\$7.18
ighting Fuel Charge	490 kWh @ \$0.05169/kWh	\$25.33
ighting Pole / Wire	35 Poles	\$715.05
ixture & Maintenance Charge	35 Fixtures	\$714.70
ighting Energy Charge	490 kWh @ \$0.03511/kWh	\$17.20
łq	hting Service Items LS-1 (Bright	hting Service Items LS-1 (Bright Choices) for 33 days

Total Current Month's Charges

\$1,482.56

Agenda Page 78 Page 2 of 3

Account #: 211003639179 Statement Date: December 15, 2023 Charges Due: January 05, 2024

Important Messages

Removing Your Envelope. We've noticed that you have been paying your bill electronically lately. To help cut down on clutter and waste, we are no longer including a remittance envelope with your bill. Should you want to mail in your payment, you can request a payment envelope by calling 813-223-0800 or simply use a regular envelope and address it to TECO P.O. Box 31318, Tampa, Florida 33631-3318.

Lower bills starting January 2024

The Florida Public Service Commission (PSC) approved Tampa Electric's request for 2024 rates. Effective in January, the typical residential customer's monthly energy bill will decrease by about 11 percent, or \$17.65, to \$143.48 for 1,000 kilowatt-hours (kWh) of use, down from the \$161.13 customers pay today. Commercial and industrial customers will see a decrease between 10 percent and 18 percent, depending on usage. Tampa Electric bills will be below the national average and among the lowest in Florida. Visit TampaElectric.com/ RateCommunications to learn more.

Important Rate Information for Lighting Customers

The Florida Public Service Commission (PSC) approved Tampa Electric's request for 2024 rates. Visit TampaElectric.com/ RateCommunications to review the new lighting rates, which take effect in January 2024.

For more information about your bill and understanding your charges, please visit TampaElectric.com



responsible for payments made to unauthorized agents, including their failure to deliver or timely deliver the payment to us. Such failures may result in late payment

Hearing Impaired/TTY: 7-1-1 Power Outage: 877-588-1010 Energy-Saving Programs: 813-275-3909

Please Note: If you choose to pay your bill at a location not listed on our website or provided by Tampa Electric, you are paying someone who is not authorized to act as a payment agent at Tampa Electric. You bear the risk that this unauthorized party will relay the payment to Tampa Electric and do so in a timely fashion. Tampa Electric is not

charges to your account or service disconnection.

2



MIRABELLA COMMUNITY DEVELOPMENT MIRABELLA COMMUNITY DEVE 14306 ROMEO BLVD RIVERVIEW, FL 33579-0000

Statement Date: Degenviger 15, 2023

Amount Due:	\$765.87
Due Date: la	
Due Date: Ja	nuary 05, 2024

Account #: 211003639344

00000053-0000532-Page 7 of 18

DO NOT PAY. Your account will be drafted on January 05, 2024

Account Summary

Current Service Period: November 09, 2023 - December 11, 2023		
Previous Amount Due	\$696.14	
Payment(s) Received Since Last Statement	-\$696.14	
Current Month's Charges	\$765.87	
Amount Due by January 05, 2024	\$765.87	

Amount not paid by due date may be assessed a late payment charge and an additional deposit.

Your Energy Insight



Your average daily kWh used was 17.89% higher than the same period last year.



Your average daily kWh used was 3.33% lower than it was in your previous period.



Scan here to view your account online.



Monthly Usage (kWh) 2022 2023 5300 4240 3180 2120 1060 0 Jan Feb Mar Apr May Jun Jul Aug Sep Oct Nov Dec

Learn about your newly redesigned bill and get deeper insights about your usage by visiting TECOaccount.com

To ensure prompt credit, please return stub portion of this bill with your payment.

Account #: 211003639344 Due Date: January 05, 2024



drafted on January 05, 2024

Mail payment to: TECO P.O. BOX 31318 TAMPA, FL 33631-3318

AMPA ET LET INTER LET AN EMERA COMPANY

Pay your bill online at TampaElectric.com

See reverse side of your paystub for more ways to pay.

Go Paperless, Go Green! Visit TampaElectric.com/Paperless to enroll now.

MIRABELLA COMMUNITY DEVELOPMENT MIRABELLA COMMUNITY DEVE 2005 PAN AM CIRCLE SUITE 300 **TAMPA, FL 33607**



Service For: 14306 ROMEO BLVD RIVERVIEW, FL 33579-0000

Page 2 of 4 Agenda Page 80

Account #: 211003639344 Statement Date: December 15, 2023 Charges Due: January 05, 2024

Meter Read

Service Period: Nov 09, 2023 - Dec 11, 2023 Rate Schedule: General Service - Non Demand								
Meter Number	Read Date	Current Reading		Previous Reading	=	Total Used	Multiplier	Billing Period
1000439099	12/11/2023	52		95,276		4,776 kWh	1	33 Days

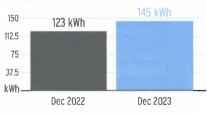
Charge Details

	Electric Service Cost		\$765.87
	Florida Gross Receipt Tax		\$19.15
	Storm Surcharge	4,776 kWh @ \$0.01061/kWh	\$50.67
	Clean Energy Transition Mechanism	4,776 kWh @ \$0.00427/kWh	\$20.39
	Storm Protection Charge	4,776 kWh @ \$0.00400/kWh	\$19.10
	Fuel Charge	4,776 kWh @ \$0.05239/kWh	\$250.21
	Energy Charge	4,776 kWh @ \$0.07990/kWh	\$381.60
	Daily Basic Service Charge	33 days @ \$0.75000	\$24.75
2	Electric Charges		

Total Current Month's Charges

\$765.87

Avg kWh Used Per Day



Important Messages

Removing Your Envelope. We've noticed that you have been paying your bill electronically lately. To help cut down on clutter and waste, we are no longer including a remittance envelope with your bill. Should you want to mail in your payment, you can request a payment envelope by calling 813-223-0800 or simply use a regular envelope and address it to TECO P.O. Box 31318, Tampa, Florida 33631-3318.

For more information about your bill and understanding your charges, please visit TampaElectric.com



Please Note: If you choose to pay your bill at a location not listed on our website or provided by Tampa Electric, you are paying someone who is not authorized to act as a payment agent at Tampa Electric. You bear the risk that this unauthorized party will relay the payment to Tampa Electric and do so in a timely fashion. Tampa Electric is not responsible for payments made to unauthorized agents, including their failure to deliver or timely deliver the payment to us. Such failures may result in late payment charges to your account or service disconnection.



MIRABELLA COMMUNITY DEVELOPMENT MIRABELLA COMMUNITY DEVE MIRABELLA, PH 2A&2B RIVERVIEW, FL 33579-0000

Statement Agend December 15, 2023

Amount Due:	\$827.59

Due Date: January 05, 2024 Account #: 211003639526

DO NOT PAY. Your account will be drafted on January 05, 2024

Account Summary

Current Service Period: November 09, 2023 - December 11, 2023		
Previous Amount Due	\$827.59	
Payment(s) Received Since Last Statement	-\$827.59	
Current Month's Charges	\$827.59	
Amount Due by January 05, 2024	\$827.59	

Amount not paid by due date may be assessed a late payment charge and an additional deposit.



Scan here to view your account online.



Learn about your newly redesigned bill and get deeper insights about your usage by visiting TECOaccount.com



To ensure prompt credit, please return stub portion of this bill with your payment.

Account #: 211003639526 Due Date: January 05, 2024

Pay your bill online at TampaElectric.com DEC 2 0 2023 See reverse side of your paystub for more ways to pay.

Go Paperless, Go Green! Visit TampaElectric.com/Paperless to enroll now.

Received

Amount Due: \$827.59

Payment Amount: \$

618050808200

Your account will be drafted on January 05, 2024

Mail payment to: TECO P.O. BOX 31318 TAMPA, FL 33631-3318

Make check payable to: TECO Please write your account number on the memo line of your check.

MIRABELLA COMMUNITY DEVELOPMENT

MIRABELLA COMMUNITY DEVE

TAMPA, FL 33607-6008

2005 PAN AM CIRCLE SUITE 300



Service Period: Nov 09, 2023 - Dec 11, 2023

Charge Details

Electric Charges Lighting Service Items LS-1 (Bright Choices) for 33 days							
746 kWh @ \$0.03511/kWh	\$26,19						
19 Fixtures	\$359.02						
19 Poles	\$388.17						
746 kWh @ \$0.05169/kWh	\$38.56						
746 kWh @ \$0.01466/kWh	\$10.94						
746 kWh @ \$0.00036/kWh	\$0.27						
746 kWh @ \$0.00326/kWh	\$2.43						
	\$2.01						
	\$827.59						
	746 kWh @ \$0.03511/kWh 19 Fixtures 19 Poles 746 kWh @ \$0.05169/kWh 746 kWh @ \$0.01466/kWh 746 kWh @ \$0.00036/kWh						

Service For:

MIRABELLA

PH 2A&2B, RIVERVIEW, FL 33579-0000

Rate Schedule: Lighting Service

Total Current Month's Charges

\$827.59

Account #: 211003639526 Statement Date: December 15, 2023 Charges Due: January 05, 2024

Important Messages

Removing Your Envelope. We've noticed that you have been paying your bill electronically lately. To help cut down on clutter and waste, we are no longer including a remittance envelope with your bill. Should you want to mail in your payment, you can request a payment envelope by calling 813-223-0800 or simply use a regular envelope and address it to TECO P.O. Box 31318, Tampa, Florida 33631-3318.

Lower bills starting January 2024

The Florida Public Service Commission (PSC) approved Tampa Electric's request for 2024 rates. Effective in January, the typical residential customer's monthly energy bill will decrease by about 11 percent, or \$17.65, to \$143.48 for 1,000 kilowatt-hours (kWh) of use, down from the \$161.13 customers pay today. Commercial and industrial customers will see a decrease between 10 percent and 18 percent, depending on usage. Tampa Electric bills will be below the national average and among the lowest in Florida. Visit TampaElectric.com/ RateCommunications to learn more.

Important Rate Information for Lighting Customers

The Florida Public Service Commission (PSC) approved Tampa Electric's request for 2024 rates. Visit TampaElectric.com/ RateCommunications to review the new lighting rates, which take effect in January 2024.

For more information about your bill and understanding your charges, please visit TampaElectric.com



Please Note: If you choose to pay your bill at a location not listed on our website or provided by Tampa Electric, you are paying someone who is not authorized to act as a payment agent at Tampa Electric. You bear the risk that this unauthorized party will relay the payment to Tampa Electric and do so in a timely fashion. Tampa Electric is not responsible for payments made to unauthorized agents, including their failure to deliver or timely deliver the payment to us. Such failures may result in late payment charges to your account or service disconnection.



Howie's Plumbing, Inc. PO Box 5005, Sun City Center, Florida 33571 United States (813) 633-8923 CFC1429356 Invoice 34776658 Invoice Date 9/15/2023 Completed Date 9/15/2023 Technician Jon Crofton Customer PO Payment Term Due Upon Receipt Due Date 9/15/2023 Job Address Inframark/Mirabella CDD 14306 Romeo Boulevard Wimauma, FL 33598 USA

Billing Address Inframark 2654 Cypress Ridge Boulevard #STE 101 Zephyrhills, FL 33544 USA

Description of Work

After investigating found men's room toilet clogged with lots of waste. I ran cable to clear blockage. After stoppage was cleared also cleaned the inside of the toilet out as a courtesy.

Task # TUSTP-100	Description Remove the blockage in your toilet. No warranty on stoppages.	Quantity 1.00	Your Price \$297.00	Your Total \$297.00
			Sub-Total Tax	\$297.00 \$0.00
			Total Due	\$297.00
			Balance Due	e \$297.00
	Thank you for choosing Howie's Plumbing, Inc.			

This invoice is agreed and acknowledged. Payment is due upon receipt. A service fee will be charged for any returned checks, and a financing charge of 1% per month shall be applied for overdue amounts. Payments by credit card will have an additional \$4.95 processing fee.



9/15/2023

I find and agree that all work performed by Howie's Plumbing, Inc. has been completed in a satisfactory and workmanlike manner. I have been given the opportunity to address concerns and/or discrepancies in the work provided, and I either have no such concerns or have found no discrepancies or they have been addressed to my satisfaction. My signature here signifies my full and final acceptance of all work performed by the contractor.



9/15/2023

<u>CHECK REQUEST FORM</u> <u>Mirabella</u>

Date:	12/6/2023
Invoice#:	12052023-2
Vendor#:	V00066
Vendor Name:	Mirabella
Pay From:	Truist Acct# 2062
Description:	Series 2015 - FY 24 Tax Dist. ID 649
Code to:	203.103200.1000
Amount:	\$974.66
Requested By:	12/6/2023 Teresa Farlow

MIRABELLA CDD DISTRICT CHECK REQUEST

Today's Date	12/5/2023
Payable To	Mirabella CDD
Check Amount	\$5,908,49
Check Description	<u>Series 2013 - FY 24 Tax Dist. ID 649</u>
Check Amount	<u>\$974.66</u>
Check Description	Series 2015 - FY 24 Tax Dist. ID 649
Special Instructions	Do not mail. Please give to Eric Davidson

(Please attach all supporting documentation: invoices, receipts, etc.)

Eric Authorization

DM			
Fund		001	
G/L		20702	
Object C	Code		
Chk	#	Date	

MIRABELLA CDD

TAX REVENUE RECEIPTS AND TRANSFER SCHEDULE

FISCAL YEAR 2024, TAX YEAR 2023

	Dollar Amounts	Fiscal Year 2024 P	ercentages
Net O&M	\$ 242,480.29	59.73%	0.597300
Net DS 13	\$ 140,323.20	34.57%	0.345700
Net DS 15	\$ 23,147.50	5.70%	0.057000
Net Total	405,950.99	100.00%	1.000000

		59.73%	59.73%	34.57%	34.57%	5.70%	5.70%			
Date Received	Amount Received	Raw Numbers Operations Revenue	Rounded Operations Revenue	Raw Numbers 2013 Debt Service Revenue	Rounded 2013 Debt Service Revenue	Raw Numbers 2015 Debt Service Revenue	Rounded 2015 Debt Service Revenue	Proof	Date Transferred / Distribution ID	Notes / CDD checks #
11/17/2023	11,935.73	7,129.38	7,129.38	4,125.77	4,125.77	680.58	680.58	(0.00)	646	2928
12/5/2023	17,093.10	10,209.95	10,209.95	5,908.49	5,908.49	974.66	974.66	(0.00)		2920
		-	-	_	-	-	-	- (0.00)	015	
		-		-	-	-	-	-		
		-		· · · · · · · · · · · · · · · · · · ·	-	-	-	-		
		-		-	-	-	-	-		
		-	-		-	-	-	-		
		-	-	-	-	-	-			
		-	-	-	-	-	-	-		
		-	-	-			-	-		
		-			-	-	-	-		
		-		-	-	-	-	-		
		-	-	-	-	-	-	-		
		-	•	-	-	-	-	-		
		-	-	-	~	-	_	-		
		-	-	-	-	-	-	-		
		-		-		-	-	-		
TOTAL	29,028.83	17,339.33	17,339.33	10,034.26	10,034.26	1,655.24	1,655.24	(0.00)		
Net Total on Roli	405,950.99		242,480.29		140,323.20		23,147.50	· · · · ·		
Collection Surplus /										
(Deficit)	(376,922.16)		(225,140.96)		(130,288.94)		(21,492.26)			

Agenda Page 87 Hillsborough County Tax Collector - Distribution by Agency - CURRENT YEAR - for 11-19-2023 to 11-26-2023 dated 12-05-2023 - Run 12/04/2023 05:34PM

Distribution Category	Distribution ID	Act System Num	Funding Agency	Tax	Fees	Penalty	Interest	Discount	Allocated	Commission	Distributed Am
instaliment	5 - 5i -	1. 60	화학 대한 비생 비지나!			10.00		1125123			
Real Estate Current	649	DD0096	CORDOBA RANCH CDD	118,529.60	0.00	0.00	0.00	-4,741.24	113,788.36	2,275.77	111,512.59
Real Estate Current	649	DD0097	CYPRESS CREEK GDD	102;813.39	0,00	0,00	0:00	-4,112.61	98,700.78	1,974.01	96,726,77
Real Estate Current	649	DD0098	NEW PORT TAMPA BAY COD	25,637.67	0,00	0.00	0.00	-1,025.53	24,612.14	492.24	24,119.90
Real Estate Current	649	DD0099	BELMONT CDD	100;988.34	0.00	0.00	0.00	-4,039.57	96,948.77	1,938.97	95,009.80
Real Estate Installment	649	DD0099	BELMONT CDD	1,578.14	0.00	0.00	0.00	-38.73	1,539.41	30.79	1,508.62
Real Estate Current, Real Estate Installment	649	000099	BELMONT CDD	101 M2 At	1.41	°.00	0.00	-4,078.30	98,488.18	1,969.76	96,518.42
leal Estate Current	649	DD0100	HAMMOCKS CDD	60,689.76	0.00	0.00	0.00	-2,427.51	58,262.25	1,165.25	57,097.00
teal Estate Current	649	DD0101	BAHIA LAKES COD	58,523.98	0.00	0.00	0.00	-2,340.94	56,183.04	1,123.66	55,059.38
eal Estate Current	649	DD0103	MIRABELLA CDD	18,168.68	0.00	0.00	0.00	-726.74	17,441.94	348.84	17,093.10
teal Estate Current	649	DD0105	K-BAR RANCH GDD	205,038.52	0.00	0.00	0:00	-8,201.53	196,836.99	3,936.74	192,900.25
teal Estate Current	649	DD0106	EASTON PARK CDD	144,255.73	0.00	0,00	0.00	-5,770.25	138,485.48	2,769.71	135,715.77
eal Estate Current	649	DD0108	WATERLEAF COD	186,535.36	0.00	0.00	0.00	-7,461.39	179,073.97	3,581,48	175,492.49
eal Estate Current	649	DD0110	HAWK'S POINT CDD	66,425.85	0.00	0.00	0.00	-2,657.00	63,768.85	1,275.38	62,493.47
eal Estate Current	649	DD0112	CHANNING PARK CDD	14,366.45	0.00	0.00	0.00	-574.60	13,791.85	275.83	13,516.02
eal Estate Current	649	DD0114	FOREST BROOKE CDD	73,598.22	0.00	0.00	0.00	-2,943.90	70,654,32	1,413.08	69,241.24
eal Estate Current	649	DD0115	SPRING LAKE CDD	189,214.70	0.00	0.00	0.00	-7,568.71	181,645.99	3,632.92	178,013.07
eal Estata Current	649	DD0116	WATERSET NORTH CDD	472,580.19	0.00	0.00	0.00	-18,903.12	453,677.07	9,073.54	444,603.53
sal Estate Current	649	DD0118	MAGNOLIA PARK CDD	92,195.81	0.00	0.00	0.00	-3,687.90	88,507.91	1,770.17	86,737.74
eal Estate Current	649	DD0119	TRIPLE CREEK CDD	561,635.64	0.00	0.00	0.00	-22,465.43	539,170.21	10,783.41	528,386.80
al Estate Current	649	DD0124	FISHHAWK IV CDD	220,833.96	0.00	0.00	0.00	-8,833.24	212,000.72	4,240.01	207,760,71
al Estate Current	649	DD0125	PARK CREEK CDD	85,713.30	0,00	0.00	0.00	-3,428.61	62,284.69	1,645.69	80.639.00

. .

...

*t_*___

<u>CHECK REQUEST FORM</u> <u>Mirabella</u>

Date:	12/11/2023
Invoice#:	12072023-01
Vendor#:	V00066
Vendor Name:	Mirabella
Pay From:	Truist Acct# 2062
Description:	Series 2013 - FY 24 Tax Dist. ID 651
Code to:	202.103200.1000
Amount:	\$124,578.69
Requested By:	12/11/2023 Teresa Farlow

MIRABELLA CDD DISTRICT CHECK REQUEST

Today's Date	12/7/2023
Payable To	Mirabella CDD
Check Amount Check Description	<u>\$124.578.69</u> Series 2013 - FY 24 Tax Dist. ID 651
Check Amount Check Description	<u>\$20,550.31</u> Series 2015 - FY 24 Tax Dist. ID 651
Special Instructions	Do not mail. Please give to Eric Davidson

(Please attach all supporting documentation: invoices, receipts, etc.)

Eric

Authorization

 DM

 Fund
 001

 G/L
 20702

 Object Code

 Chk
 #

Date

Agenda Page 90

MIRABELLA CDD

TAX REVENUE RECEIPTS AND TRANSFER SCHEDULE FISCAL YEAR 2024, TAX YEAR 2023

	Dollar Amounts	Fiscal Year 2024 Percentag	les
Net O&M	\$ 242,480.29		7300
Net DS 13	\$ 140,323.20	34.57% 0.34	5700
Net DS 15	\$ 23,147.50	5.70% 0.05	7000
Net Total	405,950.99	100.00% 1.00	0000

		59.73%	59.73%	34.57%	34.57%	E 700/				
Date Received	Amount Received	Raw Numbers Operations Revenue	Rounded Operations Revenue	Raw Numbers 2013 Debt Service Revenue	Rounded 2013 Debt Service Revenue	5.70% Raw Numbers 2015 Debt Service Revenue	5.70% Rounded 2015 Debt Service Revenue	Proof	Date Transferred / Distribution ID	Notes / CDD checks #
11/17/2023		7,129.38	7,129.38	4,125.77	4,125.77	600 50				
12/5/2023	17,093.10	10,209.95	10,209.95	5,908.49	5,908.49	680.58	680.58	(0.00)	646	2928/2929
12/7/2023	360,402.57	215,273.57	215,273.57	124,578.69	124,578.69	974.66	974.66	(0.00)	649	
			-		124,570.09	20,550.31	20,550.31	-	651	
		-	-	_		-		-		
		-	-				-	-		
		-	_		-	-	-	-		
		~	-				-	-		
		-	-			-	-	-		
		-	-		-		-	-		
		-	-		-		-	-		
		-	-			-	-	-		
		-	_			-	-	-		
		-			-	-	-	-		
		-	-		-	-		-		
		-			-	-	-	-		
					-	· · · · ·	-	-		
TOTAL	389,431.40	232,612.91			-	-	-	-		
Vet Total		232,012.31	232,612.90	134,612.95	134,612.95	22,205.55	22,205.55			
on Roll	405,950.99		242,480.29							
Collection			212,100.23		140,323.20		23,147.50			
Surplus / Deficit)	(16,519.59)		(9,867.39)		(5,710.25)		(941.95)			

÷

Istribution Category	Distribution ID	Act System Num	Funding Agency	Tax	Fees	Penalty					
Real Estate Current, Real Estate Installment	651	DD0100	HAMMOCKS CDD	358.523.94	0.00		Interest	Discount	Aliocated	Commission	Distributed Ar
Real Estate Current	651	DD0101			0.00	0.00	0.00	-14,326.53	344,197.41	6,883.95	337,313.4
Real Estate Current	651		BAHIA LAKES CDD	431,324.04	0.00	0.00	0.00	-17,252.73	414,071.31	8,281.43	405,789.8
eal Estate Current	651	DD0103	MIRABELLA CDD	383,080.83	0.00	0.00	0.00	-15,323.11	367,757.72	7,355.15	360,402,5
eal Estate Current		DD0105	K-BAR RANCH CDD	1,229,382.53	0.00	0.00	0.00	-49,175.27	1,180,207.26	23,604.14	1,156,603,1
eal Estate Current	651	DD0106	EASTON PARK CDD	682,824.70	0.00	0.00	0.00	-27,312.85	655,511.85	13,110.24	642,401,6
eal Estate Current	651	DD0107	THE HEIGHTS CDD	524,533.46	0.00	0.00	0.00	-20,981.34	503,552.12	10,071.05	493,481.0
	651	DD0108	WATERLEAF CDD	1,383,866.54	0.00	0.00	0.00	-55,354.13	1,328,512.41	26,570.25	
eal Estate Current	651	DD0110	HAWK'S POINT CDD	919,175.40	0.00	0.00	0.00	-36,766.63	882,408,77	17,648.17	1,301,942.1
eal Estate Current	651	DD0112	CHANNING PARK CDD	175,562.30	0.00	0.00	0.00	-7,022.07	168,540,23		864,760.60
eal Estate Current	651	DD0114	FOREST BROOKE CDD	1,848,528.55	0.00	0.00	0.00	-73,940.48	1,774,588.07	3,370.81	165,169.4
eal Estate Current	651	DD0115	SPRING LAKE CDD	1,815,159.21	0.00	0.00	0.00	-72,607.41	1,742,551.80	35,491.76	1,739,096.31
eal Estate Current	651	DD0116	WATERSET NORTH CDD	2,523,240.49	0.00	0.00	0.00	-100,929,34	1	34,851.04	1,707,700.76
eal Estate Current	651	DD0118	MAGNOLIA PARK CDD	554,503.44	0.00	0.00	0.00	-22,180.27	2,422,311.15	48,446.23	2,373,864.92
eal Estate Current	651	DD0119	TRIPLE CREEK CDD	4,740,174.52	0.00	0.00	0.00	-189,606,73	532,323.17	10,646.45	521,676.72
al Estate Current	651	DD0124	FISHHAWK IV CDD	1,619,070.92	0.00	0.00	0.00		4,550,567.79	91,011.35	4,459,556.44
al Estate Installment	651	DD0124	FISHHAWK IV CDD	453.63	0.00	0.00		-64,761.78	1,554,309.14	31,086.19	1,523,222.95
al Estate Current, Real tate Installment	651	DD0124	FISHHAWK IV CDD	1,619,524,55	0.00	0.00	0.00	-20.41	433.22	8.66	424.56
al Estate Current	651	DD0125	DADK ODCCK ODD		0.00	0.00	0.00	-64,782,19	1,554,742.36	31,094.85	1,523,647.51
al Estate Current	651	DD0126	PARK CREEK CDD	815,064.91	0.00	0.00	0.00	-32,603.31	782,461.60	15,649.24	766,812.36
al Estate Current	651	DD0128	HIDDEN CREEK CDD	1,454,769.97	0.00	0.00	0.00	-58,191.01	1,396,578.96	27,931.58	1,368,647.38
al Estate Current			BULLFROG CREEK CDD	575,707.05	0.00	0.00	0.00	-23,028.19	552,678.86	11,053.57	541,625.29
al Estate Current		DD0129	DG FARMS CDD	1,255,394.05	0.00	0.00	0.00	-50,216.14	1,205,177.91	24,103.56	1,181,074.35
and anitalit	651	DD0131	LA COLLINA CDD	399,511.42	0.00	0.00	0.00	-15,980.18	383,531,24	7,670,62	375,860,62

Hillsborough County Tax Collector - Distribution by Agency - CURRENT YEAR - for 11-27-2023 to 11-30-2023 dated 12-07-2023 - Run 12/06/2023 04:06PM

<u>CHECK REQUEST FORM</u> <u>Mirabella</u>

Date:	12/11/2023
Invoice#:	12072023-02
Vendor#:	V00066
Vendor Name:	Mirabella
Pay From:	Truist Acct# 2062
Description:	Series 2015 - FY 24 Tax Dist. ID 651
Code to:	203.103200.1000
Amount:	\$20,550.31
Requested By:	12/11/2023 Teresa Farlow

MIRABELLA CDD DISTRICT CHECK REQUEST

Today's Date	12/7/2023
Payable To	Mirabella CDD
Check Amount	<u>\$124,578.69</u>
Check Description	Series 2013 - FY 24 Tax Dist. ID 651
Check Amount	<u>\$20,550.31</u>
Check Description	Series 2015 - FY 24 Tax Dist. ID 651
Special Instructions	Do not mail. Please give to Eric Davidson

(Please attach all supporting documentation: invoices, receipts, etc.)

Eric

Authorization

DM		
Fund	001	
G/L	<u>20702</u>	
Object Code		
Chk #	Date	

MIRABELLA CDD

TAX REVENUE RECEIPTS AND TRANSFER SCHEDULE

FISCAL YEAR 2024, TAX YEAR 2023

	Dollar Amounts	Fiscal Year 2024 Percentages					
Net O&M	\$ 242,480.29	59.73%	0.597300				
Net DS 13	\$ 140,323.20	34.57%	0.345700				
Net DS 15	\$ 23,147.50	5.70%	0.057000				
Net Total	405,950.99	100.00%	1.000000				

		59.73%	59.73%	34.57%	34.57%	5.70%	5.70%			
Date Received	Amount Received	Raw Numbers Operations Revenue	Rounded Operations Revenue	Raw Numbers 2013 Debt Service Revenue	Rounded 2013 Debt Service Revenue	Raw Numbers 2015 Debt Service Revenue	Rounded 2015 Debt Service Revenue	Proof	Date Transferred / Distribution ID	Notes / CDD checks #
11/17/2023	11,935.73	7,129.38	7,129.38	4,125.77	4,125.77	680.58	680.58	(0.00)	646	2928/2929
12/5/2023	17,093.10	10,209.95	10,209.95	5,908.49	5,908.49	974.66	974.66	(0.00)	649	
12/7/2023	360,402.57	215,273.57	215,273.57	124,578.69	124,578.69	20,550.31	20,550.31	-	651	
		-	-	-	-	-	-	-		
			-	-	-	-	-	-		
		-	-	-	-	-	-			
		-	-	-	-	-	-	-		
		-	-	-	-	-	-	-		
		-	-			-	-	-		
			-	-	-	-	-	-		
/		-	-	-	-	-	-	-		
		-	-	-	-	-	-	-		
		-	-		-	_	-			
		-		-	-	-	-	+		
		-	-	-	-	-	-	-		
		-	-	-	÷	-	-	-		
		-	-	-	-	-	-	-		
TOTAL	389,431.40	232,612.91	232,612.90	134,612.95	134,612.95	22,205.55	22,205.55	-		
Net Total on Roll	405,950.99		242,480.29		140,323.20		23,147.50			
Collection Surplus / (Deficit)	(16,519.59)		(9,867.39)		(5,710.25)		(941.95)			

Distribution Category	Distribution ID	Act System Num	Funding Agency	Тах	Fees	Penalty	Interest	Discount	Allocated	Commission	Distributed Amt
Real Estate Current, Real Estate Installment	651	DD0100	HAMMOCKS CDD	358,523.94	0.00	0.00	0.00	-14,326.53	344,197.41	6,883.95	337,313.46
Real Estate Current	651	DD0101	BAHIA LAKES CDD	431,324.04	0.00	0.00	0.00	-17,252.73	414,071.31	8,281.43	405,789.88
Real Estate Current	651	DD0103	MIRABELLA CDD	383,080.83	0.00	0.00	0.00	-15,323.11	367,757.72	7,355.15	360,402.57
Real Estate Current	651	DD0105	K-BAR RANCH CDD	1,229,382.53	0.00	0.00	0.00	-49,175.27	1,180,207.26	23,604.14	1,156,603.12
Real Estate Current	651	DD0106	EASTON PARK CDD	682,824.70	0.00	0.00	0.00	-27,312.85	655,511.85	13,110.24	642,401.61
Real Estate Current	651	DD0107	THE HEIGHTS CDD	524,533.46	0.00	0.00	0.00	-20,981.34	503,552.12	10,071.05	493,481.07
Real Estate Current	651	DD0108	WATERLEAF CDD	1,383,866.54	0.00	0.00	0.00	-55,354.13	1,328,512.41	26,570.25	1,301,942.16
Real Estate Current	651	DD0110	HAWK'S POINT CDD	919,175.40	0.00	0.00	0.00	-36,766.63	882,408.77	17,648.17	864,760.60
Real Estate Current	651	DD0112	CHANNING PARK CDD	175,562.30	0.00	0.00	0.00	-7,022.07	168,540.23	3,370.81	165,169.42
Real Estate Current	651	DD0114	FOREST BROOKE CDD	1,848,528.55	0.00	0.00	0.00	-73,940.48	1,774,588.07	35,491.76	1,739,096.31
Real Estate Current	651	DD0115	SPRING LAKE CDD	1,815,159.21	0.00	0.00	0.00	-72,607.41	1,742,551.80	34,851.04	1,707,700.76
Real Estate Current	651	DD0116	WATERSET NORTH CDD	2,523,240.49	0.00	0.00	0.00	-100,929.34	2,422,311.15	48,446.23	2,373,864.92
Real Estate Current	651	DD0118	MAGNOLIA PARK CDD	554,503.44	0.00	0.00	0.00	-22,180.27	532,323.17	10,646.45	521,676.72
Real Estate Current	651	DD0119	TRIPLE CREEK CDD	4,740,174.52	0.00	0.00	0.00	-189,606.73	4,550,567.79	91,011.35	4,459,556.44
Real Estate Current	651	DD0124	FISHHAWK IV CDD	1,619,070.92	0.00	0.00	0.00	-64,761.78	1,554,309.14	31,086.19	1,523,222.95
Real Estate Installment	651	DD0124	FISHHAWK IV CDD	453.63	0.00	0.00	0.00	-20.41	433.22	8.66	424.56
Real Estate Current, Real Estate Installment	651	DD0124	FISHHAWK IV CDD	1,619,524.55	0.00	0.00	0.00	-64,782.19	1,554,742.36	31,094.85	1,523,647.51
Real Estate Current	651	DD0125	PARK CREEK CDD	815,064.91	0.00	0.00	0.00	-32,603.31	782,461.60	15,649.24	766,812.36
Real Estate Current	651	DD0126	HIDDEN CREEK CDD	1,454,769.97	0.00	0.00	0.00	-58,191.01	1,396,578.96	27,931.58	1,368,647.38
Real Estate Current	651	DD0128	BULLFROG CREEK CDD	575,707.05	0.00	0.00	0.00	-23,028.19	552,678.86	11,053.57	541,625.29
Real Estate Current	651	DD0129	DG FARMS CDD	1,255,394.05	0.00	0.00	0.00	-50,216.14	1,205,177.91	24,103.56	1,181,074.35
Real Estate Current	651	DD0131	LA COLLINA CDD	399,511.42	0.00	0.00	0.00	-15,980.18	383,531.24	7,670.62	375,860,62

Hillsborough County Tax Collector - Distribution by Agency - CURRENT YEAR - for 11-27-2023 to 11-30-2023 dated 12-07-2023 - Run 12/06/2023 04:06PM

<u>CHECK REQUEST FORM</u> <u>Mirabella</u>

Date:	12/15/2023
Invoice#:	12152023-02
Vendor#:	V00066
Vendor Name:	Mirabella
Pay From:	Truist Acct# 2062
Description:	Series 2015 - FY 24 Tax Dist. ID 652
Code to:	203.103200.1000
Amount:	\$802.21
Requested By:	12/15/2023 Teresa Farlow

MIRABELLA CDD DISTRICT CHECK REQUEST

Today's Date	12/15/2023
Payable To	Mirabella CDD
Check Amount	<u>\$4,863.09</u>
Check Description	Series 2013 - FY 24 Tax Dist. ID 652
Check Amount	<u>\$802.21</u>
Check Description	Series 2015 - FY 24 Tax Dist. ID 652
Special Instructions	Do not mail. Please give to Eric Davidson

(Please attach all supporting documentation: invoices, receipts, etc.)

Eric

Authorization

DM	
Fund	001
G/L	<u>20702</u>
Object Code	
Chk #	Date

MIRABELLA CDD

TAX REVENUE RECEIPTS AND TRANSFER SCHEDULE

FISCAL YEAR 2024, TAX YEAR 2023

	Dollar Amounts	Fiscal Year 2024 Percentages				
Net O&M	\$ 242,480.29	59.73%	0.597300			
Net DS 13	\$ 140,323.20	34.57%	0.345700			
Net DS 15	\$ 23,147.50	5.70%	0.057000			
Net Total	405,950.99	100.00%	1.000000			

99%

		59.73%	59.73%	34.57%	34.57%	5.70%	5.70%			11
Date Received	Amount Received	Raw Numbers Operations Revenue	Rounded Operations Revenue	Raw Numbers 2013 Debt Service Revenue	Rounded 2013 Debt Service Revenue	Raw Numbers 2015 Debt Service Revenue	Rounded 2015 Debt Service Revenue	Proof	Date Transferred / Distribution ID	Notes / CDD checks #
11/17/2023	11,935.73	7,129.38	7,129.38	4,125.77	4,125.77	680.58	680.58	(0.00)	646	2928/2929
12/5/2023	17,093.10	10,209.95	10,209.95	5,908.49	5,908.49	974.66	974.66	(0.00)	649	2944/2939
12/7/2023	360,402.57	215,273.57	215,273.57	124,578.69	124,578.69	20,550.31	20,550.31		651	
12/15/2023	14,068.79	8,403.49	8,403.49	4,863.09	4,863.09	802.21	802.21	0.00	652	
		-	-	-	-	-	-	-		
		-	-	-	-	-	_	-		
		-	-	-	-	-	-			
	J	-	-	-		-	-	-		
		-	-	-	-	-	-	-		
		-	-	-	-	-	-	-		
		-	-	-	-	-	-	-		
		-	-	-	-	-	-	-		
		-	-	-	-	-	-	-		
		-		-	-	-	-	-		
			-	-	-	-	-	-		
		_	-	-	-	-	-	-		
		-	-	-	-	-	-	-		
TOTAL	403,500.19	241,016.39	241,016.39	139,476.04	139,476.04	23,007.75	23,007.76	-		
Net Total on Roll	405,950.99		242,480.29		140,323.20		23,147.50			
Collection Surplus / (Deficit)	(2,450.80)		(1,463.90)		(847.16)		(139.74)			

Agenda Page 99 Hillsborough County Tax Collector - Distribution by Agency - CURRENT YEAR - for 12-01-2023 to 12-10-2023 dated 12-15-2023 - Run 12/14/2023 03:38PM

Distribution Category	Distribution ID	Act System Num	Funding Agency	Tax	Fees	Penalty	Interest	Discount	Allocated	Commission	Distributed Amt
Real Estate Installment	652	DD0101	BAHIA LAKES CDD	1,401.21	0.00	0.00	0.00	-36.23	1,364.98	27.30	1,337.68
Real Estate Current, Real Estate Installment	652	DD0101	BAHIA LAKES CDD	4,237.17	0,00	0.00	0.00	-136.77	4,100.40	82.01	4,018.39
Real Estate Current	652	DD0103	MIRABELLA CDD	14,954.08	0.00	0.00	0.00	-598.17	14,355.91	287.12	14,068.79
Real Estate Current	652	DD0105	K-BAR RANCH CDD	32,513.56	0.00	0 00	0.00	-1,113.45	31,400.11	628.01	30,772.10
Real Estate Installment	652	DD0105	K-BAR RANCH CDD	1,212.63	0.00	0.00	0.00	-36.37	1,176.26	23.52	1,152.74
Real Estate Current, Real Estate Installment	652	DD0105	K-BAR RANCH CDD	33,726.19	0.00	0.00	0.00	-1,149.82	32,576.37	651.53	31,924.84
Real Estate Current	652	DD0106	EASTON PARK CDD	18,875.49	0.00	0.00	0.00	-662.72	18,212.77	364.26	17,848.51
Real Estate Installment	652	DD0106	EASTON PARK CDD	2,330.05	0 00	0.00	0.00	-69.91	2,260 14	45 20	2,214 94
Real Estate Current, Real Estate Installment	652	DD0106	EASTON PARK CDD	21,205.54	0.00	0.00	0.00	-732.63	20,472.91	409.46	20,063.45
Real Estate Current	652	DD0108	WATERLEAF CDD	30,967 22	0 00	0 00	0.00	-1,154.76	29,812,46	596.24	29,216 22
Real Estate Installment	652	DD0108	WATERLEAF CDD	941.59	0.00	0.00	0.00	-28.25	913.34	18.27	895.07
Real Estate Current, Real Estate Installment	652	DD0108	WATERLEAF CDD	31,908.81	0.00	0.00	0.00	-1,183.01	30,725.80	614.51	30,111.29
Real Estate Current	652	DD0110	HAWK'S POINT CDD	22,228.76	0.00	0.00	0.00	-876.35	21,352.41	427.06	20,925.35
Real Estate Installment	652	DD0110	HAWK'S POINT CDD	1,725 47	0:00	0.00	0.00	-41 70	1,683 77	33.67	1,650 10
Real Estate Current, Real Estate Installment	652	DD0110	HAWK'S POINT CDD	23,954,23	0.00	0.00	0.00	-918.05	23,036.18	460.73	22,575,45
Real Estate Current	652	DD0112	CHANNING PARK CDD	3,172.70	0.00	0 00	0.00	-124.42	3,048.28	60 97	2,987 31
Real Estate Installment	652	DD0112	CHANNING PARK CDD	997.32	0.00	0.00	0.00	-29.91	967.41	19.34	948.07
Real Estate Current, Real Estate Installment	652	DD0112	CHANNING PARK CDD	4,170.02	0.00	0.00	0.00	-154.33	4,015.69	80.31	3,935.38
Real Estate Current	652	DD0114	FOREST BROOKE CDD	73,417.41	0.00	0.00	0.00	-2,905.88	70,511.53	1,410.23	69,101.30
Real Estate Installment	652	DD0114	FOREST BROOKE CDD	803.02	0.00	0.00	0 00	-24.09	778.93	15.58	763 35

<u>CHECK REQUEST FORM</u> <u>Mirabella</u>

Date:	12/15/2023
Invoice#:	12152023-03
Vendor#:	V00066
Vendor Name:	Mirabella
Pay From:	Truist Acct# 2062
Description:	Series 2013 - FY 24 Tax Dist. ID 652
Code to:	202.103200.1000
Amount:	\$4,863.09
Requested By:	12/15/2023 Teresa Farlow

MIRABELLA CDD DISTRICT CHECK REQUEST

Today's Date	12/15/2023
Payable To	Mirabella CDD
Check Amount	<u>\$4,863.09</u>
Check Description	Series 2013 - FY 24 Tax Dist. ID 652
Check Amount	<u>\$802.21</u>
Check Description	Series 2015 - FY 24 Tax Dist. ID 652
Special Instructions	Do not mail. Please give to Eric Davidson

(Please attach all supporting documentation: invoices, receipts, etc.)

Eric

Authorization

DM	
Fund	001
G/L	<u>20702</u>
Object Code	
Chk #	Date

MIRABELLA CDD

TAX REVENUE RECEIPTS AND TRANSFER SCHEDULE

FISCAL YEAR 2024, TAX YEAR 2023

	Dollar Amounts	Fiscal Year 2024	Percentages
Net O&M	\$ 242,480.29	59.73%	0.597300
Net DS 13	\$ 140,323.20	34.57%	0.345700
Net DS 15	\$ 23,147.50	5.70%	0.057000
Net Total	405,950.99	100.00%	1.000000

		59.73%	59.73%	34.57%	34.57%	5.70%	5.70%			
Date Received	Amount Received	Raw Numbers Operations Revenue	Rounded Operations Revenue	Raw Numbers 2013 Debt Service Revenue	Rounded 2013 Debt Service Revenue	Raw Numbers 2015 Debt Service Revenue	Rounded 2015 Debt Service Revenue	Proof	Date Transferred / Distribution ID	Notes / CDD checks #
11/17/2023	11,935.73	7,129.38	7,129.38	4,125.77	4,125.77	680.58	680.58	(0.00)	646	2928/2929
12/5/2023	17,093.10	10,209.95	10,209.95	5,908.49	5,908.49	974.66	974.66	(0.00)	649	2944/2939
12/7/2023	360,402.57	215,273.57	215,273.57	124,578.69	124,578.69	20,550.31	20,550.31	-	651	
12/15/2023	14,068.79	8,403.49	8,403.49	4,863.09	4,863.09	802.21	802.21	0.00	652	
		-	-	-	-	-	-	-		
		-	-	-	-	-	-	-		
		-	-	-	-	-	-	-		
		-	~	-	-		-	-		
		-	-	-	-	-	-	-		
		-	-	-	-	-	-	-		
		-	-	-	-	-	-	_		
		-	-	-	-	-	-			
		-	-	-	-		-	_		
		-	-	~	-	-	-	-	·	
			-	-	-	~	-	-		
		-	-	-	-	-	-	-		
		-	.	-	-	-	-	-		
TOTAL	403,500.19	241,016.39	241,016.39	139,476.04	139,476.04	23,007.75	23,007.76	-		
Net Total on Roll	405,950.99		242,480.29		140,323.20		23,147.50			
Collection Surplus / (Deficit)	(2,450.80)		(1,463.90)		(847.16)		(139.74)			

Agenda Page 103 Hillsborough County Tax Collector - Distribution by Agency - CURRENT YEAR - for 12-01-2023 to 12-10-2023 dated 12-15-2023 - Run 12/14/2023 03:38PM

Distribution Category	Distribution ID	Act System Num	Funding Agency	Tax	Fees	Penalty	interest	Discount	Allocated	Commission	Distributed Am
Real Estate Installment	652	DD0101	BAHIA LAKES COD	1,401.21	0.00	0.00	0.00	-36.23	1,364.98	27.30	1,337.6
Real Estate Current, Real Estate Installment	652	DD0101	BAHIA LAKES CDD	4,237.17	0.00	0.00	0.00	-136.77	4,100.40	82.01	4,018.3
Real Estate Current	652	DD0103	MIRABELLA CDD	14,954.08	0.00	0.00	0.00	-598.17	14,355.91	287.12	14,068.79
Real Estate Current	652	DD0105	K-BAR RANCH CDD	32,513 56	0.00	0.00	0 00	-1,113 45	31,400 11	628.01	30,772 10
Real Estate Installment	652	DD0105	K-BAR RANCH CDD	1,212.63	0.00	0.00	0.00	-36.37	1,176.26	23.52	1,152.74
Real Estate Current, Real Estate Installment	652	DD0105	K-BAR RANCH CDD	33,726.19	0.00	0.00	0.00	-1,149.82	32,576.37	651.53	31,924.84
Real Estate Current	652	DD0106	EASTON PARK CDD	18,875.49	0.00	0.00	0.00	-662.72	18,212.77	364.26	17,848.51
Real Estate Installment	652	DD0106	EASTON PARK CDD	2,330.05	0.00	0 00	0.00	-69.91	2,260,14	45 20	2,214 94
Real Estate Current, Real Estate Installment	652	DD0106	EASTON PARK CDD	21,205.54	0.00	0.00	0,00	-732.63	20,472.91	409.46	20,063.45
Real Estate Current	652	DD0108	WATERLEAF CDD	30,967 22	0.00	0.00	0 00	-1,154 76	29,812.46	596.24	29,216.22
Real Estate Installment	652	DD0108	WATERLEAF CDD	941.59	0.00	0.00	0.00	-28.25	913.34	18.27	895.07
teal Estate Current, Real Estate Istallment	652	DD0108	WATERLEAF CDD	31,908.81	0.00	0.00	0.00	-1,183.01	30,725.80	614.51	30,111.29
teal Estate Current	652	DD0110	HAWK'S POINT CDD	22,228.76	0.00	0.00	0.00	-876.35	21,352.41	427.05	20,925.35
teal Estate Installment	652	DD0110	HAWK'S POINT CDD	1,725 47	0.00	0.00	0.00	-41 70	1,683 77	33 67	1,650 10
Real Estate Current, Real Estate Installment	652	DD0110	HAWK'S POINT CDD	23,954.23	0.00	0.00	0.00	-918.05	23,036.18	460.73	22,575.45
teal Estate Current	652	DD0112	CHANNING PARK CDD	3,172 70	0.00	0 00	0.00	-124.42	3,048.28	60.97	2,987 31
eal Estate Installment	652	DD0112	CHANNING PARK CDD	997.32	0.00	0.00	0.00	-29.91	967.41	19.34	948.07
eal Estate Current, Real Estata stallment	652	DD0112	CHANNING PARK CDD	4,170.02	0.00	0.00	0.00	-154.33	4,015.69	80.31	3,935.38
eal Estate Current	652	DD0114	FOREST BROOKE CDD	73,417.41	0.00	0.00	0.00	-2,905.88	70,511.53	1,410.23	69,101.30
eal Estate Instaliment	652	DD0114	FOREST BROOKE CDD	803.02	0.00	0.00	0.00	-24.09	778.93	15.58	763 35

INVOICE

Mailing Address PO Box 3553

PO Box 3553 Apollo Beach, FL 33572 southshorelandscapeandlawn@gmail.com 813-376-6110 www.southshorelandscapeandlawn.com



Mirabella

Bill to Mirabella

Invoice details Invoice no.: 73249 Terms: Net 30 Invoice date: 07/18/2023

	Product or service		Amount
1.	Irrigation Maintenance and Repair repairs from irrigation audit	1 unit × \$0.00	\$0.00
2.	Irrigation Parts Hunter drip hose fittings	2 units × \$0.67	\$1.34
3.	Irrigation Parts Rain Bird nozzles	16 units × \$1.34	\$21.44
4.	Irrigation Parts 6" pop up spray head	1 unit × \$8.94	\$8.94
5.	Labor	4 units × \$85.00	\$340.00
		Total	\$371.72

Note to customer

Thank you for your business!

Straley Robin Vericker

Tampa, FL 33606 Telephone (813) 223-9400 Federal Tax Id. - 20-1778458

Mirabella CDD	December 18	, 2023
c/o Inframark	Client:	001295
2005 PAN AM CIRCLE, SUITE 300	Matter:	000001
TAMPA, FL 33607	Invoice #:	23896
	Page:	1

RE: General

For Professional Services Rendered Through December 08, 2023

SERVICES

Date	Person	Description of Services	Hours	Amount
10/17/2023	LB	PREPARE DRAFT QUARTERLY REPORT FOR PERIOD ENDED SEPTEMBER 30, 2023 FOR SERIES 2013 BONDS; PREPARE DRAFT QUARTERLY REPORT FOR PERIOD ENDED SEPTEMBER 30, 2023 FOR SERIES 2015 BONDS.	0.4	\$70.00
10/19/2023	KCH	REVIEW OF QUARTERLY REPORT FOR 09.30.2023 (2013 AND 2015 BONDS).	0.3	\$91.50
10/25/2023	LB	FINALIZE QUARTERLY REPORT TO DISSEMINATION AGENT RE SERIES 2013 BONDS; PREPARE CORRESPONDENCE TO DISSEMINATION AGENT RE QUARTERLY REPORT FOR PERIOD ENDED SEPTEMBER 30, 2023 RE SERIES 2013 BONDS; FINALIZE QUARTERLY REPORT TO DISSEMINATION AGENT RE SERIES 2015 BONDS; PREPARE CORRESPONDENCE TO DISSEMINATION AGENT RE QUARTERLY REPORT FOR PERIOD ENDED SEPTEMBER 30, 2023 RE SERIES 2015 BONDS.	0.4	\$70.00
11/8/2023	JMV	REVIEW CDD AUDIT NOTICE; PREPARE DISTRICT COUNSEL RESPONSE.	0.9	\$319.50
11/8/2023	LB	REVIEW AUDITOR REQUEST LETTER FOR FISCAL YEAR ENDED SEPTEMBER 30, 2022; PREPARE DRAFT AUDIT RESPONSE LETTER RE SAME.	0.5	\$87.50
		Total Professional Services	2.5	\$638.50

	Decembrat #8920263
	Client: 001295
	Matter: 000001
	Invoice #: 23896
	Page: 2
Total Ser	rvices \$638.50
Total Dis	bursements \$0.00
Total Cu	rrent Charges \$638.50
Previous	Balance \$492.50
Less P	Payments (\$492.50)
PAY THI	IS AMOUNT \$638.50

Please Include Invoice Number on all Correspondence

Zebra Pool Cleaning Team INC.

Agenda Page Pivoice

P.O. BOX 3456 Apollo Beach, FL. 33572 813-279-0437

 Date
 Invoice #

 12/5/2023
 6729

Bill To	
Mirbella 10635 County Road 672 Riverview,, FL. 33579	

5 County Road 672 view, FL 33579	
view EI 33570	
VICW, 1 L 33377	
•	

P.O. Numbe	r Terms	F	Rep Sh	nip	Via	F.	F.O.B.		Project	
	Due on rece	ipt	12/5/	2023						
Quantity	Item Code		I	Description	1		Price Ea	ich	Amount	
	333	Chemical		ssembly				140.00 25.50	140.0 25.5	
appreciate yo	ur prompt payment.	-					Total		\$165.5	

4C

Mirabella Community Development District

Financial Statements (Unaudited)

Period Ending November 30, 2023

Prepared by:



2005 Pan Am Circle ~ Suite 300 ~ Tampa, Florida 33607 Phone (813) 873-7300 ~ Fax (813) 873-7070

Balance Sheet

As of November 30, 2023

				ERIES 2013	-	RIES 2015		GENERAL		GENERAL		
ACCOUNT DESCRIPTION	G	ENERAL FUND	DEI	BT SERVICE FUND	DEE	ST SERVICE	FIX	FUND		ONG-TERM EBT FUND		TOTAL
	· ·			TOND								
ASSETS	¢	50.007	¢		¢		۴		۴		¢	50.007
Cash - Operating Account	\$	58,397	\$	-	\$	-	\$	-	\$	-	\$	58,397
Cash in Transit		-		4,126		868		-		-		4,994
Accounts Receivable - Other		1,667		-		-		-		-		1,667
Due From Other Funds		-		1,184		195		-		-		1,379
Investments:												
Interest Account		-		152		-		-		-		152
Prepayment Account		-		11,732		15		-		-		11,747
Reserve Fund		-		152,091		11,225		-		-		163,316
Revenue Fund		-		1,325		4,243		-		-		5,568
Sinking fund		-		19		-		-		-		19
Deposits		2,857		-		-		-		-		2,857
Fixed Assets												
Construction Work In Process		-		-		-		1,603,412		-		1,603,412
Amount Avail In Debt Services		-		-		-		-		278,309		278,309
Amount To Be Provided		-		-		-		-		1,481,691		1,481,691
TOTAL ASSETS	\$	62,921	\$	170,629	\$	16,546	\$	1,603,412	\$	1,760,000	\$	3,613,508
LIABILITIES												
Accounts Payable	\$	4,680	\$	-	\$	-	\$	-	\$	-	\$	4,680
Accrued Expenses		2,817		-		-		-		-		2,817
Due to Other		-		188		-		-		-		188
Bonds Payable		-		-		-		-		1,760,000		1,760,000
Due To Other Funds		1,379		-		-		-		-		1,379
TOTAL LIABILITIES		8,876		188		-		-		1,760,000		1,769,064

Balance Sheet

As of November 30, 2023

	GENERAL	SERIES 2013 DEBT SERVICE	SERIES 2015 DEBT SERVICE	GENERAL FIXED ASSETS	GENERAL LONG-TERM	
ACCOUNT DESCRIPTION	FUND	FUND	FUND	FUND	DEBT FUND	TOTAL
FUND BALANCES						
Restricted for:						
Debt Service	-	170,441	16,546	-	-	186,987
Unassigned:	54,045	-	-	1,603,412	-	1,657,457
TOTAL FUND BALANCES	54,045	170,441	16,546	1,603,412	-	1,844,444
TOTAL LIABILITIES & FUND BALANCES	\$ 62,921	\$ 170,629	\$ 16,546	\$ 1,603,412	\$ 1,760,000	\$ 3,613,508

Statement of Revenues, Expenditures and Changes in Fund Balances

For the Period Ending November 30, 2023 General Fund (001)

ACCOUNT DESCRIPTION	A	ANNUAL ADOPTED BUDGET	TO DATE	RIANCE (\$) V(UNFAV)	YTD ACTUAL AS A % OF ADOPTED BUD
REVENUES					
Special Assmnts- Tax Collector	\$	242,480	\$ 7,129	\$ (235,351)	2.94%
TOTAL REVENUES		242,480	7,129	(235,351)	2.94%
EXPENDITURES					
Administration					
Supervisor Fees		6,000	800	5,200	13.33%
ProfServ-Arbitrage Rebate		650	-	650	0.00%
ProfServ-Trustee Fees		3,500	3,500	-	100.00%
Disclosure Report		5,000	5,833	(833)	116.66%
District Counsel		4,000	493	3,507	12.33%
District Engineer		1,750	-	1,750	0.00%
District Manager		27,000	4,500	22,500	16.67%
Auditing Services		5,200	-	5,200	0.00%
Website Compliance		1,200	1,500	(300)	125.00%
Postage, Phone, Faxes, Copies		250	22	228	8.80%
Public Officials Insurance		2,905	2,694	211	92.74%
Legal Advertising		1,200	-	1,200	0.00%
Misc-Taxes		900	-	900	0.00%
Bank Fees		150	-	150	0.00%
Website Administration		1,800	310	1,490	17.22%
Office Supplies		100	-	100	0.00%
Dues, Licenses, Subscriptions		500	810	(310)	162.00%
Total Administration		62,105	20,462	41,643	32.95%
Electric Utility Services					
Utility - Electric		29,400	 6,325	 23,075	21.51%
Total Electric Utility Services		29,400	6,325	 23,075	21.51%
Water-Sewer Comb Services					
Utility - Water		7,500	188	7,312	2.51%
Total Water-Sewer Comb Services		7,500	188	 7,312	2.51%
Other Physical Environment					
Waterway Management		3,000	3,441	(441)	114.70%
Clubhouse - Facility Janitorial Service		12,000	5,441	12,000	0.00%
Contracts-Plant Replacement		2,000	-	2,000	0.00%
Contracts-Pools		10,200	1,700	2,000 8,500	16.67%
Contracts-Other Landscape		3,500		3,500	0.00%
Contracts-Security System		3,500 1,500	- -	3,500 1,500	0.00%
Contracto Cocunty Dystem		1,500	-	1,000	0.0076

Statement of Revenues, Expenditures and Changes in Fund Balances

For the Period Ending November 30, 2023 General Fund (001)

ACCOUNT DESCRIPTION	ANNUAL ADOPTED BUDGET	TO DATE TUAL	VARIANCE (\$) FAV(UNFAV)	YTD ACTUAL AS A % OF ADOPTED BUD
Insurance -Property & Casualty	8,500	7.771	729	91.42%
R&M-Clubhouse	5,000	1,795	3,205	35.90%
R&M-Pools	2,000	-	2,000	0.00%
Landscape Maintenance	24,000	3,698	20,302	15.41%
Clubhouse Facility - Other	2,500	-	2,500	0.00%
Security System Monitoring & Maint.	42,862	_	42,862	0.00%
Irrigation Maintenance	2,000	185	1,815	9.25%
Holiday Lighting & Decorations	2,500	_	2,500	0.00%
Capital Outlay	8,000	-	8,000	0.00%
Total Other Physical Environment	129,562	 18,590	110,972	14.35%
Reserves				
Capital Reserve	13,913	-	13,913	0.00%
Total Reserves	13,913	 -	13,913	0.00%
TOTAL EXPENDITURES & RESERVES	242,480	45,565	196,915	18.79%
Evenes (definionsy) of revenues		,	,	
Excess (deficiency) of revenues Over (under) expenditures	-	 (38,436)	(38,436)	0.00%
FUND BALANCE, BEGINNING (OCT 1, 2023)		92,481		
FUND BALANCE, ENDING		\$ 54,045		

Statement of Revenues, Expenditures and Changes in Fund Balances

For the Period Ending November 30, 2023 Series 2013 Debt Service Fund (202) (In Whole Numbers)

ACCOUNT DESCRIPTION	ANNUAL ADOPTED BUDGET	YEAR TO DATE		RIANCE (\$) V(UNFAV)	YTD ACTUAL AS A % OF ADOPTED BUD
REVENUES					
Interest - Investments	\$ -	\$	2,026	\$ 2,026	0.00%
Special Assmnts- Tax Collector	132,900		4,126	(128,774)	3.10%
TOTAL REVENUES	132,900		6,152	(126,748)	4.63%
EXPENDITURES					
Debt Service					
Principal Debt Retirement	35,000		35,000	-	100.00%
Interest Expense	97,900		49,100	 48,800	50.15%
Total Debt Service	132,900		84,100	 48,800	63.28%
TOTAL EXPENDITURES	132,900		84,100	48,800	63.28%
Excess (deficiency) of revenues					
Over (under) expenditures			(77,948)	 (77,948)	0.00%
FUND BALANCE, BEGINNING (OCT 1, 2023)			248,389		
FUND BALANCE, ENDING		\$	170,441		

Statement of Revenues, Expenditures and Changes in Fund Balances

For the Period Ending November 30, 2023 Series 2015 Debt Service Fund (203) (In Whole Numbers)

ACCOUNT DESCRIPTION	ANNUAL ADOPTED BUDGET	 R TO DATE	VARIANCE (\$) FAV(UNFAV)	YTD ACTUAL AS A % OF ADOPTED BUD
REVENUES				
Interest - Investments	\$ -	\$ 243	\$ 243	0.00%
Special Assmnts- Tax Collector	22,080	681	(21,399)	3.08%
TOTAL REVENUES	22,080	924	(21,156)	4.18%
EXPENDITURES				
Debt Service				
Principal Debt Retirement	6,000	6,000	-	100.00%
Interest Expense	16,080	 8,205	7,875	51.03%
Total Debt Service	22,080	 14,205	7,875	64.33%
TOTAL EXPENDITURES	22,080	14,205	7,875	64.33%
Excess (deficiency) of revenues				
Over (under) expenditures		 (13,281)	(13,281)	0.00%
FUND BALANCE, BEGINNING (OCT 1, 2023)		29,827		
FUND BALANCE, ENDING		\$ 16,546		

Statement of Revenues, Expenditures and Changes in Fund Balances

For the Period Ending November 30, 2023 General Fixed Assets Fund (900)

ACCOUNT DESCRIPTION	ANNUAL ADOPTED BUDGET	YEAR TO DATE ACTUAL	VARIANCE (\$) FAV(UNFAV)	YTD ACTUAL AS A % OF ADOPTED BUD
REVENUES				
TOTAL REVENUES	-	-	-	0.00%
EXPENDITURES				
TOTAL EXPENDITURES	-	-	-	0.00%
Excess (deficiency) of revenues Over (under) expenditures	_	<u> </u>		0.00%
FUND BALANCE, BEGINNING (OCT 1, 2023)		1,603,412		
FUND BALANCE, ENDING		\$ 1,603,412		

MIRABELLA CDD

Bank Reconciliation

Bank Account No. Statement No.	2062 11-23	TRUIST- GF OPERATING	
Statement Date	11/30/2023		
G/L Balance (LCY)	58,397.11	Statement Balance	71,845.39
G/L Balance	58,397.11	Outstanding Deposits	0.00
Positive Adjustments	0.00		
		Subtotal	71,845.39
Subtotal	58,397.11	Outstanding Checks	13,448.28
Negative Adjustments	0.00	Differences	0.00
Ending G/L Balance	58,397.11	Ending Balance	58,397.11

Difference

0.00

Posting Date	Document Type	Document No.	Description		Amount	Cleared Amount	Difference
Checks							
10/23/2023	Payment	2914	SOUTH SHORE LANDSCAPE & LAWN		1,849.05	1,849.05	0.00
11/2/2023	Payment	2916	COMPUTERSHARE TRUST COMPANY, N.A	۹.	3,500.00	3,500.00	0.00
11/2/2023	Payment	2917	STRALEY ROBIN VERICKER		159.00	159.00	0.00
11/3/2023	Payment	2918	DEPARTMENT OF ECONOMIC OPPORTY		175.00	175.00	0.00
11/7/2023	Payment	DD129	Payment of Invoice 000609		119.98	119.98	0.00
11/7/2023	Payment	DD130	Payment of Invoice 000597		1,482.56	1,482.56	0.00
11/7/2023	Payment	DD131	Payment of Invoice 000598		177.82	177.82	0.00
11/7/2023	Payment	DD132	Payment of Invoice 000599		827.59	827.59	0.00
11/7/2023	Payment	DD133	Payment of Invoice 000600		693.51	693.51	0.00
11/8/2023	Payment	2919	ADA SITE COMPLIANCE		1,500.00	1,500.00	0.00
11/8/2023	Payment	2920	JNJ CLEANING SERVICES LLC		1,010.00	1,010.00	0.00
11/8/2023	Payment	2921	SOLITUDE LAKE MANAGEMENT, LLC		3,220.39	3,220.39	0.00
11/8/2023	Payment	2922	ZEBRA CLEANING TEAM		850.00	850.00	0.00
11/8/2023	Payment	2923	MIRABELLA CDD		1,324.57	1,324.57	0.00
11/9/2023	Payment	2924	INFRAMARK LLC		14.04	14.04	0.00
11/9/2023	Payment	2925	NANCY C. MILLAN, TAX COLLECTOR		634.77	634.77	0.00
11/22/2023	Payment	2926	SOUTH SHORE LANDSCAPE & LAWN		1,849.05	1,849.05	0.00
11/22/2023	Payment	2927	STRALEY ROBIN VERICKER		492.50	492.50	0.00
11/24/2023	Payment	DD134	Payment of Invoice 000632		109.70	109.70	0.00
11/27/2023	Payment	DD135	Payment of Invoice 000682		144.98	144.98	0.00
Total Check	ks				20,134.51	20,134.51	0.00
Deposits							
11/17/2023		JE000319	TAX COLLECTOR PYMNT	G/L Ac	11,935.73	11,935.73	0.00

Total Deposits

Outstanding Checks

11/27/2023	Payment	2928	MIRABELLA CDD	4,125.77	0.00	4,125.77
11/27/2023	Payment	2929	MIRABELLA CDD	680.58	0.00	680.58
11/30/2023	Payment	2930	INFRAMARK LLC	2,816.67	0.00	2,816.67
11/30/2023	Payment	2931	JNJ CLEANING SERVICES LLC	640.00	0.00	640.00

11,935.73

11,935.73

0.00

MIRABELLA CDD

Bank Reconciliation

	Document Type	Document No.	Description	Amount	Cleared Amount	Difference
11/30/2023	Payment	2932	LERNER REPORTING SERVICES	5,000.00	0.00	5,000.00
11/30/2023	Payment	2933	SOUTH SHORE LANDSCAPE & LAWN	185.26	0.00	185.26
Total	Outstanding	Checks		13,448.28		13,448.28

Mirabella Community Development District

Financial Statements (Unaudited)

Period Ending December 31, 2023

Prepared by:



2005 Pan Am Circle ~ Suite 300 ~ Tampa, Florida 33607 Phone (813) 873-7300 ~ Fax (813) 873-7070

Balance Sheet

As of December 31, 2023

			S	ERIES 2013	SE	ERIES 2015	(GENERAL	(GENERAL	
	C	GENERAL	DE	BT SERVICE	DEI	BT SERVICE	FIX	(ED ASSETS	L	ONG-TERM	
ACCOUNT DESCRIPTION		FUND		FUND		FUND		FUND	D	EBT FUND	TOTAL
ASSETS											
Cash - Operating Account	\$	284,170	\$	-	\$	-	\$	-	\$	-	\$ 284,170
Cash in Transit		-		134,670		22,221		-		-	156,891
Accounts Receivable - Other		1,667		-		-		-		-	1,667
Due From Other Funds		-		1,184		195		-		-	1,379
Investments:											
Interest Account		-		198		-		-		-	198
Prepayment Account		-		11,732		15		-		-	11,747
Reserve Fund		-		150,650		11,225		-		-	161,875
Revenue Fund		-		8,193		5,281		-		-	13,474
Sinking fund		-		19		-		-		-	19
Deposits		2,857		-		-		-		-	2,857
Fixed Assets											
Construction Work In Process		-		-		-		1,603,412		-	1,603,412
Amount Avail In Debt Services		-		-		-		-		278,309	278,309
Amount To Be Provided		-		-		-		-		1,481,691	1,481,691
TOTAL ASSETS	\$	288,694	\$	306,646	\$	38,937	\$	1,603,412	\$	1,760,000	\$ 3,997,689
LIABILITIES											
Accounts Payable	\$	7,259	\$	-	\$	-	\$	-	\$	-	\$ 7,259
Accrued Expenses		2,817		-		-		-		-	2,817
Due to Other		-		188		-		-		-	188
Bonds Payable		-		-		-		-		1,760,000	1,760,000
Due To Other Funds		1,379		-		-		-		-	1,379
TOTAL LIABILITIES		11,455		188		-		-		1,760,000	1,771,643

Balance Sheet

As of December 31, 2023

	GENERAL	SERIES 2013 DEBT SERVICE	SERIES 2015 DEBT SERVICE	GENERAL FIXED ASSETS	GENERAL LONG-TERM	
ACCOUNT DESCRIPTION	FUND	FUND	FUND	FUND	DEBT FUND	TOTAL
FUND BALANCES						
Restricted for:						
Debt Service	-	306,458	38,937	-	-	345,395
Unassigned:	277,239	-	-	1,603,412	-	1,880,651
TOTAL FUND BALANCES	277,239	306,458	38,937	1,603,412	-	2,226,046
TOTAL LIABILITIES & FUND BALANCES	\$ 288,694	\$ 306,646	\$ 38,937	\$ 1,603,412	\$ 1,760,000	\$ 3,997,689

Statement of Revenues, Expenditures and Changes in Fund Balances

For the Period Ending December 31, 2023 General Fund (001)

ACCOUNT DESCRIPTION	A	ANNUAL ADOPTED BUDGET		TO DATE	VARIANCE (\$) FAV(UNFAV)		YTD ACTUAL AS A % OF ADOPTED BUD	
REVENUES								
Special Assmnts- Tax Collector	\$	242,480	\$	241,016	\$	(1,464)	99.40%	
TOTAL REVENUES		242,480		241,016		(1,464)	99.40%	
EXPENDITURES								
Administration								
Supervisor Fees		6,000		1,800		4,200	30.00%	
ProfServ-Arbitrage Rebate		650		-		650	0.00%	
ProfServ-Trustee Fees		3,500		3,500		-	100.00%	
Disclosure Report		5,000		6,250		(1,250)	125.00%	
District Counsel		4,000		1,131		2,869	28.28%	
District Engineer		1,750		-		1,750	0.00%	
District Manager		27,000		6,750		20,250	25.00%	
Auditing Services		5,200		-		5,200	0.00%	
Website Compliance		1,200		1,500		(300)	125.00%	
Postage, Phone, Faxes, Copies		250		34		216	13.60%	
Public Officials Insurance		2,905		2,694		211	92.74%	
Legal Advertising		1,200		-		1,200	0.00%	
Misc-Taxes		900		-		900	0.00%	
Bank Fees		150		-		150	0.00%	
Website Administration		1,800		460		1,340	25.56%	
Office Supplies		100		-		100	0.00%	
Dues, Licenses, Subscriptions		500	_	784		(284)	156.80%	
Total Administration		62,105		24,903		37,202	40.10%	
Electric Utility Services								
Utility - Electric		29,400		9,477		19,923	32.23%	
Total Electric Utility Services		29,400		9,477		19,923	32.23%	
Water-Sewer Comb Services								
Utility - Water		7,500		293		7,207	3.91%	
Total Water-Sewer Comb Services		7,500		293		7,207	3.91%	

Statement of Revenues, Expenditures and Changes in Fund Balances

For the Period Ending December 31, 2023 General Fund (001) (In Whole Numbers)

ACCOUNT DESCRIPTION	ANNUAL ADOPTED BUDGET	YEAR TO DATE ACTUAL	VARIANCE (\$) FAV(UNFAV)	YTD ACTUAL AS A % OF ADOPTED BUD
Other Physical Environment				
Waterway Management	3,000	3,661	(661)	122.03%
Clubhouse - Facility Janitorial Service	12,000	-	12,000	0.00%
Contracts-Plant Replacement	2,000	-	2,000	0.00%
Contracts-Pools	10,200	1,866	8,334	18.29%
Contracts-Other Landscape	3,500	-,000	3,500	0.00%
Contracts-Security System	1,500	<u>-</u>	1,500	0.00%
Insurance -Property & Casualty	8,500	7,771	729	91.42%
R&M-Clubhouse	5,000	2,555	2,445	51.10%
R&M-Pools	2,000	, -	2,000	0.00%
Landscape Maintenance	24,000	5,547	18,453	23.11%
Clubhouse Facility - Other	2,500	, _	2,500	0.00%
Security System Monitoring & Maint.	42,862	-	42,862	0.00%
Irrigation Maintenance	2,000	185	1,815	9.25%
Holiday Lighting & Decorations	2,500	-	2,500	0.00%
Capital Outlay	8,000	-	8,000	0.00%
Total Other Physical Environment	129,562	21,585	107,977	16.66%
Reserves				
Capital Reserve	13,913	-	13,913	0.00%
Total Reserves	13,913		13,913	0.00%
TOTAL EXPENDITURES & RESERVES	242,480	56,258	186,222	23.20%
Excess (deficiency) of revenues				
Over (under) expenditures		184,758	184,758	0.00%
FUND BALANCE, BEGINNING (OCT 1, 2023)		92,481		
FUND BALANCE, ENDING		\$ 277,239		

Statement of Revenues, Expenditures and Changes in Fund Balances

For the Period Ending December 31, 2023 Series 2013 Debt Service Fund (202) (In Whole Numbers)

ACCOUNT DESCRIPTION	ANNUAL ADOPTED BUDGET	YE	AR TO DATE ACTUAL	VARIANCE (\$) FAV(UNFAV)	YTD ACTUAL AS A % OF ADOPTED BUD	
REVENUES						
Interest - Investments	\$ -	\$	2,693	\$ 2,693	0.00%	
Special Assmnts- Tax Collector	132,900		139,476	6,576	104.95%	
TOTAL REVENUES	132,900			9,269	106.97%	
EXPENDITURES Debt Service						
Principal Debt Retirement	35,000		35,000	-	100.00%	
Interest Expense	97,900		49,100	48,800	50.15%	
Total Debt Service	132,900		84,100	48,800	63.28%	
TOTAL EXPENDITURES	132,900		84,100	48,800	63.28%	
Excess (deficiency) of revenues Over (under) expenditures			58,069	58,069	0.00%	
FUND BALANCE, BEGINNING (OCT 1, 2023)			248,389			
FUND BALANCE, ENDING		\$	306,458			

Statement of Revenues, Expenditures and Changes in Fund Balances

For the Period Ending December 31, 2023 Series 2015 Debt Service Fund (203) (In Whole Numbers)

ACCOUNT DESCRIPTION	ANNUAL ADOPTED BUDGET	YEAR TO DATE ACTUAL		VARIANCE (\$) FAV(UNFAV)	YTD ACTUAL AS A % OF ADOPTED BUD	
REVENUES						
Interest - Investments	\$ -	\$	307	\$ 307	0.00%	
Special Assmnts- Tax Collector	22,080		23,008	928	104.20%	
TOTAL REVENUES	22,080		23,315	1,235	105.59%	
EXPENDITURES Debt Service						
Principal Debt Retirement	6,000		6,000	-	100.00%	
Interest Expense	16,080		8,205	7,875	51.03%	
Total Debt Service	22,080		14,205	7,875	64.33%	
TOTAL EXPENDITURES	22,080		14,205	7,875	64.33%	
Excess (deficiency) of revenues Over (under) expenditures			9,110	9,110	0.00%	
FUND BALANCE, BEGINNING (OCT 1, 2023)			29,827			
FUND BALANCE, ENDING		\$	38,937			

Statement of Revenues, Expenditures and Changes in Fund Balances

For the Period Ending December 31, 2023 General Fixed Assets Fund (900)

ACCOUNT DESCRIPTION	ANNUAL ADOPTED BUDGET	YEAR TO DATE ACTUAL	VARIANCE (\$) FAV(UNFAV)	YTD ACTUAL AS A % OF ADOPTED BUD
REVENUES				
TOTAL REVENUES	-	-	-	0.00%
EXPENDITURES				
TOTAL EXPENDITURES	-		-	0.00%
Excess (deficiency) of revenues Over (under) expenditures		<u>-</u>		0.00%
FUND BALANCE, BEGINNING (OCT 1, 2023)		1,603,412		
FUND BALANCE, ENDING		\$ 1,603,412		

MIRABELLA CDD

Bank Reconciliation

Bank Account No.	2062	TRUIST- GF OPERATING	
Statement No.	12-23		
Statement Date	12/31/2023		
G/L Balance (LCY)	284.169.61	Statement Balance	441.276.41
()	- ,		, -
G/L Balance	284,169.61	Outstanding Deposits	0.00
Positive Adjustments	0.00		
		Subtotal	441,276.41
Subtotal	284,169.61	Outstanding Checks	157,106.80
Negative Adjustments	0.00	Differences	0.00
Ending G/L Balance	284,169.61	Ending Balance	284,169.61

Difference

0.00

Posting Date	Document Type	Document No.	Description		Amount	Cleared Amount	Difference
Checks							
11/27/2023	Payment	2928	MIRABELLA CDD		4,125.77	4,125.77	0.00
11/27/2023	Payment	2929	MIRABELLA CDD		680.58	680.58	0.00
11/30/2023	Payment	2930	INFRAMARK LLC		2,816.67	2,816.67	0.00
11/30/2023	Payment	2931	JNJ CLEANING SERVICES LLC		640.00	640.00	0.00
11/30/2023	Payment	2933	SOUTH SHORE LANDSCAPE & LAWN		185.26	185.26	0.00
12/6/2023	Payment	DD136	Payment of Invoice 000649		1,482.56	1,482.56	0.00
12/6/2023	Payment	DD137	Payment of Invoice 000650		827.59	827.59	0.00
12/6/2023	Payment	DD138	Payment of Invoice 000651		137.51	137.51	0.00
12/6/2023	Payment	DD139	Payment of Invoice 000652		696.14	696.14	0.00
12/14/2023	Payment	2934	GAIL REESE		200.00	200.00	0.00
12/14/2023	Payment	2935	INFRAMARK LLC		17.79	17.79	0.00
12/14/2023	Payment	2936	MERCEDES JERESSA HARRISON		200.00	200.00	0.00
12/14/2023	Payment	2937	MICHAEL PANNULLO		200.00	200.00	0.00
12/14/2023	Payment	2938	MINDY ROBYN JACOBSON		200.00	200.00	0.00
12/14/2023	Payment	2939	MIRABELLA CDD		974.66	974.66	0.00
12/14/2023	Payment	2940	SOLITUDE LAKE MANAGEMENT, LLC		220.39	220.39	0.00
12/14/2023	Payment	2941	SOUTH SHORE LANDSCAPE & LAWN		2,220.77	2,220.77	0.00
12/14/2023	Payment	2942	TRIVIA M. KIMBROUGH		200.00	200.00	0.00
12/26/2023	Payment	DD140	Payment of Invoice 000687		104.67	104.67	0.00
12/26/2023	Payment	DD141	Payment of Invoice 000688		119.98	119.98	0.00
12/21/2023		JE000356	CK#2944### voided in error		5,908.49	5,908.49	0.00
Total Check	(S				22,158.83	22,158.83	0.00
Deposits							
12/5/2023		JE000320	TAX COLLECTOR PYMNT - DEC 2023	G/L Ac	17,093.10	17,093.10	0.00
12/7/2023		JE000321	TAX COLLECTOR PYMNT - DEC 2023	G/L Ac	360,402.57	360,402.57	0.00
12/13/2023		JE000322	CK#52007#### - Overpay refund	G/L Ac	25.39	25.39	0.00

G/L Ac

14,068.79

391,589.85

14,068.79

391,589.85

0.00

0.00

Tax Revenue/ Debt Service 12/15

Total Deposits

JE000339

12/15/2023

Agenda Page 128

MIRABELLA CDD

Bank Reconciliation

Posting Date	Document Type	Document No.	Description	Amount	Cleared Amount	Difference
Outstandir	ng Checks					
11/30/2023	Payment	2932	LERNER REPORTING SERVICES	5,000.00	0.00	5,000.00
12/14/2023	Payment	2943	ZEBRA CLEANING TEAM	1,015.50	0.00	1,015.50
12/21/2023	Payment	2945	HOWIES PLUMBING INC.	297.00	0.00	297.00
12/21/2023	Payment	2946	MIRABELLA CDD	20,550.31	0.00	20,550.31
12/21/2023	Payment	2947	MIRABELLA CDD	124,578.69	0.00	124,578.69
12/21/2023	Payment	2948	MIRABELLA CDD	802.21	0.00	802.21
12/21/2023	Payment	2949	MIRABELLA CDD	4,863.09	0.00	4,863.09
Tota	I Outstanding) Checks		157,106.80		157,106.80